



Approval body for construction products and types of construction

**Bautechnisches Prüfamt** 

An institution established by the Federal and Laender Governments



# **European Technical Assessment**

# ETA-14/0122 of 25 June 2014

#### **General Part**

Technical Assessment Body issuing the European Technical Assessment:

Trade name of the construction product

Product family to which the construction product belongs

Manufacturer

Manufacturing plant

This European Technical Assessment contains

This European Technical Assessment is issued in accordance with Regulation (EU) No 305/2011, on the basis of

Deutsches Institut für Bautechnik

String stair system Krieger

Prefabricated stair with steps and strings made of solid wood or wood based product for use as an indoor stair in buildings

Treppenbau
"System Krieger" GmbH
Gewerbegebiet Wolf
56841 Traben-Trarbach
DEUTSCHLAND

Krieger Treppen GmbH Werk 1-99

14 pages including 9 annexes which form an integral part of this assessment

Guideline for European technical approval of "Prefabricated stair kits", ETAG 008 Part 1: "Prefabricated stair kits in general (excluding severe climatic conditions)", used as European Assessment Document (EAD) according to Article 66 Paragraph 3 of Regulation (EU) No 305/2011.



Page 2 of 14 | 25 June 2014

The European Technical Assessment is issued by the Technical Assessment Body in its official language. Translations of this European Technical Assessment in other languages shall fully correspond to the original issued document and shall be identified as such.

Communication of this European Technical Assessment, including transmission by electronic means, shall be in full. However, partial reproduction may only be made with the written consent of the issuing Technical Assessment Body. Any partial reproduction has to be identified as such.

This European Technical Assessment may be withdrawn by the issuing Technical Assessment Body, in particular pursuant to information by the Commission according to Article 25 Paragraph 3 of Regulation (EU) No 305/2011.



Page 3 of 14 | 25 June 2014

#### **Specific Part**

#### 1 Technical description of the product

The String stair system Krieger is a prefabricated stair system, which consists of steps, strings and system fasteners. The steps are connected with the strings by system fasteners on both sides. The steps and strings are made of solid wood, the system fasteners are made of steel. The product description is given in Annex A.

# 2 Specification of the intended use in accordance with the applicable European Assessment Document

The performances given in Section 3 are only valid if the stair is used in compliance with the specifications and conditions given in Annex B.

The verification and assessment methods on which this European Technical Assessment is based lead to the assumption of a working life of the stair of at least 50 years. The indications given on the working life cannot be interpreted as a guarantee given by the producer, but are to be regarded only as a means for choosing the right products in relation to the expected economically reasonable working life of the works.

#### 3 Performance of the product and references to the methods used for its assessment

#### 3.1 Mechanical resistance and stability (BWR 1)

Essential characteristic	Performance			
Load-bearing capacity	See Annex C2			
Load/displacement behaviour	See Annex C2			
Vibration behaviour	First natural frequency: $f_1 \ge 5$ Hz (inclusive a single mass of 100 kg) Deflection under a single load F = 1 kN: $w \le 5$ mm			
Prevention of progressive collapse	Failure of individual components of the stair does not lead to a progressive collapse of the complete stair			
Residual load-bearing capacity	Local material failure does not lead to an abrupt total loss of load-bearing capacity of the stair			
Long-term behaviour	Load-bearing capacity is ensured under an appropriate use and maintenance over the indicated working life			
Resistance to earthquakes	No performance determined (NPD)			
Resistance of fixings	See technical documentation of this European Technical Assessment			



#### Page 4 of 14 | 25 June 2014

#### 3.2 Safety in case of fire (BWR 2)

Essential characteristic	Performance
Reaction to fire	See Annex A5
Fire resistance	No performance determined (NPD)

#### 3.3 Hygiene, health and the environment (BWR 3)

The wood based products used fulfil the Class E1 according to EN 13986.

Regarding dangerous substances there may be requirements (e.g. transposed European legislation and national laws, regulations and administrative provisions) applicable to the products falling within the scope of this European Technical Assessment. In order to meet the provisions of Regulation (EU) No 305/2011, these requirements need also to be complied with, when and where they apply.

#### 3.4 Safety in use (BWR 4)

Essential characteristic	Performance
Geometry	See Annex C1
Slipperiness	No performance determined (NPD)
Equipment of the stair for a safe use	No performance determined (NPD)
Safe breakage of stair components	No brittle failure of individual stair components
Impact resistance	No performance determined (NPD)

#### 3.5 Protection against noise (BWR 5)

Not applicable.

#### 3.6 Energy economy and heat retention (BWR 6)

Not applicable.

#### 3.7 Sustainable use of natural resources (BWR 7)

The sustainable use of natural resources was not investigated.

#### 3.8 General aspects

Essential characteristic	Performance
Resistance to deterioration caused by physical, chemical and biological agents	Adequate resistance for the intended use under an appropriate use and maintenance
Finishes and surface layers	Stair components made of solid wood can be coated with varnish on all sides or they are oiled





Page 5 of 14 | 25 June 2014

4 Assessment and verification of constancy of performance (AVCP) system applied, with reference to its legal base

According to Decision 99/89/EG of the Commission of 3 February 1999 (Official Journal of the European Communities L 029 of 25.01.1999 p. 34-37) ) the system of assessment and verification of constancy of performance (see Annex V and Article 65 Paragraph 2 to Regulation (EU) No 305/2011) given in the following table applies.

Product	Intended use	Level or class	System
Prefabricated stair kits	For dwellings and other buildings	-	2+

Additional according to Decision 2001/596/EG of the Commission of 8 January 2001 (Official Journal of the European Communities L 209 of 02.08.2001 p. 33-42) the system of assessment and verification of constancy of performance (see Annex V and Article 65 Paragraph 2 to Regulation (EU) No 305/2011) given in the following table applies.

Product	Intended use	Level or class	System
Prefabricated stair kits			4

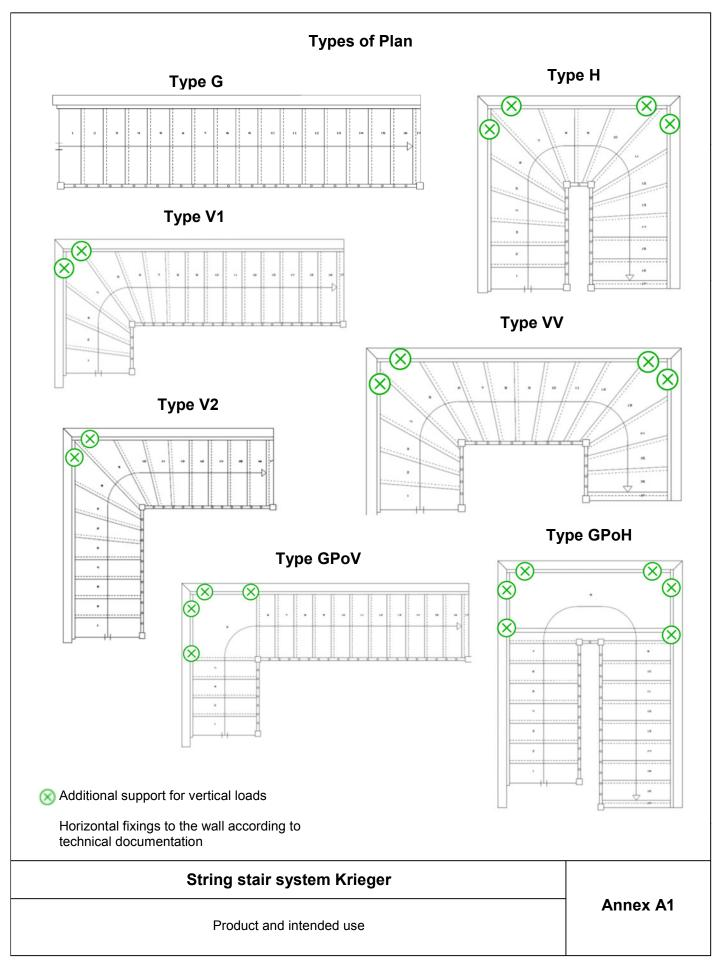
5 Technical details necessary for the implementation of the AVCP system, as provided for in the applicable European Assessment Document

Technical details necessary for the implementation of the AVCP system are laid down in the control plan deposited at Deutsches Institut für Bautechnik.

Issued in Berlin on 26 June 2014 by Deutsches Institut für Bautechnik

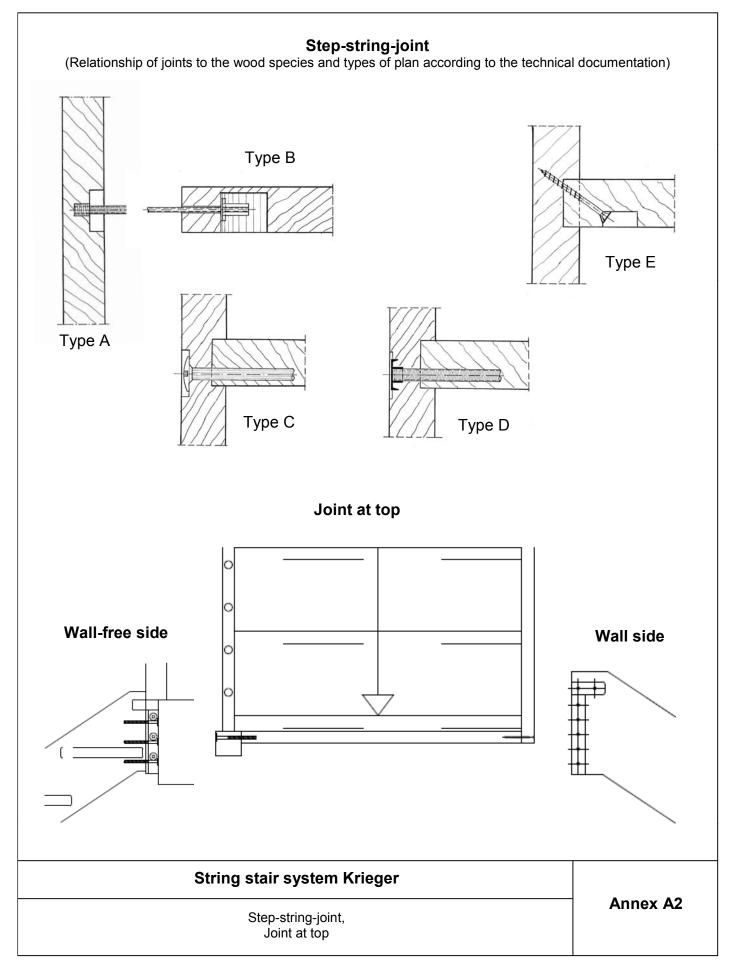
Gerhard Breitschaft beglaubigt:
President Wittstock





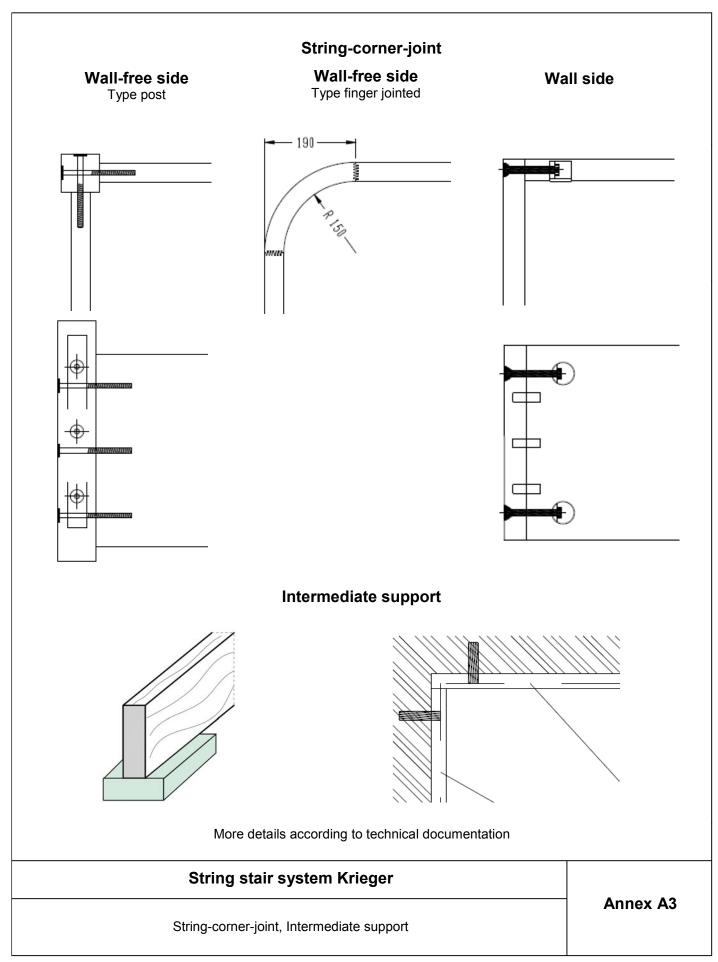
8.05.06-4/14



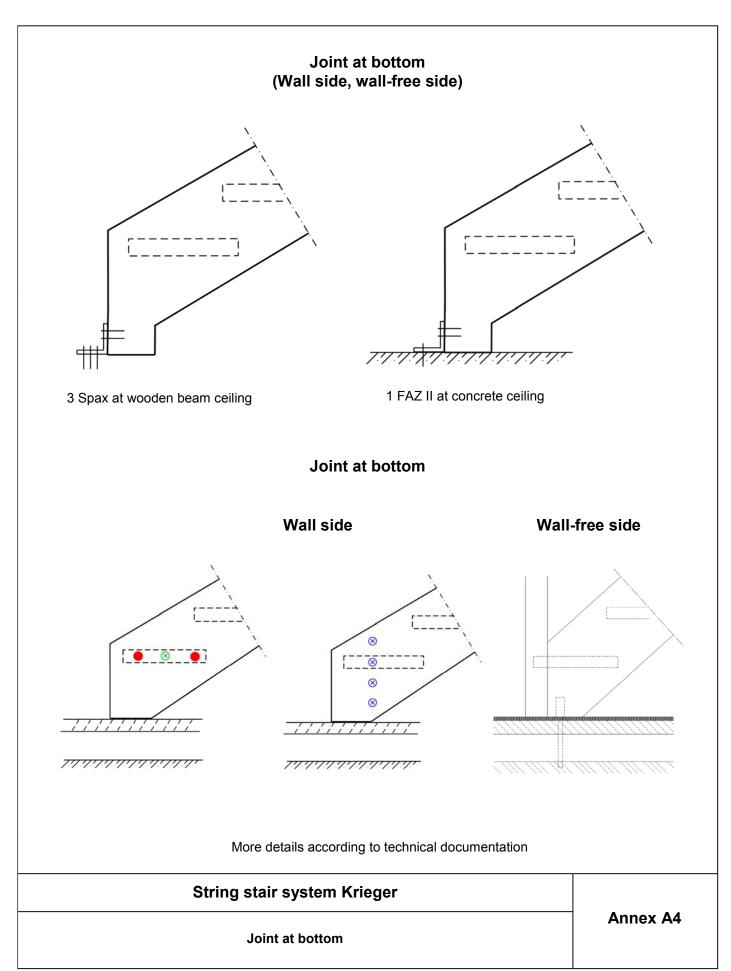


English translation prepared by DIBt









English translation prepared by DIBt



Table 1: Minimum dimensions of components of stair and reaction to fire

Component of stair	Mate	erial <sup>1)</sup>	Dimensio	n	Value	Reaction to fire <sup>3)</sup>
Step	Solid wood/wood based product 2)		Thickness	[mm]	40	D-s2, d0 (2003/593/EC)
String	Solid wood/ Group 2	Group 1 Type V2 Group 2	W. Hills and D. State of	[mm]	40 x 300	D-s2, d0 (2003/593/EC)
String	wood based product <sup>2)</sup>	Group 1 all other Types	Width x Height		40 x 280	
Angle	Steel			- 4)		A1 (96/603/EC)
System fastener	Steel			- 4)		A1 (96/603/EC)

<sup>1)</sup> Characteristic values of material according to technical documentation

String stair system Krieger	
Minimum dimensions of stair components and reaction to fire	Annex A5

<sup>&</sup>lt;sup>2)</sup> Only wood of following species:

Group 1: birch, beech, oak, acacia, maple, ash, pine, merbau, doussie, larch, nut tree, elm, cheery tree Group 2: spruce, multiplex

<sup>3)</sup> According to the decisions of European Commission

<sup>4)</sup> According to technical documentation



### Specification of intended use (Part 1)

#### Intended use:

- European Technical Assessment applies for a construction system.
- For the specific case of use the corresponding type of stair is manufactured within the context of the values defined in this European Technical Assessment.
- Values of this ETA apply to all types of stairs, the real dimensions follow in accordance with the relevant case of use.

#### Stair subject to:

Static and quasi static loads

#### **Use conditions:**

- Indoor stair
- Air temperatures between +5 °C and +30 °C
- Relative air humidity between 30% and 70%
- To the individual requirements handrail and barrier can be attached to the stair optionally. Conditions for possible handrail/barrier:

Dead load ≤ 0.15 kN/m

Height ≤ 1.00 m

Distance of baluster ≤ 0.27 m

#### Design:

- Design of the stair according to the annexes and the technical documentation of this European Technical Assessment.
- Fastening of the stair to the construction works according to the annexes and the technical documentation of this Technical European Assessment.
- Verification of the transmission of loads to the construction works by the civil engineer responsible for the construction works.
- Load bearing capacity at ultimate limit state:

$$\begin{array}{lll} q_k \cdot \gamma_Q & \leq & q_{Rk} / \gamma_M \\ Q_k \cdot \gamma_Q & \leq & Q_{Rk} / \gamma_M \\ h_k \cdot \gamma_Q \cdot \psi_0 & \leq & h_{Rk} / \gamma_M \end{array}$$

with

q<sub>Rk</sub>, Q<sub>Rk</sub>, h<sub>Rk</sub>; characteristic values of resistance; see Table 3

 $\gamma_{\rm M}$ : recommended material partial safety factor; see Table 3

 $q_k$ ,  $Q_k$ ,  $h_k$ : characteristic values of imposed loads according to EN 1991-1-1:2010-12  $\gamma_Q = 1.5$ : recommended partial safety factor, in absence of other national regulations recommended combination factor, in absence of other national regulations

 Maximum characteristic values of imposed loads under consideration of the partial factors mentioned above; see Table 5

String stair system Krieger	
Specification of intended use (Part 1)	Annex B1





### Specification of intended use (Part 2)

#### Installation:

- Installation by personal appropriately trained and authorized by the holder of the approval by means of the technical documentation of this European Technical Assessment
- Installation only in the way as specified in the technical documentation of this European Technical Assessment
- Installation of timber components when moisture content of timber components is  $8 \pm 2 \%$
- Sufficient support of the stair when assembling
- Installation of stair components without imposed deformations
- Installation of stair components without significant defects and cracks
- Replacing of stair components, which begin tearing when assembling
- Bolted connection are protected such that they will not be loosened by vibrations

#### Indication of the manufacturer:

- Ensure that all persons involved will be appropriately informed about the specific conditions according to sections 1 and 2 (including the annexes to which reference is being made as well as the not confidential parts of the technical documentation deposited to this European Technical Assessment)
- Packaging of timber components such that the wood moisture is 8 ± 2 % during transport and storage
- Instructions for use should provide information as to use, maintenance and repair of the stair. Including the information of avoidance of moisture penetration of the timber components

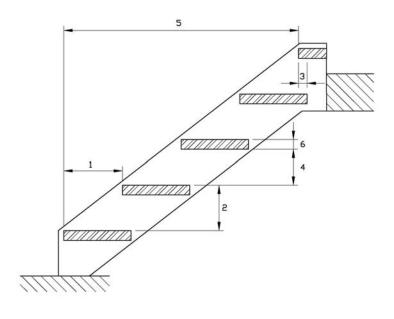
String stair system Krieger	
Specifications of intended use (Part 2)	Annex B2



### **Table 2: Geometry**

Designation						Dimension		
Designation					Minimum	Maximum		
Coina	Step	Step on walking line 1)			[mm]	210	370 <sup>2)</sup>	
Going	Тар	Tapered step			[mm]	100 <sup>2) 3)</sup>	570 <sup>2) 4)</sup>	
Rise of the stairs	1)				[°]	140 <sup>2)</sup>	210	
Pitch of the walking	ng line	e 1)			[mm]	21	45	
Overlap of the	V	Vall side			[mm]	0	- <sup>5)</sup>	
steps	٧	Vall-free si	de		[mm]	0	_ 5)	
Number of rises	Group 1				[-]	3	17 <sup>6)</sup>	
Number of fises	Group 2		[-]	3	16			
Ononings	Betv	Between stair and wall			[mm]	- <sup>5)</sup>	0	
Openings	Betv	Between consecutive steps		[mm]	_ 5)	170		
Clear width of sta	irs				[mm]	500	960	
Minimum headroom			[mm]	_ 5)				
		Group 1			[mm]	_ 5)	4320 <sup>6) 7)</sup>	
Length of the fligh	IL		Group 2		[mm]	_ 5)	4050	
Thickness of step	Thickness of steps				[mm]	40	_ 5)	

- Values are constant within one flight
- Tolerance between nominal value and actual value =  $\pm$  5 mm
- 3) Wall-free side of tapered step
- 4) Wall side of tapered step
- 5) Not relevant
- Type V2 in wood species elm, cherry tree, pine and larch max. 16 rises (L = 4050 mm)
- Landing stair max. 4995 mm
  - 1 Going
  - 2 Rise
  - 3 Overlap
  - 4 Opening between consecutive steps
  - 5 Length of the flight
  - 6 Thickness of steps



String stair system Krieger	
Geometry	Annex C1

English translation prepared by DIBt



Table 3: Load-bearing capacity - Characteristic values of resistance

Component	Type of loading	Characteristic values of resistance			γм
Flight	vertical variable uniformly distributed load	$q_{R,k}$	[kN/m²]	6.75	
	vertical variable single load	$Q_{R,k}$	[kN]	4.5	1.5 <sup>1)</sup>
	horizontal variable uniformly distributed load on barrier	$h_{R,k}$	[kN/m]	0.8	
Joint at bottom	vertical variable uniformly distributed load	$q_{R,k}$	[kN/m²]	5.0	
	vertical variable single load	$Q_{R,k}$	[kN]	3.3	1.1 <sup>2)</sup>
	horizontal variable uniformly distributed load on barrier	$h_{R,k}$	[kN/m]	0.6	

<sup>1)</sup> Recommended partial safety factor (wood decisive), in absence of other national regulations

### **Table 4: Deflections under loading**

Deflections of the flight under uniformly distributed load						
Uniformly distributed load		q <sub>k</sub>	[kN/m²]	3.0		
	Group 1	L	[mm]	4320		
Length of the median line of the flight	Group 2	L	[mm]	4050		
9.11	Landing stair	L	[mm]	4995		
Deflection related to the median line of flight		w	[-]	≤ L/200		
Deflection of the step under single point load						
Single load			[kN]	2.0		
Clear width of the stair			[mm]	960		
Deflection related to the clear width of stair			[-]	≤ L/200		

## Table 5: Imposed loads

Type of loading		Imposed loads			
Vertical variable uniformly distributed load		[kN/m²]	3.0		
Vertical variable single load		[kN]	2.0		
Horizontal variable uniformly distributed load on barrier	h <sub>k</sub>	[kN/m]	0.5		

	_	
String stair system Krieger		
Load-bearing-capacity – Characteristic values of resistance  Deflections under loading  Imposed loads	Annex C2	

<sup>2)</sup> Recommended partial safety factor (steel decisive), in absence of other national regulations