



Approval body for construction products and types of construction

### **Bautechnisches Prüfamt**

An institution established by the Federal and Laender Governments



# **European Technical Assessment**

# ETA-14/0144 of 25 September 2014

### **General Part**

Technical Assessment Body issuing the European Technical Assessment:

Trade name of the construction product

Product family to which the construction product belongs

Manufacturer

Manufacturing plant

This European Technical Assessment contains

This European Technical Assessment is issued in accordance with Regulation (EU) No 305/2011, on the basis of

Deutsches Institut für Bautechnik

Cantilever step stair system "Wunsch"

Prefabricated stair with steps made of steel for use as an indoor stair in buildings

Fa. WUNSCH-Treppen Klammstraße 22 76596 Forbach DEUTSCHLAND

Wunsch-Treppen Werk 1 - 50

11 pages including 6 annexes which form an integral part of this assessment

Guideline for European technical approval of "Prefabricated stair kits", ETAG 008 Part 1: "Prefabricated stair kits in general (excluding severe climatic conditions)", January 2002,

used as European Assessment Document (EAD) according to Article 66 Paragraph 3 of Regulation (EU) No 305/2011.



Page 2 of 11 | 25 September 2014

The European Technical Assessment is issued by the Technical Assessment Body in its official language. Translations of this European Technical Assessment in other languages shall fully correspond to the original issued document and shall be identified as such.

Communication of this European Technical Assessment, including transmission by electronic means, shall be in full. However, partial reproduction may only be made with the written consent of the issuing Technical Assessment Body. Any partial reproduction has to be identified as such.

This European Technical Assessment may be withdrawn by the issuing Technical Assessment Body, in particular pursuant to information by the Commission according to Article 25 Paragraph 3 of Regulation (EU) No 305/2011.



Page 3 of 11 | 25 September 2014

### **Specific Part**

### 1 Technical description of the product

The Cantilever step stair "Wunsch" is a prefabricated stair system, which consists of at least 70 mm thickness steps and system fasteners.

The steps consist of a welded steel section, which is fixed by wall ties on the wall side in a concrete wall.

The product description is given in Annex A.

# 2 Specification of the intended use in accordance with the applicable European Assessment Document

The performances given in Section 3 are only valid if the stair is used in compliance with the specifications and conditions given in Annex B.

The verification and assessment methods on which this European Technical Assessment is based lead to the assumption of a working life of the stair of at least 50 years. The indications given on the working life cannot be interpreted as a guarantee given by the producer, but are to be regarded only as a means for choosing the right products in relation to the expected economically reasonable working life of the works.

### 3 Performance of the product and references to the methods used for its assessment

### 3.1 Mechanical resistance and stability (BWR 1)

Essential characteristic	Performance
Load-bearing capacity	See Annex C2
Load/displacement behaviour	See Annex C2
Vibration behaviour	Walk on the stair (single steps) does not lead to vibrations of the total construction
Prevention of progressive collapse	Failure of individual components of the stair does not lead to a progressive collapse of the complete stair
Residual load-bearing capacity	Local material failure does not lead to an abrupt total loss of load-bearing capacity of the stair
Long-term behaviour	Load-bearing capacity is ensured under an appropriate use and maintenance over the indicated working life
Resistance to earthquakes	No performance determined (NPD)
Resistance of fixings	See technical documentation of this European Technical Assessment



Page 4 of 11 | 25 September 2014

### 3.2 Safety in case of fire (BWR 2)

Essential characteristic	Performance
Reaction to fire	A1 (Decision 96/603/EG of the European Commission)
Fire resistance	No performance determined (NPD)

### 3.3 Hygiene, health and the environment (BWR 3)

Regarding dangerous substances there may be requirements (e.g. transposed European legislation and national laws, regulations and administrative provisions) applicable to the products falling within the scope of this European Technical Assessment. In order to meet the provisions of Regulation (EU) No 305/2011, these requirements need also to be complied with, when and where they apply.

### 3.4 Safety in use (BWR 4)

Essential characteristic	Performance
Geometry	See Annex C1
Slipperiness	No performance determined (NPD)
Equipment of the stair for a safe use	No performance determined (NPD)
Safe breakage of stair components	No brittle failure of individual stair components
Impact resistance	No performance determined (NPD)

### 3.5 Protection against noise (BWR 5)

Not applicable.

### 3.6 Energy economy and heat retention (BWR 6)

Not applicable.

### 3.7 Sustainable use of natural resources (BWR 7)

The sustainable use of natural resources was not investigated.

### 3.8 General aspects

Essential characteristic	Performance
Resistance to deterioration caused by physical, chemical and biological agents	Adequate resistance for the intended use under an appropriate use and maintenance

# 4 Assessment and verification of constancy of performance (AVCP) system applied, with reference to its legal base

According to Decision of the Commission of 3 February 1999 (99/89/EC) (Official Journal of the European Communities L 029 of 25.01.1999 p. 34-37) ) the system of assessment and verification of constancy of performance (see Annex V and Article 65 Paragraph 2 to Regulation (EU) No 305/2011) given in the following table applies.

Product	Intended use	Level or class	System
Prefabricated stair kits	For dwellings and other buildings	-	2+





### Page 5 of 11 | 25 September 2014

Additional according to Decision of the Commission of 8 January 2001 (2001/596/EC) (Official Journal of the European Communities L 209 of 02.08.2001 p. 33-42) the system of assessment and verification of constancy of performance (see Annex V and Article 65 Paragraph 2 to Regulation (EU) No 305/2011) given in the following table applies.

Product	Intended use	Level or class	System
Prefabricated stair kits	For uses subject to regulations on reaction to fire	A1	4

5 Technical details necessary for the implementation of the AVCP system, as provided for in the applicable European Assessment Document

Technical details necessary for the implementation of the AVCP system are laid down in the control plan deposited at Deutsches Institut für Bautechnik.

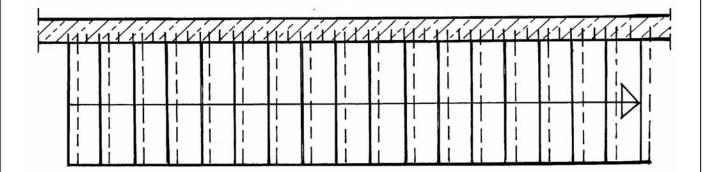
Issued in Berlin on 26 September 2014 by Deutsches Institut für Bautechnik

Uwe Benderbeglaubigt:Head of DepartmentWittstock

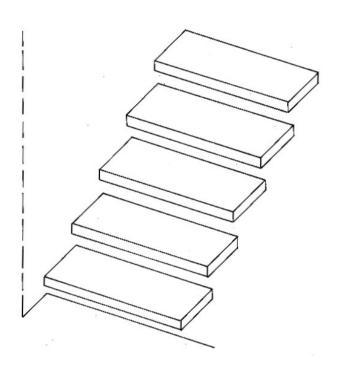


## Type of Plan

Walking line is exemplified, position may be chosen freely within the walking zone, walking zone is 20 % of the clear width of the stair in the middle of the stair



### Construction



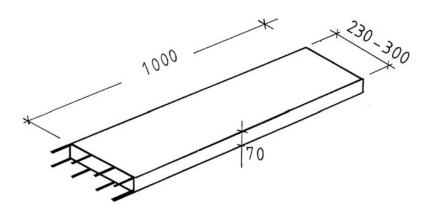
Cantilever step stair system "Wunsch"

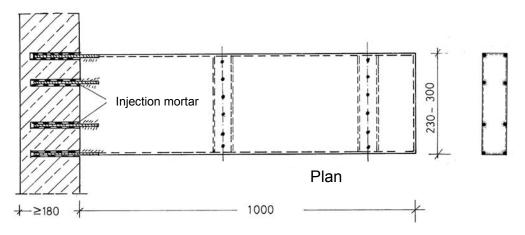
Annex A1

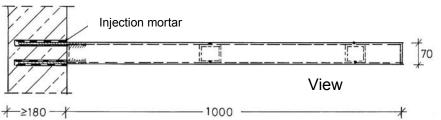
Product and intended use



### Step with joint to concrete wall (≥ C20/25, d ≥ 180 mm)







Dimensions in mm, more details (geometry, joints etc.) according to technical documentation

Table 1: Minimum dimensions and materials of relevant stair components

Component of stair	Minimum dimensions			Material
Step (box section)	Thickness / Width	[mm]	70 / 230	Steel S235
Fasteners	Diameter	[mm]	10	Steel <sup>1)</sup>

<sup>1)</sup> Characteristic values of material according to technical documentation

Wood covering and covering of natural stone with maximum dead load of 0.56 kN/m² is possible

Cantilever step stair system "Wunsch"	
Step with joint to concrete wall  Minimum dimensions and material of relevant stair components	Annex A2



### Specification of intended use (Part 1)

#### Intended use:

- European Technical Assessment applies for a construction system.
- For the specific case of use the corresponding type of stair is manufactured within the context of the values defined in the European Technical Assessment.
- Values of this ETA apply to all types of stairs; the real dimensions follow in accordance with the relevant case of use.

### Stair subject to:

Static or quasi-static loads

### **Use conditions:**

- Indoor stair
- Air temperatures between +5 °C and +30 °C
- Relative air humidity between 30 % and 70 %
- To the individual requirements handrail and barrier may be attached to the stair optionally. Conditions for possible barrier/handrail:

Dead load ≤ 0.50 kN/m

Height ≤ 1.00 m

Distance of baluster ≤ 1.00 m

### Design:

- Design of the stair according to the annexes and the technical documentation to this European Technical Assessment
- Fastening of the stair to the construction works according to the annexes and the technical documentation to this European Technical Assessment
- Verification of the transmission of loads to the construction works by the civil engineer responsible for the construction works
- Load-bearing capacity at ultimate limit state:

 $\begin{array}{lll} q_k \cdot \gamma_Q & \leq & q_{Rk} / \gamma_M \\ Q_k \cdot \gamma_Q & \leq & Q_{Rk} / \gamma_M \\ h_k \cdot \gamma_Q \cdot \psi_0 & \leq & h_{Rk} / \gamma_M \end{array}$ 

with

q<sub>Rk</sub>, Q<sub>Rk</sub>, h<sub>Rk</sub>: characteristic values of resistance; see Table 3

 $\gamma_{\rm M}$ : recommended material partial safety factor; see Table 3

 $q_k, Q_k, h_k$ : characteristic values of imposed loads according to EN 1991-1-1:2010-12  $\gamma_Q = 1.5$ : recommended partial safety factor, in absence of other national regulations  $\psi_0 = 0.7$ : recommended combination factor, in absence of other national regulations

 Maximum characteristic values of imposed loads under consideration oft the partial factors mentioned above; see Table 5

Cantilever step stair system "Wunsch"	
Specification of intended use (Part 1)	Annex B1





### Specification of intended use (Part 2)

### Installion:

- Installation by personnel appropriately trained and authorized by the holder of the approval by means of the technical documentation of this European Technical Assessment
- Installation only in the way as specified in the technical documentation of this European Technical Assessment
- Sufficient support of the stair when assembling
- Installation of stair components without imposed deformations

### Indications to the manufacturer:

- Ensure that all persons involved will be appropriately informed about the specific conditions according to sections 1 and 2 (including the annexes to which reference is being made as well as the not confidential parts of the technical documentation deposited to this European Technical Assessment)
- Instructions for use should provide information as to use, maintenance and repair of the stair

Cantilever step stair system "Wunsch"

Annex B2

Specification of intended use (Part 2)



**Table 2: Geometry** 

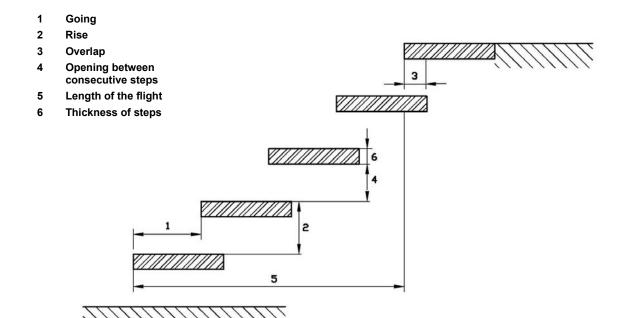
Designation		Dimension		
			minimum	maximum
Going 1)		[mm]	230	300 <sup>2)</sup>
Rise of the stairs 1)		[mm]	140 <sup>2)</sup>	210
Pitch of the walking line 1)		[°]	21	45
Overlap of the steps		[mm]	30	- <sup>3)</sup>
Number of rises		[-]	3	18
Openings	Between stairs and wall	[mm]	0	0
	Between consecutive steps	[mm]	- <sup>3)</sup>	140
Clear width of stairs		[mm]	500	1000
Length of the flight	[mm] - <sup>3)</sup>		)	
Thickness of steps		[mm]	70	_ 3)

<sup>1)</sup> Values are constant within one flight

Tolerance between nominal value and actual value =  $\pm$  5 mm

3) Not relevant

Electronic copy of the ETA by DIBt: ETA-14/0144



Cantilever step stair system "Wunsch"	
Geometry of stair	Annex C1



### Table 3: Load-bearing capacity - Characteristic values of resistance

Type of loading	Characteristic values of resistance		γ <sub>M</sub> <sup>1)</sup>	
Vertical variable uniformly distributed load	$q_{R,k}$	[kN/m²]	6.75	
Vertical variable single load	$Q_{R,k}$	[kN]	4.50	1.5
Horizontal variable uniformly distributed load on barrier	h <sub>R,k</sub>	[kN/m]	0.8	

Recommended partial safety factor, in absence of other national regulations

### **Table 4: Deflections under loading**

Deflection of the step under single point load			
Single load	Q <sub>k</sub>	[kN]	2.0
Clear width of the stair	L	[mm]	1000
Deflection related to the clear width of the stair	w	[-]	≤ L/150

### Table 5: Imposed loads

Type of loading	Imposed loads		
Vertical variable uniformly distributed load	q <sub>k</sub>	[kN/m²]	3.0
Vertical variable single load	Q <sub>k</sub>	[kN]	2.0
Horizontal variable uniformly distributed load on barrier	h <sub>k</sub>	[kN/m]	0.5

Cantilever step stair system "Wunsch"

Load-bearing capacity - Characteristic values of resistance,
Deflections under loading,
Imposed loads

Annex C2