



Approval body for construction products and types of construction

**Bautechnisches Prüfamt** 

An institution established by the Federal and Laender Governments



# **European Technical Assessment**

# ETA-15/0549 of 22 September 2015

English translation prepared by DIBt - Original version in German language

#### **General Part**

Technical Assessment Body issuing the European Technical Assessment:

Trade name of the construction product

Product family to which the construction product belongs

Manufacturer

Manufacturing plant

This European Technical Assessment contains

This European Technical Assessment is issued in accordance with Regulation (EU) No 305/2011, on the basis of

Deutsches Institut für Bautechnik

Würth High performance anchor W-HA/S

Torque controlled expansion anchor for use in non-cracked concrete

Adolf Würth GmbH & Co. KG Reinhold-Würth-Straße 12-17 74653 Künzelsau DEUTSCHLAND

Werk 18

12 pages including 3 annexes which form an integral part of this assessment

Guideline for European technical approval of "Metal anchors for use in concrete", ETAG 001 Part 2: "Torque controlled expansion anchors", April 2013, used as European Assessment Document (EAD) according to Article 66 Paragraph 3 of Regulation (EU) No 305/2011.



# European Technical Assessment ETA-15/0549

Page 2 of 12 | 22 September 2015

English translation prepared by DIBt

The European Technical Assessment is issued by the Technical Assessment Body in its official language. Translations of this European Technical Assessment in other languages shall fully correspond to the original issued document and shall be identified as such.

Communication of this European Technical Assessment, including transmission by electronic means, shall be in full. However, partial reproduction may only be made with the written consent of the issuing Technical Assessment Body. Any partial reproduction shall be identified as such.

This European Technical Assessment may be withdrawn by the issuing Technical Assessment Body, in particular pursuant to information by the Commission in accordance with Article 25(3) of Regulation (EU) No 305/2011.

Z61066.15 8.06.01-249/15



European Technical Assessment ETA-15/0549 English translation prepared by DIBt

Page 3 of 12 | 22 September 2015

### Specific Part

### 1 Technical description of the product

The Würth High performance anchor W-HA/S is an anchor made of galvanised steel which is placed into a drilled hole and anchored by torque-controlled expansion.

The product description is given in Annex A.

### 2 Specification of the intended use in accordance with the applicable European Assessment Document

The performances given in Section 3 are only valid if the anchor is used in compliance with the specifications and conditions given in Annex B.

The verifications and assessment methods on which this European Technical Assessment is based lead to the assumption of a working life of the anchor of at least 50 years. The indications given on the working life cannot be interpreted as a guarantee given by the producer, but are to be regarded only as a means for choosing the right products in relation to the expected economically reasonable working life of the works.

### 3 Performance of the product and references to the methods used for its assessment

### 3.1 Mechanical resistance and stability (BWR 1)

Essential characteristic	Performance
Characteristic resistance for static and quasi static action and displacement under tension load	See Annex C1
Characteristic resistance for static and quasi static action and displacement under shear load	See Annex C2

### 3.2 Safety in case of fire (BWR 2)

Essential characteristic	Performance
Reaction to fire	Anchorages satisfy requirements for Class A1
Resistance to fire	No performance assessed

### 3.3 Safety in use (BWR 4)

The essential characteristics regarding Safety in use are included under the Basic Works Requirement Mechanical resistance and stability.

# 4 Assessment and verification of constancy of performance (AVCP) system applied, with reference to its legal base

In accordance with guideline for European technical approval ETAG 001, April 2013, used as European Assessment Document (EAD) according to Article 66 Paragraph 3 of Regulation (EU) No 305/2011, the applicable European legal act is: [96/582/EC].

The system to be applied is: 1

Z61066.15 8.06.01-249/15





# **European Technical Assessment ETA-15/0549**

Page 4 of 12 | 22 September 2015

English translation prepared by DIBt

5 Technical details necessary for the implementation of the AVCP system, as provided for in the applicable EAD

Technical details necessary for the implementation of the AVCP system are laid down in the control plan deposited with Deutsches Institut für Bautechnik.

Issued in Berlin on 22 September 2015 by Deutsches Institut für Bautechnik

Andreas Kummerow p.p. Head of Department

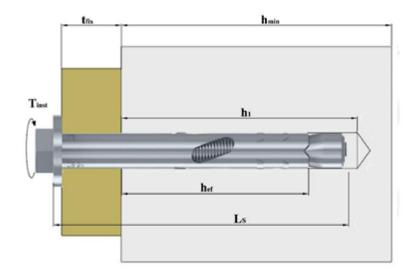
beglaubigt: Baderschneider

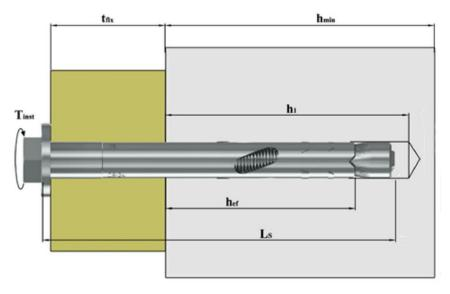
Z61066.15 8.06.01-249/15



## Installed condition

### Through-setting Installation of the Würth High performance anchor W-HA/S:

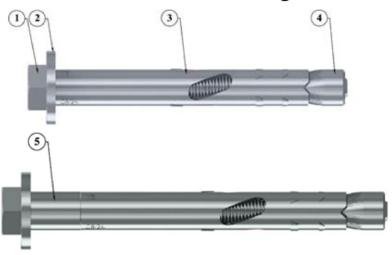




Würth High performance anchor W-HA/S	
Product description	Annex A1
Installed condition	

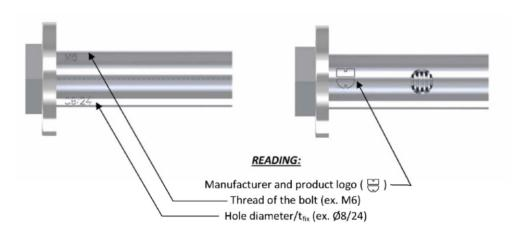


# **Denomination and Marking**



### **COMPONENTS:**

- 1 Hexagonal head bolt
- 2 Washer
- 3 Expander
- 4 Conical nut
- 5 Extension (for some dimensions only)



Würth High performance anchor W-HA/S	
Product description	Annex A2
Marking and denomination	



# Table A1: Materials and components

COMPONENT	DENOMINATION	FOR DIMENSIONS	MATERIAL
1	Hexagonal head bolt	All	Steel, property class 8.8 EN ISO 898-1 Electrolytic zinc plated min. 5µm
2	Washer	All	Steel, DD11 UNI EN 10111 (JIS G 3131 SPHC) Electrolytic zinc plated min. 5µm
3	Expander	All	Steel, DC01 EN 10139 — EN 10130 (SAE 1010) Electrolytic zinc plated min. 5µm
4	Conical nut	All	Steel, DC01-DC04 EN 10139 (SAE 1006 - SAE 1010) Electrolytic zinc plated min. 5µm
5	Extension	8/54-100 10/45-100 10/65-120 12/45-100 12/65-120 16/50-130	Steel, DC01 EN 10139 – EN 10130 (SAE 1010) Electrolytic zinc plated min. 5μm

Würth High performance anchor W-HA/S	
Product description	Annex A3
Materials	

English translation prepared by DIBt



# Specifications of intended use

#### Anchorages subject to:

Static and quasi-static loads.

#### Base materials:

- Reinforced or unreinforced normal weight concrete according to EN 206:2013.
- Strength classes C20/25 to C50/60 according to EN 206:2013.
- · Non-cracked concrete.

### Use conditions (Environmental conditions):

 Anchorages subject to dry internal conditions (zinc coated steel or stainless steel).

#### Design:

- Anchorages are designed under the responsibility of an engineer experienced in anchorages and concrete work.
- Verifiable calculation notes and drawings are prepared taking account of the loads to be anchored. The
  position of the anchor is indicated on the design drawings (e. g. position of the anchor relative to
  reinforcement or to supports, etc.).
- Anchorages are designed in accordance with CEN/TS 1992-4, Method A.

### Installation:

electronic copy of the eta by dibt: eta-15/0549

- Hole drilling by hammer drilling only.
- Anchor installation carried out by appropriately qualified personnel and under the supervision of the person responsible for technical matters of the site.
- In case of aborted hole: new drilling at a minimum distance away of twice the depth of the aborted hole or smaller distance if the aborted drill hole is filled with high strength mortar and if under shear or oblique tension load it is not in the direction of load application.
- Anchor installation such that the effective anchorage depth is complied with. This compliance is ensured,
  if the leading edge of expander does not more exceed the concrete surface.

Würth High performance anchor W-HA/S	
Intended use	Annex B1
Specifications	

270620.15 8.06.01-249/15



# Table B1: Installation parameters

Anchor size			M6/ø8	M8 / ø10	M10 / ø12	M12 / ø16
Effective anchorage depth	h <sub>ef</sub>	[mm]	31	35	40	60
Nominal drill hole diameter	d <sub>o</sub>	[mm]	8	10	12	16
Drill hole depth	h₁≥	[mm]	50	55	60	85
Clearance hole in the fixture	d <sub>f</sub>	[mm]	10	12	14	18
Torque moment	T <sub>inst</sub>	[Nm]	10	25	40	65
Minimum fixture thickness	T <sub>fix,min</sub>	[mm]	1	1	1	1
Maximum fixture thickness	T <sub>fix,max</sub>	[mm]	24/54	25/45/65	25/45/65	10/30/50
Hexagonal head bolt length	Ls	[mm]	70/100	75/100/120	80/100/120	90/110/130

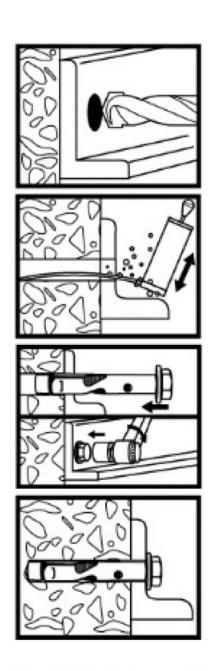
# Table B2: Minimum thickness of concrete member, minimum spacing and edge distance

Anchor size			M6 / ø8	M8 / ø10	M10 / ø12	M12 / ø16
Minimum thickness of the member	h <sub>min</sub>	[mm]	80	100	120	150
Minimum spacing	S <sub>min</sub>	[mm]	95	120	145	175
Minimum edge distance	C <sub>min</sub>	[mm]	50	60	75	90

Würth High performance anchor W-HA/S	
Intended use Installation parameters Minimum thickness of concrete member, minimum spacing and edge distance	Annex B2



## Installation instruction



- 1. Make a drill hole with a hammer drilling
- 2. Clean the drill hole
- 3. Place the anchor
- 4. Apply the required installation torque

Würth High performance anchor W-HA/S	
Intended use	Annex B3
Installation instructions	



# Table C1: Design method A acc. to CEN/TS 1992-4 Characteristic values for tension loads

Anchor size			M6 / ø8	M8/ø10	M10/ø12	M12 / ø16	
Installation safety factor	γinst	[-]	1,0				
Steel failure							
Characteristic resistance	N <sub>Rk,s</sub>	[KN]	16,1	29,3	46,4	67,4	
Partial safety factor	γ <sub>MS</sub> <sup>1)</sup>	[-]			1,5		
Pullout failure							
Characteristic resistance in non-cracked concrete C20/25	N <sub>Rk,P</sub>	[KN]	6,0 7,5 12,0 20,0				
		C30/37					
Increasing factor for concrete	Ψc	C40/50		1,0			
		C50/60					
Concrete cone failure							
Effective anchoring depth	h <sub>ef</sub>	[mm]	31	35	40	60	
Spacing	S <sub>cr,N</sub>	[mm]			3 h <sub>ef</sub>		
Edge distance	C <sub>cr,N</sub>	[mm]	1,5 h <sub>ef</sub>				
Factor in CEN/TS 1992-4-4, 6.2.1.4	k <sub>ucr</sub>	[-]	10,1				
Splitting failure							
Spacing	S <sub>cr,sp</sub>	[mm]	200	300	340	430	
Edge distance	C <sub>cr,sp</sub>	[mm]	100	150	170	215	

<sup>1)</sup> In absence of other national regulations.

# Table C2: Displacements under tension loads

Anchor size		M6/ø8	M8 / ø10	M10/ø12	M12/ø16	
Tension load	N	[KN]	3,4	5,2	5,3	11,6
Displacement	$\delta_{\text{NO}}$	[mm]	0,10	0,19	0,39	0,51
	$\delta_{N^\infty}$	[mm]	-	-	0,39	-

Würth High performance anchor W-HA/S	
Performances Design method A, Characteristic values of resistance under tension loads Displacements under tension loads	Annex C1



## Table C3: Design method A acc. to CEN/TS 1992-4 Characteristic values for shear loads

Anchor size			M6 / ø8	M8/ø10	M10 / ø12	M12 / ø16
Steel failure without level arm						
Characteristic resistance	$V_{Rk,s}$	[KN]	7,5	12,0	20,0	30,0
Partial safety factor	γ <sub>MS</sub> <sup>1)</sup>	[-]	1,25			
Steel failure with level arm						
Characteristic bending moment	M <sup>0</sup> <sub>Rk,s</sub>	[KN]	12,2	30,0	59,8	104,8
Partial safety factor	γ <sub>MS</sub> <sup>1)</sup>		1,25			
Concrete pry out failure						
Factor in equation (16) of CEN/TS 1992-4-4, 6.2.2.3	k <sub>3</sub>	[mm]	1,0			2,0
Installation safety factor	$\gamma_{inst}$	[mm]	1,0			
Concrete edge failure						
Effective length of anchor in shear loading	$\ell_{f}$	[mm]	31	35	40	60
Effective external diameter of anchor	d <sub>nom</sub>	[mm]	8	10	12	16
Installation safety factor	γinst	[-]	1,0			

<sup>1)</sup> In absence of other national regulations.

# Table C4: Displacements under shear loads

Anchor size			M6 / ø8	M8 / ø10	M10 / ø12	M12 / ø16
Shear load	V	[KN]	3,8	7,0	11,0	16,1
Displacement	$\delta_{vo}$	[mm]	1,1	1,4	2,6	2,7
	$\delta_{V^{\infty}}$	[mm]	1,6	2,1	3,9	4,1

Würth High performance anchor W-HA/S	
Performances Design method A, Characteristic values of resistance under shear loads Displacements under shear loads	Annex C2