



Approval body for construction products and types of construction

#### **Bautechnisches Prüfamt**

An institution established by the Federal and Laender Governments



# European Technical Assessment

# ETA-13/0321 of 7 April 2016

English translation prepared by DIBt - Original version in German language

#### **General Part**

Technical Assessment Body issuing the European Technical Assessment:

Trade name of the construction product

Product family to which the construction product belongs

Manufacturer

Manufacturing plant

This European Technical Assessment contains

This European Technical Assessment is issued in accordance with Regulation (EU) No 305/2011, on the basis of

Deutsches Institut für Bautechnik

DHTI - close string stair

Prefabricated stair with steps and strings made of solid wood for use as an indoor stair in buildings

Deutsches HolztreppenInstitut e.V. Von der Heydt 66115 Saarbrücken DEUTSCHLAND

Werk 1 bis 150

14 pages including 3 annexes which form an integral part of this assessment

Guideline for European technical approval of "Prefabricated stair kits", ETAG 008 Part 1: "Prefabricated stair kits in general (excluding severe climatic conditions)", January 2002, used as European Assessment Document (EAD) according to Article 66 Paragraph 3 of Regulation (EU) No 305/2011.

Deutsches Institut für Bautechnik Kolonnenstraße 30 B | 10829 Berlin | GERMANY | Phone: +49 30 78730-0 | Fax: +49 30 78730-320 | Email: dibt@dibt.de | www.dibt.de



#### European Technical Assessment ETA-13/0321 English translation prepared by DIBt

Page 2 of 14 | 7 April 2016

The European Technical Assessment is issued by the Technical Assessment Body in its official language. Translations of this European Technical Assessment in other languages shall fully correspond to the original issued document and shall be identified as such.

Communication of this European Technical Assessment, including transmission by electronic means, shall be in full. However, partial reproduction may only be made with the written consent of the issuing Technical Assessment Body. Any partial reproduction shall be identified as such.

This European Technical Assessment may be withdrawn by the issuing Technical Assessment Body, in particular pursuant to information by the Commission in accordance with Article 25(3) of Regulation (EU) No 305/2011.



Page 3 of 14 | 7 April 2016

European Technical Assessment ETA-13/0321 English translation prepared by DIBt

#### Specific Part

#### 1 Technical description of the product

The DHTI close string stair is a prefabricated stair system, which consists of steps, landings, strings and system fasteners. The steps and strings are connected with the strings by system fasteners on both sides.

The steps, the landings and the strings are made of solid wood, the system fasteners are made of steel.

The product description is given in Annex A.

# 2 Specification of the intended use in accordance with the applicable European Assessment Document

The performances given in Section 3 are only valid if the stair is used in compliance with the specifications and conditions given in Annex B.

The verification and assessment methods on which this European Technical Assessment is based lead to the assumption of a working life of the stair of at least 50 years. The indications given on the working life cannot be interpreted as a guarantee given by the producer, but are to be regarded only as a means for choosing the right products in relation to the expected economically reasonable working life of the works.

#### 3 Performance of the product and references to the methods used for its assessment

#### 3.1 Mechanical resistance and stability (BWR 1)

Essential characteristic	Performance
Load-bearing capacity	See Annex C2
Load/displacement behaviour	See Annex C2
Vibration behaviour	First natural frequency: $f_1 \ge 5$ Hz (inclusive a single mass of 100 kg) Deflection under a single load F = 1 kN: $w \le 5$ mm
Prevention of progressive collapse	Failure of individual components of the stair does not lead to a progressive collapse of the complete stair
Residual load-bearing capacity	Local material failure does not lead to an abrupt total loss of load-bearing capacity of the stair.
Long-term behaviour	Load-bearing capacity is ensured under an appropriate use and maintenance over the indicated working life
Resistance to earthquakes	No performance assessed
Resistance of fixings	See technical documentation of this European Technical Assessment



#### **European Technical Assessment**

ETA-13/0321

Page 4 of 14 | 7 April 2016

English translation prepared by DIBt

#### 3.2 Safety in case of fire (BWR 2)

Essential characteristic	Performance
Reaction to fire	See Annex A5
Fire resistance	No performance assessed

#### 3.3 Hygiene, health and the environment (BWR 3)

Regarding dangerous substances there may be requirements (e.g. transposed European legislation and national laws, regulations and administrative provisions) applicable to the products falling within the scope of this European Technical Assessment. In order to meet the provisions of Regulation (EU) No 305/2011, these requirements need also to be complied with, when and where they apply.

#### 3.4 Safety in use (BWR 4)

Essential characteristic	Performance
Geometry	See Annex C1
Slipperiness	No performance assessed
Equipment of the stair for a safe use	No performance assessed
Safe breakage of stair components	No brittle failure of individual stair components
Impact resistance	No performance assessed

#### 3.5 General aspects

Essential characteristic	Performance
Resistance to deterioration caused by physical, chemical and biological agents	Adequate resistance for the intended use under an appropriate use and maintenance
Finishes and surface layers	Stair components made of solid wood can be coated with varnish on all sides or they are oiled

# 4 Assessment and verification of constancy of performance (AVCP) system applied, with reference to its legal base

In accordance with guideline for European technical approval ETAG 008, January 2002, used as European Assessment Document (EAD) according to Article 66 Paragraph 3 of Regulation (EU) No 305/2011, the applicable European legal act is: 99/89/EC

The System to be applied is: 2+

In addition, with regard to reaction to fire for products covered by the guideline for European technical approval ETAG 008, January 2002, used as European Assessment Document (EAD) according to Article 66 Paragraph 3 of Regulation (EU) No 305/2011, the applicable European legal act is: 2001/596/EC

The System to be applied is: 4



Page 5 of 14 | 7 April 2016

#### European Technical Assessment ETA-13/0321 English translation prepared by DIBt

# 5 Technical details necessary for the implementation of the AVCP system, as provided for in the applicable European Assessment Document

Technical details necessary for the implementation of the AVCP system are laid down in the control plan deposited at Deutsches Institut für Bautechnik.

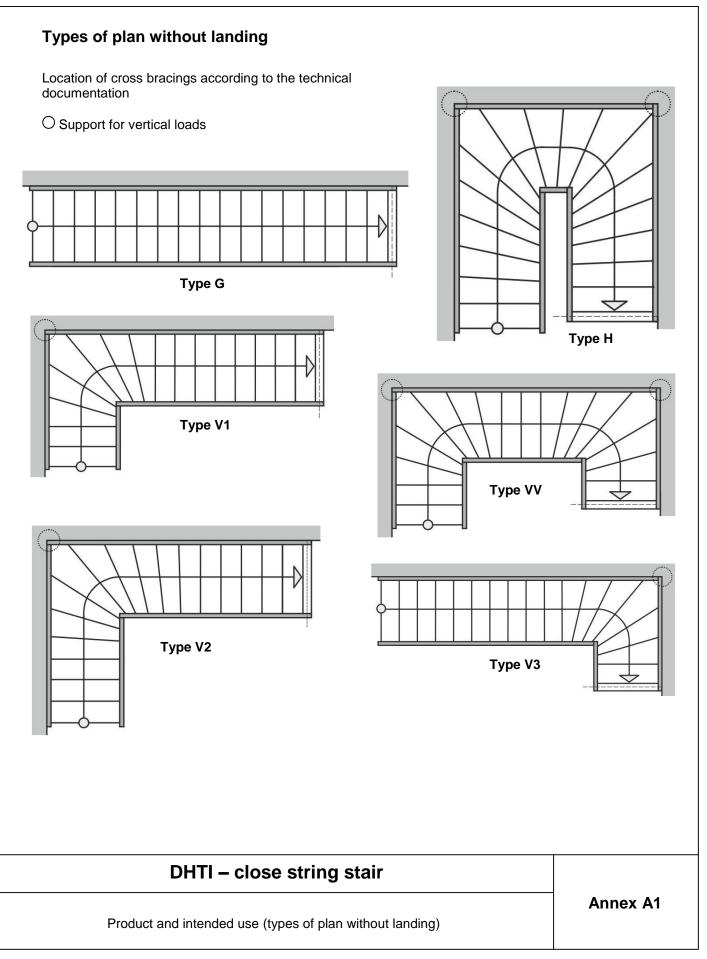
Issued in Berlin on 7 April 2016 by Deutsches Institut für Bautechnik

Andreas Kummerow p.p. Head of Department *beglaubigt:* Wittstock

# Page 6 of European Technical Assessment ETA-13/0321 of 7 April 2016

English translation prepared by DIBt



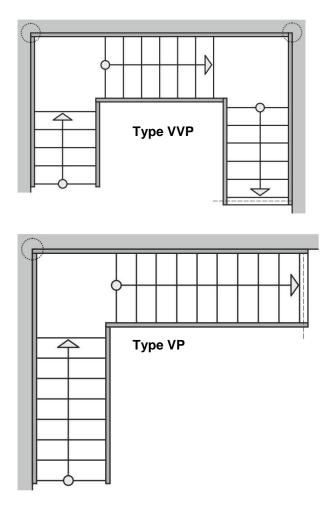


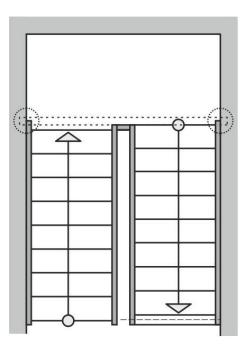


### Types of plan with landing

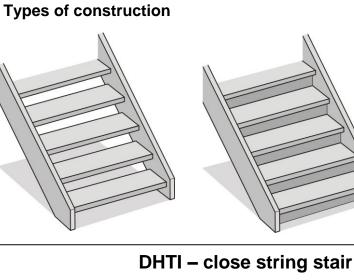
Location of cross bracings according to the technical documentation

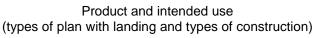
O Support for vertical loads





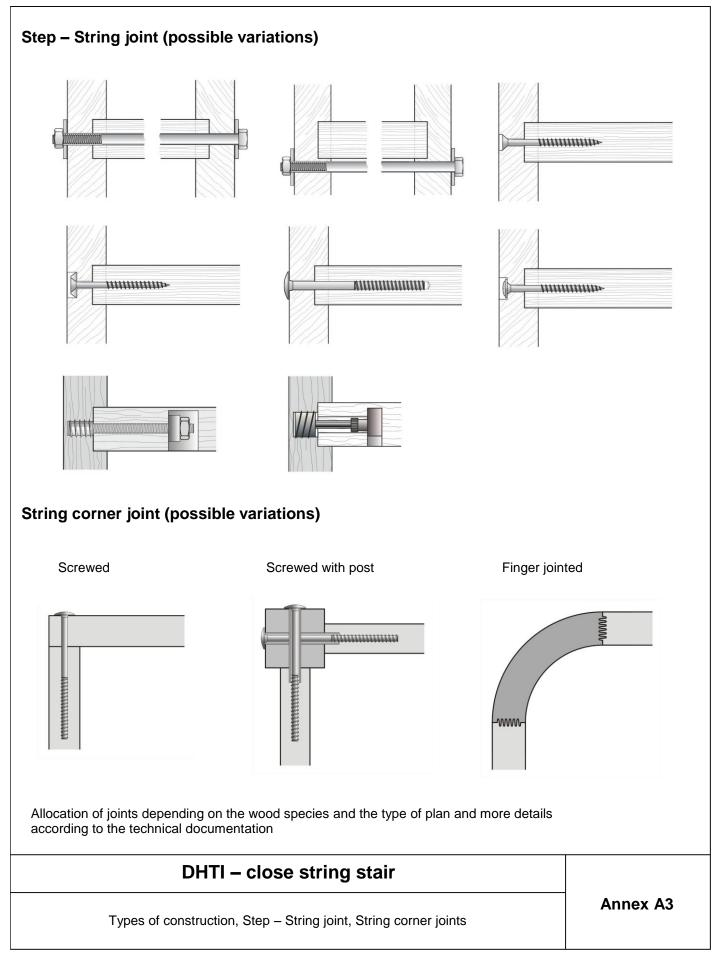
Type GP Landing is not part of the ETA





Annex A2

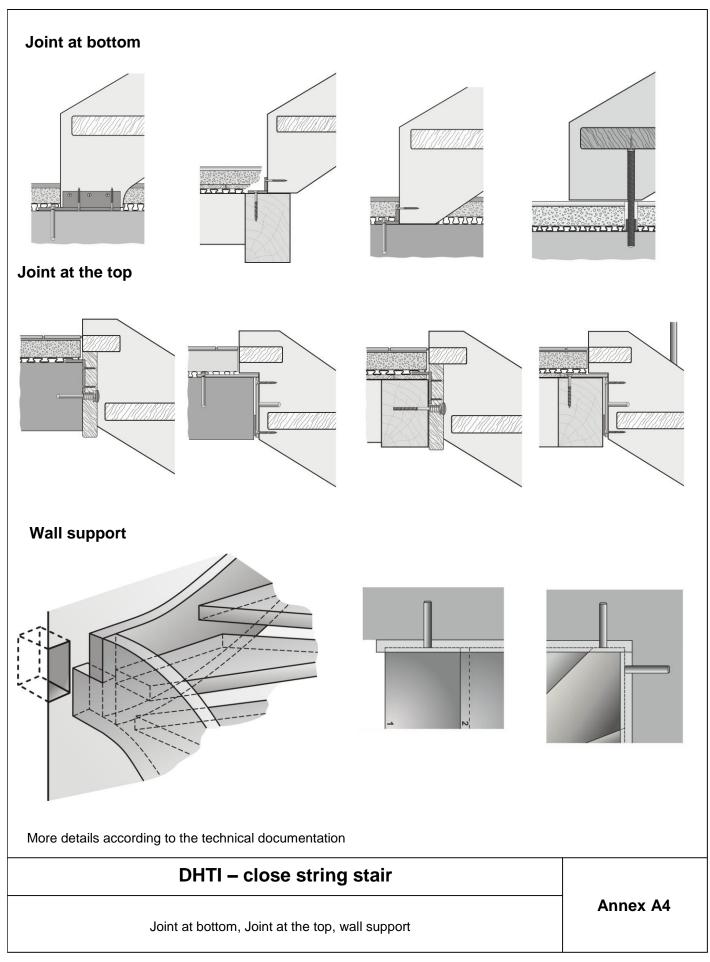




#### Page 9 of European Technical Assessment ETA-13/0321 of 7 April 2016

English translation prepared by DIBt







### Table 1: Minimum dimensions of components of stair and reaction to fire

Co	mponent of stair	Material <sup>1)</sup>	Dimension		Dimension Value		Reaction to fire
Step,	Max. 17 rises, clear width of stair 900 mm	Solid wood <sup>2)</sup>	Thickness	[mm]	40		
Landing	Max. 18 rises, clear width of stair 1000 mm	Solid wood <sup>2)</sup>	Thickness	[mm]	44		
String	Max. 17 rises, clear width of stair 900 mm	Solid wood <sup>2)</sup>	Width x Height	[mm]	40 x 265320 <sup>3)</sup>	D-s2, d0	
Sung	Max. 18 rises, clear width of stair 1000 mm	Solid wood <sup>2)</sup>	Width x Height	[mm]	44 x 265300 <sup>3)</sup>		
	acing, system fasteners, support angles	Steel	_4)		A1		

1) Characteristic values of material according to the technical documentation Only wood of following species: beech, oak, ash, maple, sipo, merbau

2)

3) Depending on the number of rises, the type of plan and possible barriers according to technical documentation

4) According to the technical documentation

# DHTI – close string stair

Minimum dimensions of components of the stair and reaction to fire

Annex A5

# Page 11 of European Technical Assessment ETA-13/0321 of 7 April 2016

English translation prepared by DIBt



### Specification of intended use (Part 1)

#### Intended use:

- European Technical Assessment applies for a construction system.
- For the specific case of use the corresponding type of stair is manufactured within the context of the values defined in the European Technical Assessment.
- Values of this ETA apply to all types of stairs; the real dimensions follow in accordance with the relevant case of use.

#### Stair subject to:

Static or quasi-static loads

#### Use conditions:

- Indoor stair
- Air temperatures between +5 °C and +30 °C
- Relative air humidity between 30 % and 70 %
- To the individual requirements handrail and barrier may be attached to the stair optionally. Conditions for possible barrier/handrail:

Dead load  $\leq$  0.15 kN/m Height  $\leq$  1.00 m Distance of baluster  $\leq$  0.26 m

#### Design:

- Design of the stair according to the annexes and the technical documentation to this European Technical Assessment
- Fastening of the stair to the construction works according to the annexes and the technical documentation to this European Technical Assessment
- Verification of the transmission of loads to the construction works by the civil engineer responsible for the construction works
- Load-bearing capacity at ultimate limit state:

$\mathbf{q}_{\mathbf{k}} \cdot \gamma_{\mathbf{Q}}$	≤	q <sub>Rk</sub> / γ <sub>M</sub>
$\mathbf{Q}_{\mathbf{k}}\boldsymbol{\cdot}\boldsymbol{\gamma}_{\mathbf{Q}}$	≤	$Q_{Rk}/\gamma_M$
$h_k \cdot \gamma_Q \cdot \psi_0$	≤	$h_{Rk}/\gamma_M$

with

q <sub>Rk</sub> , Q <sub>Rk</sub> , h <sub>Rk</sub> :	characteristic values of resistance; see Table 3
γм:	recommended material partial safety factor; see Table 3
q <sub>k</sub> , Q <sub>k</sub> , h <sub>k</sub> :	characteristic values of imposed loads according to EN 1991-1-1:2010-12
γ <sub>Q</sub> = 1.5:	recommended partial safety factor, in absence of other national regulations
$\psi_0 = 0.7$ :	recommended combination factor, in absence of other national regulations

• Maximum characteristic values of imposed loads under consideration oft the partial factors mentioned above; see Table 5

### DHTI – close string stair

Specification of intended use (Part 1)

Annex B1



# Specification of intended use (Part 2)

#### Installation:

- Installation by personal appropriately trained and authorized by the holder of the assessment by means of the technical documentation of this European Technical Assessment
- Installation only in the way as specified in the technical documentation of this European Technical Assessment
- Installation of timber components when moisture content of timber components is 8  $\pm$  2 %
- Sufficient support of the stair when assembling
- Installation of stair components without imposed deformations
- Installation of stair components without significant defects and cracks
- Replacing of stair components, which begin tearing when assembling
- Bolted connection are protected such that they will not be loosened by vibrations

#### Indication of the manufacturer:

- Ensure that all persons involved will be appropriately informed about the specific conditions according to sections 1 and 2 (including the annexes to which reference is being made as well as the not confidential parts of the technical documentation deposited to this European Technical Assessment)
- Packaging of timber components such that the wood moisture is 8  $\pm$  2 % during transport and storage
- Instructions for use should provide information as to use, maintenance and repair of the stair. Including the information of avoidance of moisture penetration of the timber components

# DHTI – close string stair

Specification of intended use (Part 2)

Annex B2

# Page 13 of European Technical Assessment ETA-13/0321 of 7 April 2016

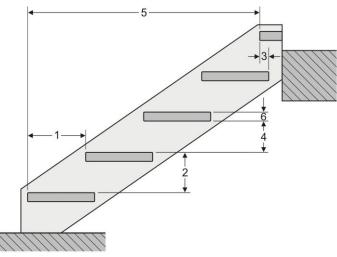
English translation prepared by DIBt

#### Deutsches Institut für Bautechnik

Table 2: Geometry				
Designation		Dimension		
	Designation		minimum	maximum
Going	step on walking line 1)	[mm]	210	370 <sup>2)</sup>
Going	tapered step	[mm]	60 <sup>2) 3)</sup>	600 <sup>2) 4)</sup>
Rise of the sta	irs <sup>1)</sup>	[mm]	140 <sup>2)</sup>	210
Pitch of the walking line <sup>1)</sup>		[°]	21	45
Overlap of steps		[mm]	40	- 5)
Number of rises		[-]	3	18
Openinge	between stairs and wall	[mm]	_ 5)	40
Openings	between consecutive steps	[mm]	_ 5)	170
Clear width of stairs		[mm]	500	1000
Length of the flight		[mm]	_ 5)	4160 <sup>6)</sup>
Thickness of steps		[mm]	40	_ 5)

<sup>1)</sup> Values are constant within one flight

- <sup>2)</sup> Tolerance between nominal value and actual value =  $\pm 5 \text{ m}$
- <sup>3)</sup> Wall side of tapered steps
- <sup>4)</sup> Wall-free side of tapered steps
- <sup>5)</sup> Not relevant
- <sup>6)</sup> Stairs with landings according to the technical documentation



- 1 Going
- 2 Rise
- 3 Overlap
- 4 Opening between consecutive steps
- 5 Length of the flight
- 6 Thickness of steps

# DHTI – close string stair

Geometry

Annex C1



Component	Type of loading		eristic valu esistance	ues of	γм
	vertical variable uniformly distributed load	q <sub>R,k</sub>	[kN/m²]	6,8	
Flight	vertical variable single load	Q <sub>R,k</sub>	[kN]	4,5	1,5 <sup>1)</sup>
	horizontal variable uniformly distributed load on barrier	h <sub>R,k</sub>	[kN/m]	0,8	
Joint at	vertical variable uniformly distributed load	q <sub>R,k</sub>	[kN/m²]	5,0	
bottom and at	vertical variable single load	Q <sub>R,k</sub>	[kN]	3,3	1,1 <sup>2)</sup>
the top	horizontal variable uniformly distributed load on barrier	h <sub>R,k</sub>	[kN/m]	0,6	

<sup>1)</sup> Recommended partial safety factor (wood decisive), in absence of other national regulations

<sup>2)</sup> Recommended partial safety factor (steel decisive), in absence of other national regulations

### Table 4: Deflections under loading

Deflection of the flight under uniformly distributed load				
load F <sub>s</sub>	q <sub>k</sub>	[kN/m²]	3,0	
length of the median line of the flight	L	[mm]	4160 <sup>1)</sup>	
deflection under load $F_{S}$ related to the median line of the flight	w	[-]	$\leq$ L/200	
Deflection of the step under single point load				
load F <sub>s</sub>	Q <sub>k</sub>	[kN]	2,0	
clear width of the stair	L	[mm]	1000	
deflection under load $F_{S}$ related to the clear width of the stair	w	[-]	≤ L/200	

<sup>1)</sup> stairs with landing according to the technical documentation

### Table 5: Service loads

Type of loading	Service loads		
vertical variable uniformly distributed load	q <sub>k</sub>	[kN/m²]	3,0
vertical variable single load	Q <sub>k</sub>	[kN]	2,0
horizontal variable uniformly distributed load on barrier	h <sub>k</sub>	[kN/m]	0,5

DHTI – close string stair	
Load-bearing capacity – Characteristic values of resistance, Deflections under loading,	Annex C2
Service loads	