



Approval body for construction products and types of construction

**Bautechnisches Prüfamt** 

An institution established by the Federal and Laender Governments



# **European Technical Assessment**

ETA-12/0183 of 24 May 2017

English translation prepared by DIBt - Original version in German language

### **General Part**

Technical Assessment Body issuing the European Technical Assessment:

Trade name of the construction product

Product family to which the construction product belongs

Manufacturer

Manufacturing plant

This European Technical Assessment contains

This European Technical Assessment is issued in accordance with Regulation (EU) No 305/2011, on the basis of

Deutsches Institut für Bautechnik

Steel string stair Ferro System Treppenmeister

Prefabricated stair with strings made of steel and steps made of solid wood for use as an indoor stair in buildings

Treppenmeister GmbH Emminger Straße 38 71131 Jettingen DEUTSCHLAND

Treppenmeister Werk 1 - 85

15 pages including 3 annexes which form an integral part of this assessment

European Assessment Document (EAD) 340006-00-0506



## European Technical Assessment ETA-12/0183

Page 2 of 15 | 24 May 2017

English translation prepared by DIBt

The European Technical Assessment is issued by the Technical Assessment Body in its official language. Translations of this European Technical Assessment in other languages shall fully correspond to the original issued document and shall be identified as such.

Communication of this European Technical Assessment, including transmission by electronic means, shall be in full. However, partial reproduction may only be made with the written consent of the issuing Technical Assessment Body. Any partial reproduction shall be identified as such.

This European Technical Assessment may be withdrawn by the issuing Technical Assessment Body, in particular pursuant to information by the Commission in accordance with Article 25(3) of Regulation (EU) No 305/2011.



European Technical Assessment ETA-12/0183 English translation prepared by DIBt

Page 3 of 15 | 24 May 2017

### **Specific Part**

### 1 Technical description of the product

The Steel string stair Ferro System Treppenmeister is a prefabricated stair system, which consists of steps, strings and system fasteners. The steps are connected with the strings by system fasteners on both sides. Handrail and barrier can be part of the stair system, but they are not necessary for the load-bearing capacity of the stair.

The steps and the landing are made of solid wood, the handrail is made of solid wood or steel, the strings, the balusters and the system fasteners are made of steel.

The product description is given in Annex A. The material values, dimensions and tolerances of the components of the stair not indicated in the annexes shall correspond to the values laid down in the technical documentation<sup>1</sup>.

## 2 Specification of the intended use in accordance with the applicable European Assessment Document

The performances given in Section 3 are only valid if the stair is used in compliance with the specifications and conditions given in Annex B.

The verification and assessment methods on which this European Technical Assessment is based lead to the assumption of a working life of the stair of at least 50 years. The indications given on the working life cannot be interpreted as a guarantee given by the producer, but are to be regarded only as a means for choosing the right products in relation to the expected economically reasonable working life of the works.

The technical documentation comprises all information of the holder of this ETA necessary for the production, installation and maintenance of the stair; these are in particular the structural analysis, design drawings and the manufacturer's installation instructions. The part to be treated confidentially is deposited with Deutsches Institut für Bautechnik and, as far as this is relevant to the tasks of the approved bodies involved in the procedure of attestation of conformity, shall be handed over to the approved body.



## European Technical Assessment ETA-12/0183

Page 4 of 15 | 24 May 2017

English translation prepared by DIBt

### 3 Performance of the product and references to the methods used for its assessment

### 3.1 Mechanical resistance and stability (BWR 1)

Essential characteristic	Performance
Load-bearing capacity of stair	See Annex C2
Load-bearing capacity of fixings	See technical documentation of this European Technical Assessment
Load/displacement behaviour	See Annex C2
Vibration behaviour	First natural frequency: $f_1 \ge 5$ Hz (inclusive a single mass of 100 kg)  Deflection under a single load F = 1 kN:  w $\le 5$ mm
Prevention of progressive collapse	Failure of individual components of the stair does not lead to a progressive collapse of the complete stair
Residual load-bearing capacity	Local material failure does not lead to an abrupt total loss of load-bearing capacity of the steps.
Long-term behaviour	Load-bearing capacity are ensured under an appropriate use and maintenance over the indicated working life
Resistance to earthquakes	No performance assessed
Durability against physical, chemical and biological agents	Adequate durability for the intended use under an appropriate use and maintenance

### 3.2 Safety in case of fire (BWR 2)

Essential characteristic	Performance	
Reaction to fire	See Annex A5	
Fire resistance	No performance assessed	

## 3.3 Hygiene, health and the environment (BWR 3)

Essential characteristic	Performance	
Release of formaldehyde	Wood adhesive does not contain formaldehyde	
Release of pentachlorophenol	No pentachlorophenol treated materials are used	
Radioactive emission	Not relevant	



### **European Technical Assessment** ETA-12/0183

Page 5 of 15 | 24 May 2017

English translation prepared by DIBt

#### 3.4 Safety in use (BWR 4)

Essential characteristic	Performance	
Geometry	See Annex C1	
Slipperiness	No performance assessed	
Equipment of the stair for a safe use	Handrail and barrier can be part of the stair system (see Annex A4 and A5).	
	If vertical balusters, arranged between step and handrail, are used as fill-in elements, climb ability for infants will not be supported	
	Tactility and visibility:	
	No performance assessed	
Safe breakage of components	No brittle failure of individual stair components made of wood or steel	
	ESG-H: type C according to EN 12600:2002-11	
	VSG: type B according to EN 12600:2002-11	
Impact resistance	Verified for filling elements made of glass up to a pendulum fall height of twin tyres (weight 50 kg) of 450 mm (Type I and Type III) and 350 mm (Type II)	
	Pendulum tests:	
	test assembly according to EN 12600:2002-11 test performance according to TRAV <sup>2</sup>	

#### Assessment and verification of constancy of performance (AVCP) system applied, with 4 reference to its legal base

In accordance with the European Assessment Document EAD No. 340006-00-0506 the applicable European legal act is: 1999/89/EC

The System to be applied is: 2+

In addition, with regard to reaction to fire for products covered by the European Assessment Document EAD No. 340006-00-0506 the applicable European legal act is: 2001/596/EC

The System to be applied is: 4

TRAV: Technical rules for glazings used as barrier against falling down, Version January 2003 (Technische Regeln für die Verwendung von absturzsichernden Verglasungen, Fassung Januar 2003)





## European Technical Assessment ETA-12/0183

Page 6 of 15 | 24 May 2017

English translation prepared by DIBt

5 Technical details necessary for the implementation of the AVCP system, as provided for in the applicable European Assessment Document


Technical details necessary for the implementation of the AVCP system are laid down in the control plan deposited at Deutsches Institut für Bautechnik.

Issued in Berlin on 24 May 2017 by Deutsches Institut für Bautechnik

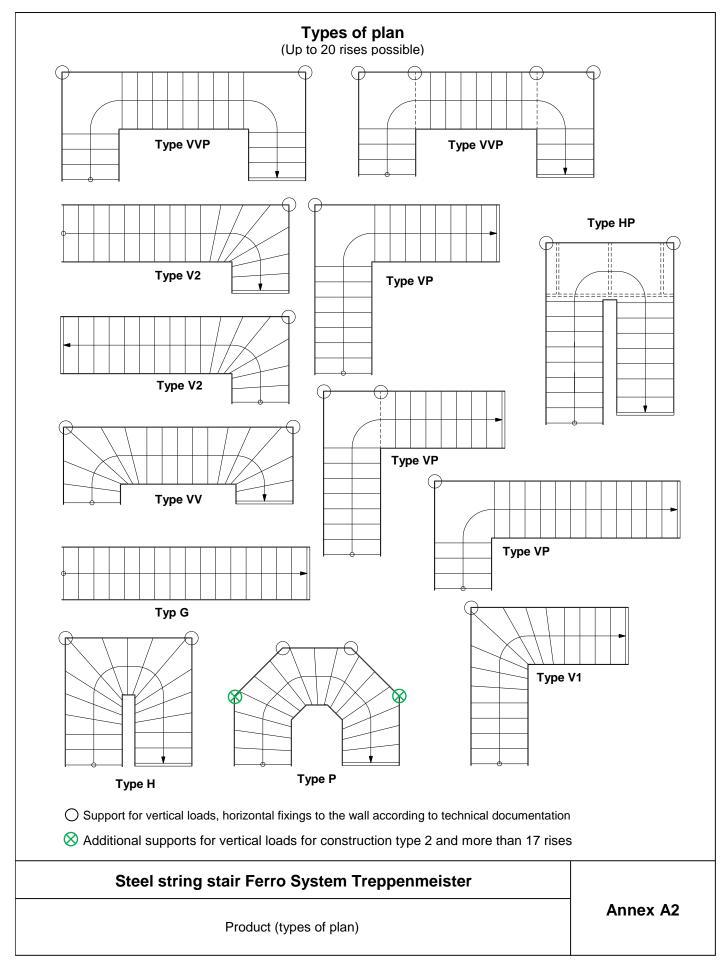
BD Dipl.-Ing. Andreas Kummerow Head of Department

beglaubigt: Stiller

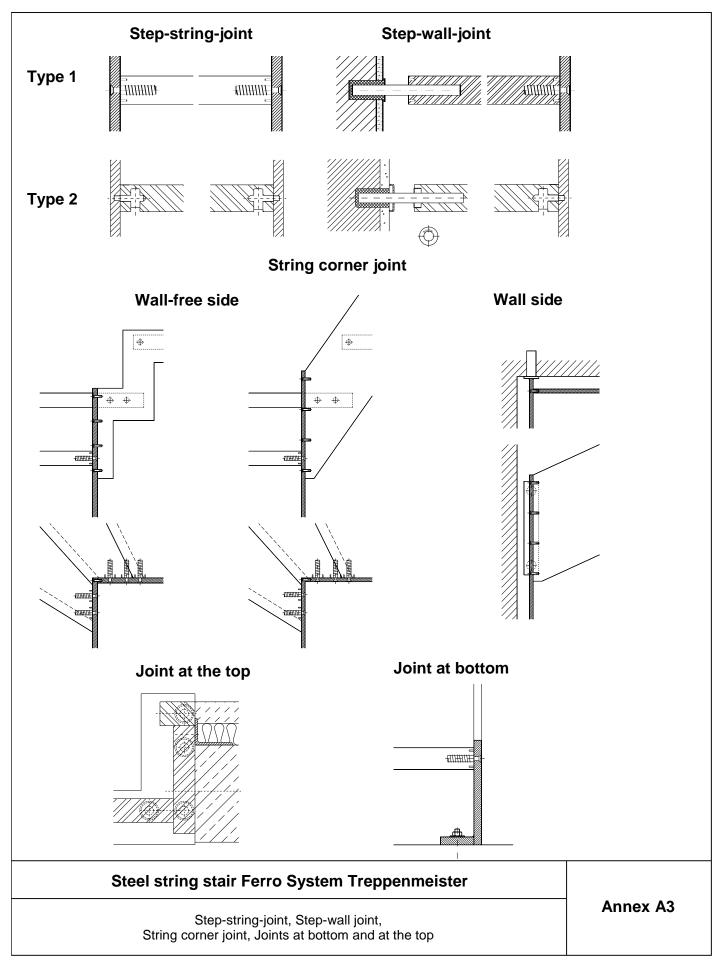














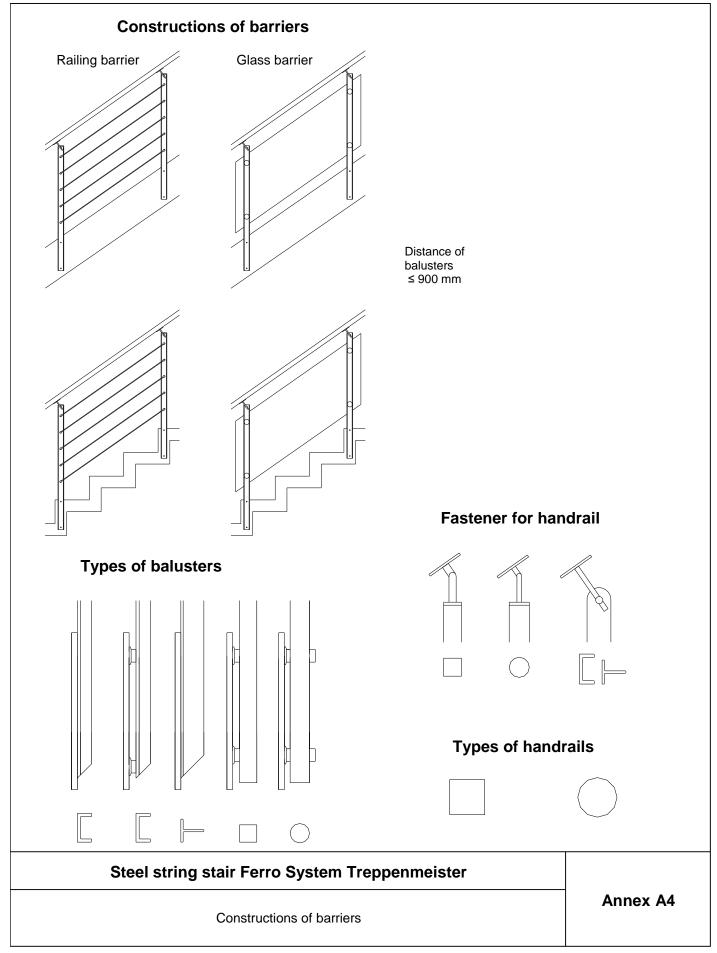




Table 1: Minimum dimensions of components of stair and reaction to fire

Comp	ponent of stair	Material 1)	Dimension	Dimension		Reaction to fire	
	Step	Solid wood <sup>2)</sup>	Thickness	[mm]	44	D-s2, d0	
Chrim or	Type of construction 1	Steel	Width x height	[mm]	12 x 240310 <sup>3)</sup>	0.4	
String	Type of construction 2	Steel	Width x height	[mm] 16 x 100180 <sup>3)</sup>		A1	
		Solid wood 2)	Diameter	[mm]	50	D = 0 = 10	
	Handrail	Solid wood 2)	Width x height	[mm]	44 x 44	D-s2, d0	
		Steel	Round tube	[mm]	42,4 x 2,0	A1	
			T - profile	[mm]	40 x 40 x 5		
	Polyator Stool		U - profile	[mm]	50 x 25 x 5	۸.4	
Baluster		Baluster Steel		[mm]	30 x 30 x 2	A1	
			Round tube	[mm]	33,7 x 2		
		Glass ESG-H	Thickness	[mm]	8	A1	
Barrier fillings		Barrier fillings Glass VSG 4)		[mm]	2 x 4 mm <sup>4)</sup>	No performance assessed	
		Steel	Diameter	[mm]	4	A1	
	steners, wall ties, stem fastener	Steel	Diameter	[mm]	_ 5)	A1	

Characteristic values of material according to technical documentation

Steel string stair Ferro System Treppenmeister	
Minimum dimensions of components of the stair and reaction to fire	Annex A5

Only wood of following species:

Group 1: Amazakoué, Bangkirai, Bongossi, Beech, Oak, Ash, Iroko/Kambala, Merbau, Wengé, Zebrano

Group 2: Maple, Afzelia/Doussié, Acacia/Robinia, Birch, Bubinga, Cherry tree, Nut tree, Elm, Sapelli, Teak, Dibetou, Hevea

Depending on the width of the stair (800...1000 mm), the number of rises and type of plan according to technical documentation,

VSG consisting of 2 x 4 mm ESG and 1.52 mm PVB-foil

According to technical documentation



## Specification of intended use (Part 1)

### Intended use:

- European Technical Assessment applies for a construction system.
- For the specific case of use the corresponding type of stair is manufactured within the context of the values defined in this European Technical Assessment.
- Values of this ETA apply to all types of stairs; the real dimensions follow in accordance with the relevant case of use.

### Stair subject to:

Static and quasi static loads

#### **Use conditions:**

- Indoor stair
- Air temperatures between +5 °C and +30 °C
- Relative air humidity between 30% and 70%
- To the individual requirements handrail and barrier can be attached to the stair optionally. Conditions for possible handrail/barrier:

### Design:

- Design of the stair according to the annexes and the technical documentation of this European Technical Assessment.
- Fastening of the stair to the construction works according to the annexes and the technical documentation of this Technical European Assessment.
- Verification of the transmission of loads to the construction works by the civil engineer responsible for the construction works.
- Load bearing capacity at ultimate limit state:

$$q_k \cdot \gamma_Q \leq q_{Rk}/\gamma_M$$
  
 $Q_k \cdot \gamma_Q \leq Q_{Rk}/\gamma_M$   
 $h_k \cdot \gamma_Q \cdot \psi_0 \leq h_{Rk}/\gamma_M$ 

with

q<sub>Rk</sub>, Q<sub>Rk</sub>, h<sub>Rk</sub>: characteristic values of resistance; see Table 3

 $\gamma_{M}$ : recommended material partial safety factor; see Table 3

q<sub>k</sub>, Q<sub>k</sub>, h<sub>k</sub>: characteristic values of imposed loads according to EN 1991-1-1:2002 + AC:2009

 $\gamma_Q$  = 1.5: recommended partial safety factor, in absence of other national regulations  $\psi_0$  = 0.7: recommended combination factor, in absence of other national regulations

 Maximum characteristic values of imposed loads under consideration of the partial factors mentioned above; see Table 5

Steel string stair Ferro System Treppenmeister	
Specification of intended use (Part 1)	Annex B1



## Specification of intended use (Part 2)

#### Installation:

electronic copy of the eta by dibt: eta-12/0183

- Installation by personal appropriately trained and authorized by the manufacturer by means of the technical documentation of this European Technical Assessment
- Installation only in the way as specified in the technical documentation of this European Technical Assessment
- Installation of timber components when moisture content of timber components is  $8 \pm 2 \%$
- Sufficient support of the stair when assembling
- Installation of stair components without imposed deformations
- Installation of stair components without significant defects and cracks
- Replacing of stair components, which begin tearing when assembling
- Bolted connection are protected such that they will not be loosened by vibrations

### Indication of the manufacturer:

- Ensure that all persons involved will be appropriately informed about the specific conditions according to sections 1 and 2 (including the annexes to which reference is being made as well as the not confidential parts of the technical documentation deposited to this European Technical Assessment)
- Packaging of timber components such that the wood moisture is 8 ± 2 % during transport and storage
- Instructions for use should provide information as to use, maintenance and repair of the stair. Including the information of avoidance of moisture penetration of the timber components and the information on the relationship between moisture content of timber components, air temperature and relative air humidity

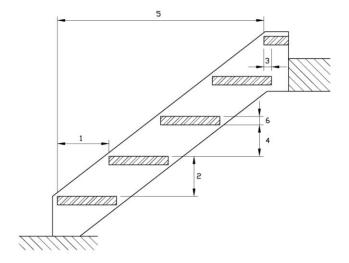
Steel string stair Ferro System Treppenmeister	
Specification of intended use (Part 2)	Annex B2



## **Table 2: Geometry**

Designation		Dimension		
		Minimum	Maximum	
Coina	step on walking line 1)	[mm]	210	370 <sup>2)</sup>
Going	tapered step	[mm]	60 <sup>2) 3)</sup>	600 2) 4)
Rise of the stairs	1)	[mm]	140 <sup>2)</sup>	210
Pitch of the walking	ng line 1)	[°]	21	45
Overlap of	wall side	[mm]	30	<b>-</b> <sup>5)</sup>
steps	wall-free side	[mm]	30	<b>-</b> <sup>5)</sup>
Number of rises		[-]	3	20
	between barrier and other parts of the stair	[mm]	0	0
On anin ma	between stairs and wall	[mm]	<b>-</b> <sup>5)</sup>	50
Openings	between consecutive steps	[mm]	<b>-</b> <sup>5)</sup>	166
	between balusters	[mm]	<b>-</b> <sup>5)</sup>	900
Clear width of stairs		[mm]	500	1000
Minimum headroo	nimum headroom [mm] - 5)		. 5)	
Length of the flight		[mm]	<b>-</b> <sup>5)</sup>	4940 (5990) <sup>6)</sup>
Thickness of steps		[mm]	44	<b>-</b> <sup>5)</sup>
Height of the barrier / handrail		[mm]	900	1000
	diameter	[mm]	42,4	50
Handrail	width x height	[mm]	44 x 44	44 x 44
	clear distance to adjacent components	[mm]	50	- 5)

- 1) Values are constant within one flight
- Tolerance between nominal value and actual value =  $\pm$  5 mm
- Wall-free side of tapered step
- 4) Wall side tapered step
- 5) Not relevant
- 6) Value in brackets for stairs with landing
  - 1 Going
  - 2 Rise
  - 3 Overlap
  - 4 Opening between consecutive steps
  - 5 Length of the flight
  - 6 Thickness of steps



Steel string stair Ferro System Treppenmeister	
Geometry of the stair	Annex C1



## Table 3: Load-bearing capacity - Characteristic values of resistance

Type of loading	Characteristic values of resistance		γ <sub>M</sub> 1)	
vertical variable uniformly distributed load	q <sub>R,k</sub>	[kN/m²]	5.0	
vertical variable single load	$Q_{R,k}$	[kN]	3.3	1.1
horizontal variable uniformly distributed load on barrier	h <sub>R,k</sub>	[kN/m]	0.6	

<sup>1)</sup> Recommended partial safety factor (steel decisive), in absence of other national regulations

## **Table 4: Deflections under loading**

Deflection of the flight under uniformly distributed load				
uniformly distributed load	$q_k$	[kN/m²]	3.0	
length of the median line of the flight	L	[mm]	4940 (5990) <sup>1)</sup>	
deflection under load Fs related to the median line of the flight	w	[-]	≤ L/200	
Defection of the step under single point load				
single load	$Q_k$	[kN]	2.0	
clear width of the stair	L	[mm]	1000	
deflection under load Fs related to the clear width of the stair	w	[-]	≤ L/200	

<sup>1)</sup> Value in brackets for stairs with landing

## **Table 5: Imposed loads**

electronic copy of the eta by dibt: eta-12/0183

Type of loading	Imposed		
vertical variable uniformly distributed load	q <sub>k</sub>	[kN/m²]	3.0
vertical variable single load	Q <sub>k</sub>	[kN]	2.0
horizontal variable uniformly distributed load on barrier	h <sub>k</sub>	[kN/m]	0.5

Steel string stair Ferro System Treppenmeister

Load-bearing capacity – Characteristic values of resistance,
Deflections under loading,
Imposed loads

Annex C2