



Approval body for construction products and types of construction

Bautechnisches Prüfamt

An institution established by the Federal and Laender Governments



European Technical Assessment

ETA-08/0055 of 16 May 2018

English translation prepared by DIBt - Original version in German language

General Part

Technical Assessment Body issuing the European Technical Assessment:

Trade name of the construction product

Product family to which the construction product belongs

Manufacturer

Manufacturing plant

This European Technical Assessment contains

This European Technical Assessment is issued in accordance with Regulation (EU) No 305/2011, on the basis of

Deutsches Institut für Bautechnik

Zeitform folded plate stair

Prefabricated stair with steps and risers made of woodbased products for use as an indoor stair in buildings.

Zeitform - Design GmbH Neuenreuth am Sand 13 95336 Mainleus DEUTSCHLAND

ZEITFORM-Design GmbH Neuenreuth am Sand 13 95336 Mainleus

14 pages including 3 annexes which form an integral part of this assessment

EAD 340006-00-0506



European Technical Assessment ETA-08/0055

Page 2 of 14 | 16 May 2018

English translation prepared by DIBt

The European Technical Assessment is issued by the Technical Assessment Body in its official language. Translations of this European Technical Assessment in other languages shall fully correspond to the original issued document and shall be identified as such.

Communication of this European Technical Assessment, including transmission by electronic means, shall be in full. However, partial reproduction may only be made with the written consent of the issuing Technical Assessment Body. Any partial reproduction shall be identified as such.

This European Technical Assessment may be withdrawn by the issuing Technical Assessment Body, in particular pursuant to information by the Commission in accordance with Article 25(3) of Regulation (EU) No 305/2011.

Z21741.18 8.05.06-12/18



European Technical Assessment ETA-08/0055 English translation prepared by DIBt

Page 3 of 14 | 16 May 2018

Specific Part

1 Technical description of the product

The Zeitform folded plate stair is a prefabricated stair system, which consists of steps, risers and wall ties.

The steps and risers are connected bending resistant by finger-shaped glued indenting. On the wall side stairs with more than 8 rises are equipped with wall ties, which are anchored in the staircase wall. Additional few stair types are equipped with a support.

The steps and risers are made of wood-based products, the wall ties and the fasteners are made of steel.

The product description is given in Annex A. The material values, dimensions and tolerances of the components of the stair not indicated in the annexes shall correspond to the values laid down in the technical documentation¹.

2 Specification of the intended use in accordance with the applicable European **Assessment Document**

The performances given in Section 3 are only valid if the stair is used in compliance with the specifications and conditions given in Annex B.

The verification and assessment methods on which this European Technical Assessment is based lead to the assumption of a working life of the stair of at least 50 years. The indications given on the working life cannot be interpreted as a guarantee given by the producer, but are to be regarded only as a means for choosing the right products in relation to the expected economically reasonable working life of the works.

Z21741.18 8.05.06-12/18

electronic copy of the eta by dibt: eta-08/0055

The technical documentation comprises all information of the manufacturer necessary for the production, installation and maintenance of the stair; these are in particular the structural analysis, design drawings and the manufacturer's installation instructions. The part to be treated confidentially is deposited with Deutsches Institut für Bautechnik and, as far as this is relevant to the tasks of the approved bodies involved in the procedure of the AVCP system, shall be handed over to the approved body.



European Technical Assessment ETA-08/0055

Page 4 of 14 | 16 May 2018

English translation prepared by DIBt

3 Performance of the product and references to the methods used for its assessment

3.1 Mechanical resistance and stability (BWR 1)

Essential characteristic	Performance
Load-bearing capacity of stair	See Annex C2
Load-bearing capacity of fixings	See technical documentation of this European Technical Assessment
Load/displacement behaviour	See Annex C2
Vibration behaviour	First natural frequency: $f_1 \ge 5$ Hz (inclusive a single mass of 100 kg) Deflection under a single load $F = 1$ kN: $w \le 5$ mm
Prevention of progressive collapse	Failure of individual components of the stair does not lead to a progressive collapse of the complete stair
Residual load-bearing capacity	Local material failure does not lead to an abrupt total loss of load-bearing capacity of the steps.
Long-term behaviour	Load-bearing capacity are ensured under an appropriate use and maintenance over the indicated working life
Resistance to earthquakes	No performance assessed
Durability against physical, chemical and biological agents	Adequate durability for the intended use under an appropriate use and maintenance

3.2 Safety in case of fire (BWR 2)

Essential characteristic	Performance	
Reaction to fire	See Annex A5	
Fire resistance	No performance assessed	

3.3 Hygiene, health and the environment (BWR 3)

Essential characteristic	Performance
Release of formaldehyde	Class E1
Release of pentachlorophenol	No pentachlorophenol treated materials are used
Radioactive emission	Not relevant

Z21741.18 8.05.06-12/18



European Technical Assessment ETA-08/0055

Page 5 of 14 | 16 May 2018

English translation prepared by DIBt

3.4 Safety in use (BWR 4)

Essential characteristic	Performance
Geometry	See Annex C1
Slipperiness	No performance assessed
Equipment of the stair for a safe use	No performance assessed
Safe breakage of components	No brittle failure of individual components
Impact resistance	No performance assessed

4 Assessment and verification of constancy of performance (AVCP) system applied, with reference to its legal base

In accordance with the European Assessment Document EAD No. 340006-00-0506 the applicable European legal act is: 1999/89/EC

The System to be applied is: 2+

In addition, with regard to reaction to fire for products covered by the European Assessment Document EAD No. 340006-00-0506 the applicable European legal act is: 2001/596/EC

The System to be applied is: 4

5 Technical details necessary for the implementation of the AVCP system, as provided for in the applicable European Assessment Document

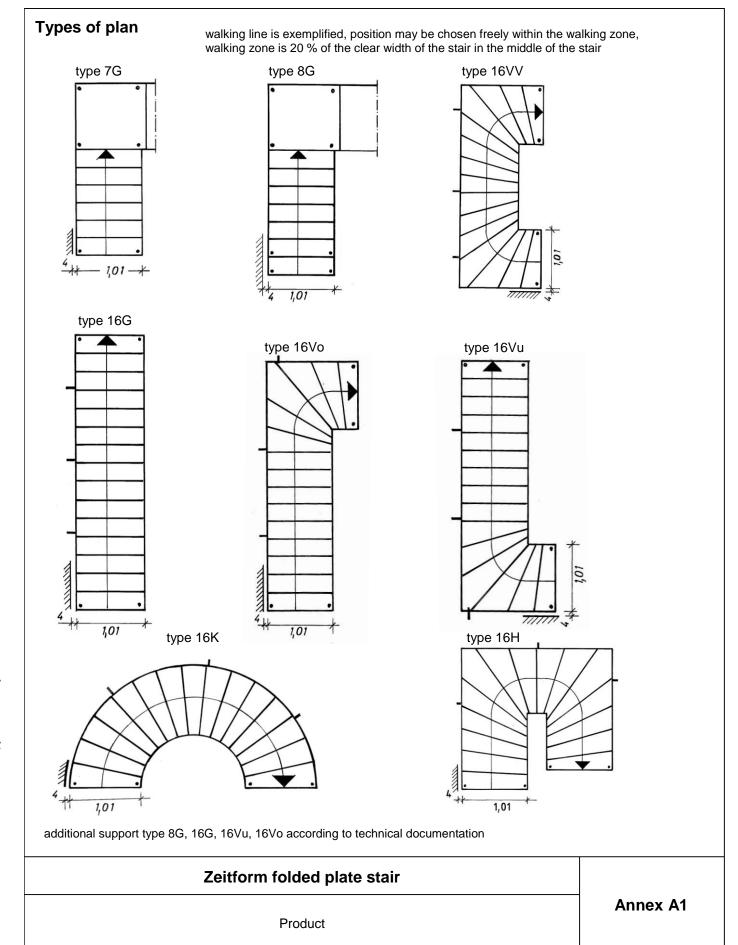
Technical details necessary for the implementation of the AVCP system are laid down in the control plan deposited at Deutsches Institut für Bautechnik.

Issued in Berlin on 16 May 2018 by Deutsches Institut für Bautechnik

BD Dipl.-Ing. Andreas Kummerow beglaubigt:
Head of Department Stiller

Z21741.18 8.05.06-12/18



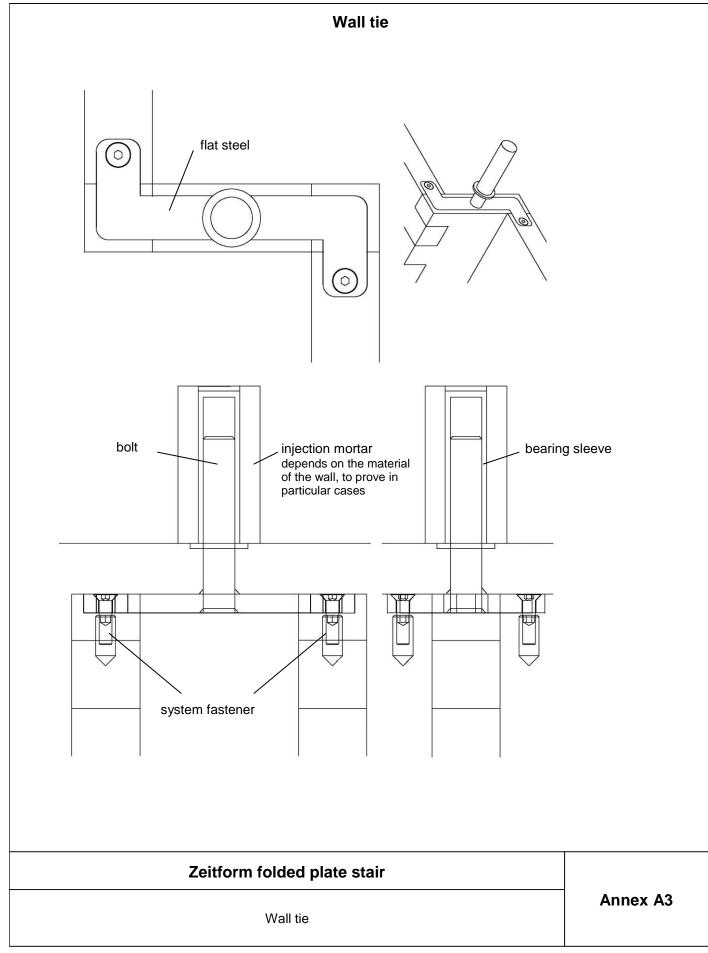


Step - riser - joint

Annex A2

electronic copy of the eta by dibt: eta-08/0055







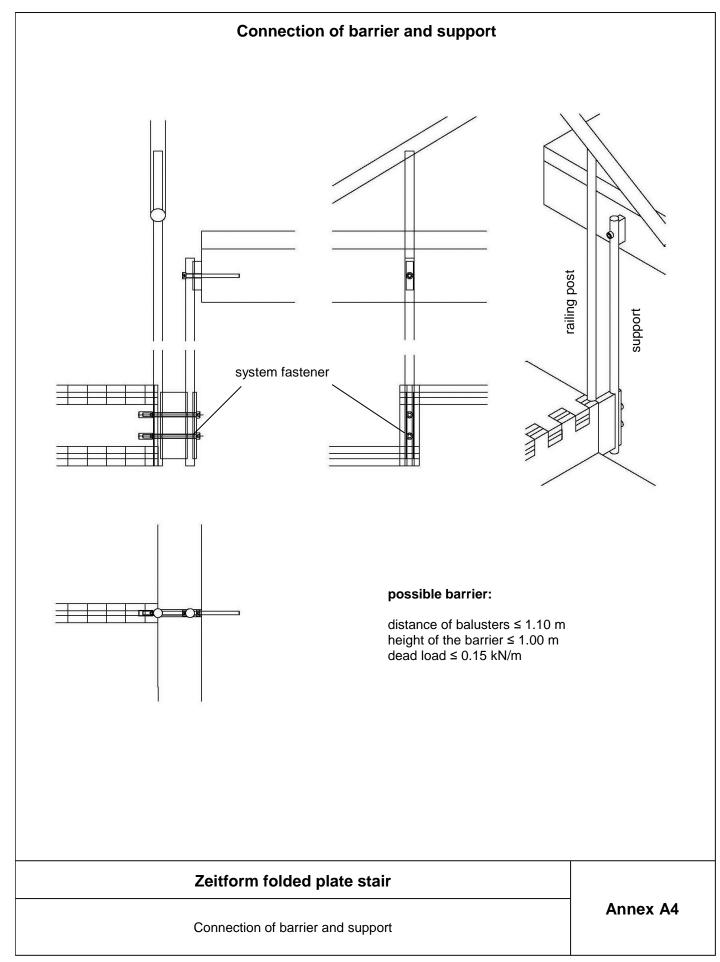






Table 1: Minimum dimensions of relevant stair components and reaction to fire

Component	Material 1)	Dimension		Value	Reaction to fire	
step	wood-based product I 2)	thickness	[mm]	54 ⁴⁾	E	
riser	wood-based product II 2)	thickness	[mm]	54 ⁴⁾	Е	
support	steel pipe	diameter / wall thickness	[mm]	25 / 2	A1	
system fastener	steel	_ 3)		_ 3)	A1	
wall tie	wall tie steel bolt	diameter	[mm]	25		
		embedment depth - wall	[mm]	80	A1	
wall tie - step - joint	flat steel	width / thickness	[mm]	35 / 15	A1	
bearing sleeve (wall tie)	plastics	diameter	[mm]	35	not relevant	

¹⁾ characteristic values of material according to technical documentation

Zeitform folded plate stair	
Minimum dimensions of relevant stair components and reaction to fire	Annex A5

wood-based product I = plywood with solid wood plates on both sides made of beech, oak, ash, maple wood-based product II = plywood with solid wood plates on both sides made of bamboo layer composition according to technical documentation

³⁾ characteristic values according to technical documentation

⁴⁾ additional support according to Annex 1 and technical documentation



Specification of intended use (Part 1)

Intended use:

- European Technical Assessment applies for a construction system.
- For the specific case of use the corresponding type of stair is manufactured within the context of the values defined in this European Technical Assessment.
- Values of this ETA apply to all types of stairs, the real dimensions follow in accordance with the relevant case of use.

Stair subject to:

Static and quasi static loads

Use conditions:

- Indoor stair
- Air temperatures between +5 °C and +30 °C
- Relative air humidity between 30% and 70%
- To the individual requirements handrail and barrier can be attached to the stair optionally. Conditions for possible handrail/barrier:

Dead load ≤ 0.15 kN/m

Height ≤ 1.00 m

Distance of baluster ≤ 1.10 m

Design:

- Design of the stair according to the annexes and the technical documentation of this European Technical Assessment.
- Fastening of the stair to the construction works according to the annexes and the technical documentation of this Technical European Assessment.
- Verification of the transmission of loads to the construction works by the civil engineer responsible for the construction works.
- Load bearing capacity at ultimate limit state:

$$q_k \cdot \gamma_Q \leq q_{Rk}/\gamma_M$$

 $Q_k \cdot \gamma_Q \leq Q_{Rk}/\gamma_M$
 $h_k \cdot \gamma_Q \cdot \psi_0 \leq h_{Rk}/\gamma_M$

with

q_{Rk}, Q_{Rk}, h_{Rk}: characteristic values of resistance; see Table 3

 $\gamma_{\rm M}$: recommended material partial safety factor; see Table 3

q_k, Q_k, h_k: characteristic values of imposed loads according to EN 1991-1-1:2002 + AC:2009

 γ_Q = 1.5: recommended partial safety factor, in absence of other national regulations ψ_0 = 0.7: recommended combination factor, in absence of other national regulations

 Maximum characteristic values of imposed loads under consideration of the partial factors mentioned above; see Table 5

Zeitform folded plate stair	
Specification of intended use (Part 1)	Annex B1





Specification of intended use (Part 2)

Installation:

- Installation by personal appropriately trained and authorized by the manufacturer by means of the technical documentation of this European Technical Assessment
- Installation only in the way as specified in the technical documentation of this European Technical Assessment
- Installation of timber components when moisture content of timber components is 8 \pm 2 %
- full glueing of the whole surface at the connections between steps and risers according to the process laid down in the technical documentation
- Sufficient support of the stair when assembling
- Installation of stair components without imposed deformations
- Installation of stair components without significant defects and cracks
- Replacing of stair components, which begin tearing when assembling
- Bolted connection are protected such that they will not be loosened by vibrations

Indication of the manufacturer:

- Ensure that all persons involved will be appropriately informed about the specific conditions according to sections 1 and 2 (including the annexes to which reference is being made as well as the not confidential parts of the technical documentation deposited to this European Technical Assessment)
- Packaging of timber components such that the wood moisture is 8 ± 2 % during transport and storage
- Instructions for use should provide information as to use, maintenance and repair of the stair. Including
 the information of avoidance of moisture penetration of the timber components and the information on
 the relationship between moisture content of timber components, air temperature and relative air
 humidity

Zeitform folded plate stair	
Specification of intended use (Part 2)	Annex B2



Table 2: Geometry

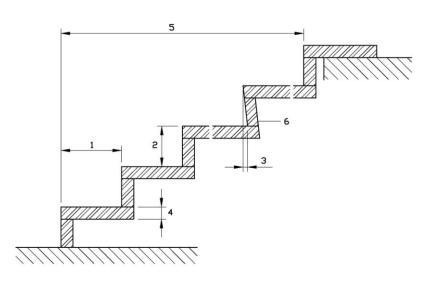
designation		dimension			
			minimum	maximum	
	step on walking line 1)	[mm]	210	300 ²⁾	
going	tapered step	[mm]	160 ^{2) 3)}	540 ^{2) 4)}	
rise of the sta	airs 1)	[mm]	140 ²⁾ 210		
pitch of the w	alking line 1)	[°]	21 45		
overlap of the	e steps	[mm]	0 20		
number of ris	number of rises		3	16	
	between stairs and wall	[mm]	- ⁵⁾	40 ⁶⁾	
openings	between consecutive steps	[mm]	_ 5)		
clear width o	f stairs	[mm]	500 1000		
minimum headroom		[mm]	_ 5)		
length of the	length of the flight		- ⁵⁾	4050 ⁷⁾	
thickness of steps		[mm]	54	- ⁵⁾	

⁾ values are constant within one flight

- 1 going
- 2 rise

electronic copy of the eta by dibt: eta-08/0055

- 3 overlap
- 4 thickness of steps
- 5 length of the flight
- 6 alternative riser



Zeitform folded plate stair	
Geometry of the stair	Annex C1

²⁾ tolerance between nominal value and actual value = \pm 5 mm

³⁾ inside of tapered step

⁴⁾ outside of tapered step

⁵⁾ not relevant

⁶⁾ in the area of the wall ties

⁷⁾ additional support according to Annex A1 and technical documentation



Table 3: Load-bearing capacity - Characteristic values of resistance

Type of loading	Characteristic values of resistance		γ _м 1)	
vertical variable uniformly distributed load	$q_{R,k}$	[kN/m²]	6.8	
vertical variable single load	$Q_{R,k}$	[kN]	4.5	1.5
horizontal variable uniformly distributed load on barrier	h _{R,k}	[kN/m]	0.8	

¹⁾ Recommended partial safety factor, in absence of other national regulations

Table 4: Deflections under loading

Deflection of the flight under uniformly distributed load					
uniformly distributed load	q _k	[kN/m²]	3.0		
length of the median line of the flight	L	[mm]	4050 ¹⁾		
deflection under load F _S related to the median line of the flight	w	[-]	≤ L/200		
Deflection of the step under single point load					
single load	Q _k	[kN]	2.0		
clear width of the stair	L	[mm]	1000		
deflection under load F _S related to the clear width of the stair	w	[-]	≤ L/200		

with additional support according to Annex A1 and technical documentation,

Table 5: Imposed loads

Type of loading	Imposed loads		
vertical variable uniformly distributed load	q	[kN/m²]	3.0
vertical variable single load	Q	[kN]	2.0
horizontal variable uniformly distributed load on barrier	h	[kN/m]	0.5

Zeitform folded plate stair	
Load-bearing capacity – Characteristic values of resistance, Deflections under loading, Imposed loads	Annex C2

L = reference length = distance between supports