



Approval body for construction products and types of construction

Bautechnisches Prüfamt

An institution established by the Federal and Laender Governments



European Technical Assessment

ETA-09/0007 of 29 May 2018

English translation prepared by DIBt - Original version in German language

General Part

Technical Assessment Body issuing the European Technical Assessment:

Trade name of the construction product

Product family to which the construction product belongs

Manufacturer

Manufacturing plant

This European Technical Assessment contains

This European Technical Assessment is issued in accordance with Regulation (EU) No 305/2011, on the basis of

Deutsches Institut für Bautechnik

"System Kohler" Stair

Prefabricated stair with steps and a load-bearing handrail made of solid wood for use as an indoor stair

Kohler Betriebsverpachtung Schulstraße 15 88436 Eberhardzell DEUTSCHLAND

Kohler Betriebsverpachtung

14 pages including 3 annexes which form an integral part of this assessment

EAD 340006-00-0506



European Technical Assessment ETA-09/0007

Page 2 of 14 | 29 May 2018

English translation prepared by DIBt

The European Technical Assessment is issued by the Technical Assessment Body in its official language. Translations of this European Technical Assessment in other languages shall fully correspond to the original issued document and shall be identified as such.

Communication of this European Technical Assessment, including transmission by electronic means, shall be in full. However, partial reproduction may only be made with the written consent of the issuing Technical Assessment Body. Any partial reproduction shall be identified as such.

This European Technical Assessment may be withdrawn by the issuing Technical Assessment Body, in particular pursuant to information by the Commission in accordance with Article 25(3) of Regulation (EU) No 305/2011.



European Technical Assessment ETA-09/0007 English translation prepared by DIBt

Page 3 of 14 | 29 May 2018

Specific Part

1 Technical description of the product

The "System Kohler" Stair is a prefabricated stair system, which consists of steps, a railing (consisting of handrail, posts and balusters), fasteners, load-bearing bolts and wall ties.

On the wall-free side the steps are connected with each other by a load-bearing bolt and via balusters with the load-bearing handrail. On the wall side each step is equipped with two wall ties which are anchored in the staircase wall. Alternatively, the staircase wall may also be replaced by a stringer or as on the wall-free side by a load-bearing handrail.

The steps, the handrail and the posts are made of solid wood, the balusters and distance sleeves are made of steel or solid wood and the fasteners, load-bearing bolts and wall ties are made of steel.

The product description is given in Annex A. The material values, dimensions and tolerances of the components of the stair not indicated in the annexes shall correspond to the values laid down in the technical documentation¹.

2 Specification of the intended use in accordance with the applicable European Assessment Document

The performances given in Section 3 are only valid if the stair is used in compliance with the specifications and conditions given in Annex B.

The verification and assessment methods on which this European Technical Assessment is based lead to the assumption of a working life of the stair of at least 50 years. The indications given on the working life cannot be interpreted as a guarantee given by the producer, but are to be regarded only as a means for choosing the right products in relation to the expected economically reasonable working life of the works.

The technical documentation comprises all information of the holder of this ETA necessary for the production, installation and maintenance of the stair; these are in particular the structural analysis, design drawings and the manufacturer's installation instructions. The part to be treated confidentially is deposited with Deutsches Institut für Bautechnik and, as far as this is relevant to the tasks of the approved bodies involved in the procedure of the AVCP system, shall be handed over to the approved body.



European Technical Assessment ETA-09/0007

Page 4 of 14 | 29 May 2018

English translation prepared by DIBt

3 Performance of the product and references to the methods used for its assessment

3.1 Mechanical resistance and stability (BWR 1)

Essential characteristic	Performance
Load-bearing capacity of stair	See Annex C2
Load-bearing capacity of fixings	See technical documentation of this European Technical Assessment
Load/displacement behaviour	See Annex C2
Vibration behaviour	First natural frequency: $f_1 \ge 5$ Hz (inclusive a single mass of 100 kg) Deflection under a single load F = 1 kN: $w \le 5$ mm
Prevention of progressive collapse	Failure of individual components of the stair does not lead to a progressive collapse of the complete stair
Residual load-bearing capacity	Local material failure does not lead to an abrupt total loss of load-bearing capacity of the steps.
Long-term behaviour	Load-bearing capacity are ensured under an appropriate use and maintenance over the indicated working life
Resistance to earthquakes	No performance assessed
Durability against physical, chemical and biological agents	Adequate durability for the intended use under an appropriate use and maintenance

3.2 Safety in case of fire (BWR 2)

Essential characteristic	Performance	
Reaction to fire	See Annex A5	
Fire resistance	No performance assessed	

3.3 Hygiene, health and the environment (BWR 3)

Essential characteristic	Performance
Release of formaldehyde	Wood adhesive does not contain formaldehyde
Release of pentachlorophenol	No pentachlorophenol treated materials are used
Radioactive emission	Not relevant





European Technical Assessment ETA-09/0007

Page 5 of 14 | 29 May 2018

English translation prepared by DIBt

3.4 Safety in use (BWR 4)

Essential characteristic	Performance
Geometry	See Annex C1
Slipperiness	No performance assessed
Equipment of the stair for a safe use	Barrier and handrail are components of the stair (see Annex C1)
	If only vertical balusters, arranged between step and handrail, used as fill-in elements, a climb ability for infants will not be supported
	Tactility and visibility: No performance assessed
Safe breakage of components	No brittle failure of individual components
Impact resistance	No performance assessed

4 Assessment and verification of constancy of performance (AVCP) system applied, with reference to its legal base

In accordance with the European Assessment Document EAD No. 340006-00-0506 the applicable European legal act is: 1999/89/EC

The System to be applied is: 2+

In addition, with regard to reaction to fire for products covered by the European Assessment Document EAD No. 340006-00-0506 the applicable European legal act is: 2001/596/EC

The System to be applied is: 4

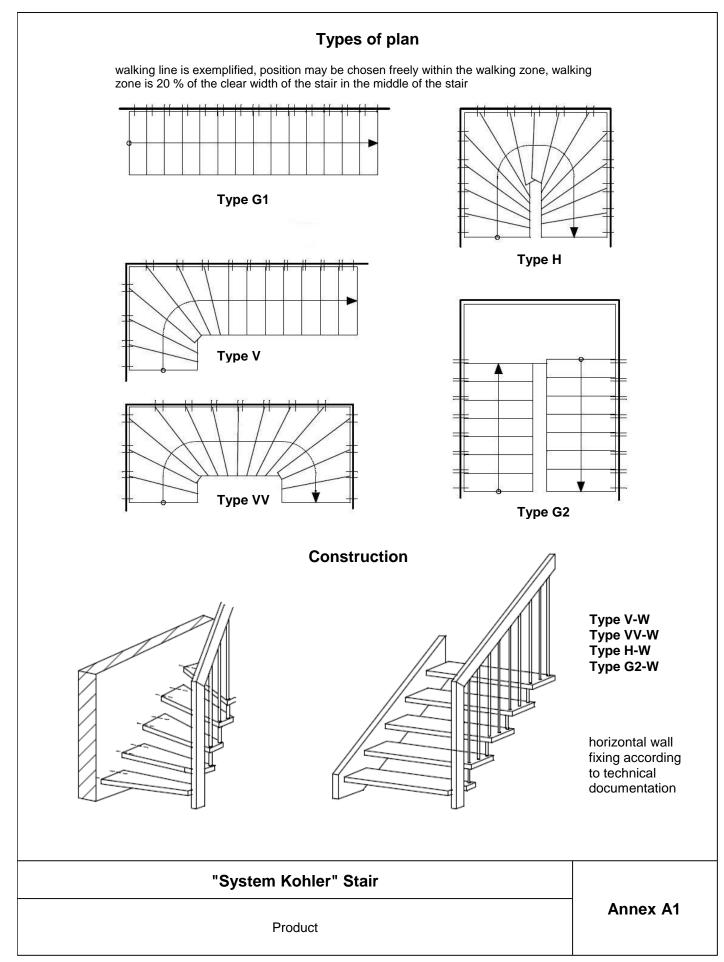
5 Technical details necessary for the implementation of the AVCP system, as provided for in the applicable European Assessment Document

Technical details necessary for the implementation of the AVCP system are laid down in the control plan deposited at Deutsches Institut für Bautechnik.

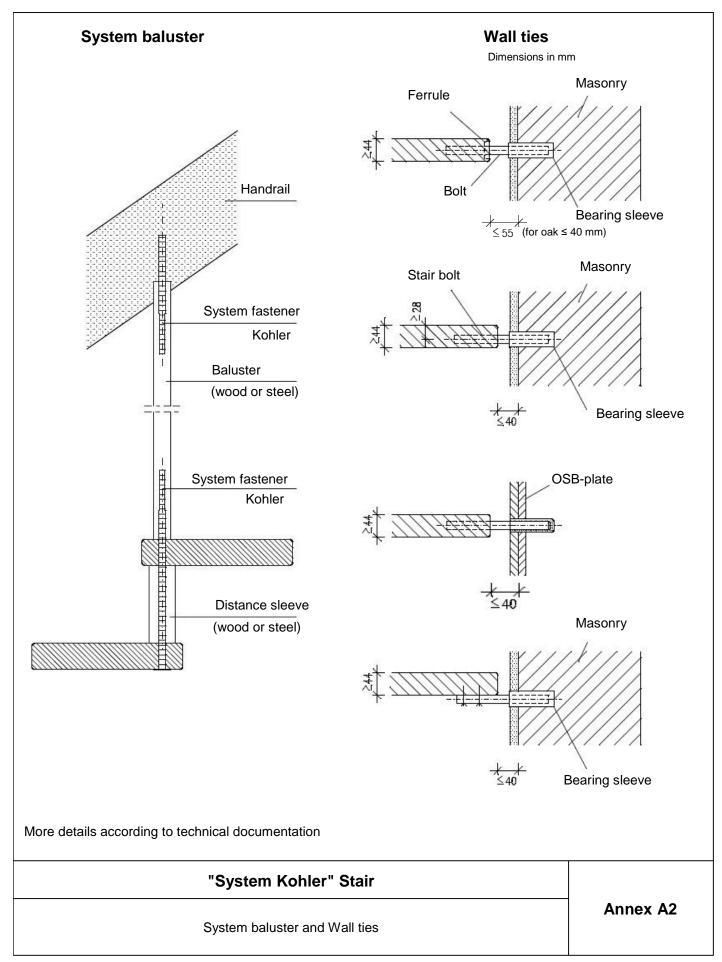
Issued in Berlin on 29 May 2018 by Deutsches Institut für Bautechnik

BD Dipl.-Ing. Andreas Kummerow beglaubigt:
Head of Department Stiller



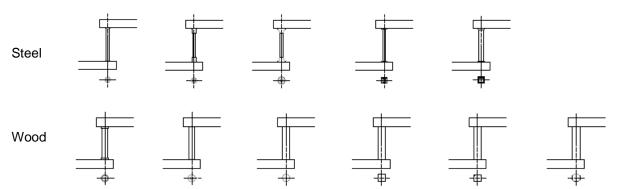




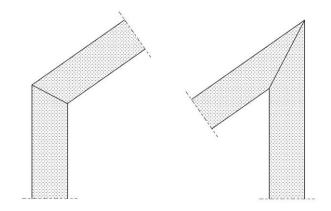




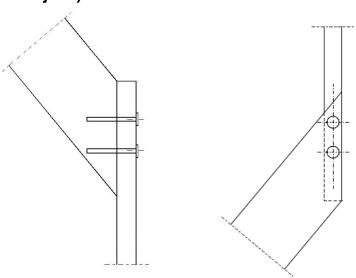
Load-bearing bolt / distance sleeve



Post - handrail - joint (finger jointed)



Handrail corner - joint (screw joint)

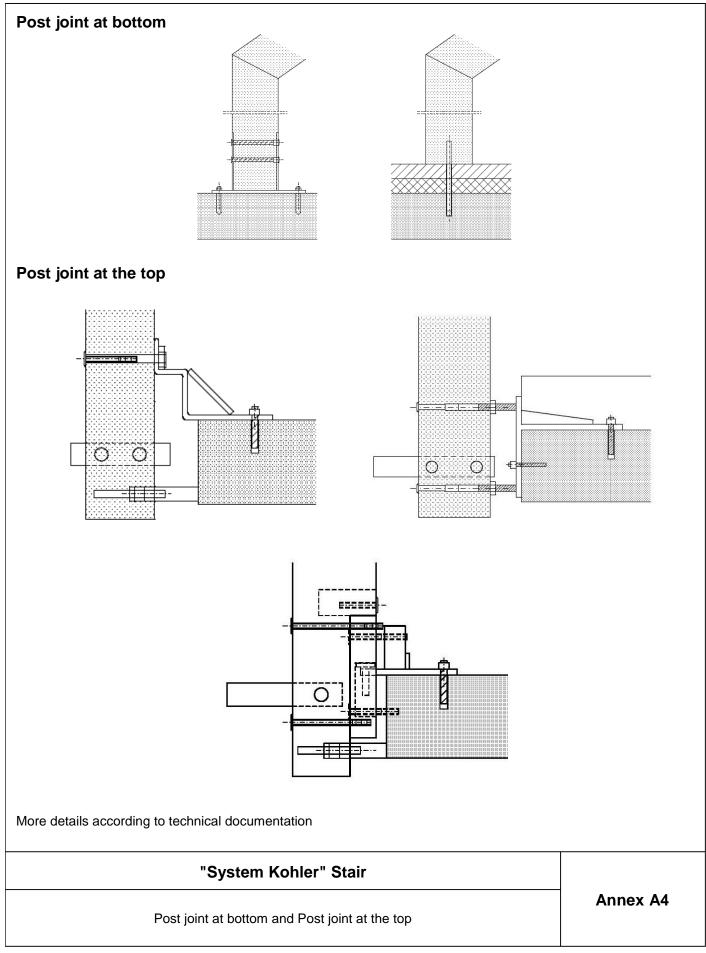


More details according to technical documentation

"System Kohler" Stair	
Load-bearing bolt, post handrail - joint Handrail corner - joint	Annex A3

English translation prepared by DIBt





Z33034.18



Table 1: Components of stair: Minimum dimensions and materials

Comp	Component of stair Material 1) Dimension		Value	Reaction to fire			
	Step	Solid wood ²⁾	Thickness	[mm]	44	D-s2, d0	
Upper flange	Straight flights with more than 8 rises	Solid wood ²⁾	Height / width	[mm]	176 / 44 ³⁾		
of the railing (handrail), post	Straight flights with 8 rises as maximum	Solid wood ²⁾	Height / width	[mm]	116 / 44	D-s2, d0	
ροσι	Other flights	Solid wood 2)	Height / width	[mm]	136 / 44		
		Solid wood 2)	Diameter	[mm]	29,5	D-s2, d0	
	Baluster		Diameter / wall thickness	[mm]	16 / 1	A1	
Load-bearing	bolt / system fastener	Steel	Diameter	[mm]	10	A1	
		Solid wood 2)	Diameter	[mm]	40 (29,5) 4)	D-s2, d0	
Distance slee	Distance sleeve (load-bearing bolt)		Diameter / wall thickness	[mm]	16 / 1	A1	
			Diameter	[mm]	15,8		
Wall tie		Round steel	Embedment depth wall	[mm]	71 (42) ⁵⁾	A1	
			Embedment depth step	[mm]	82		
Bearing	sleeve (wall tie)	Plastics	Diameter	[mm]	35	not relevant	
1	Wall string	Solid wood 2)	Height / width	[mm]	346 / 44	D-s2, d0	

¹⁾ Characteristic values of material according to technical documentation

	1
"System Kohler" Stair	
Components of stair: minimum dimensions and reaction to fire	Annex A5

²⁾ Only hardwood of the following species: Beech, Ash, Nut tree, Amazakoué, Oak

⁴⁾ Handrail is horizontal fixed in height of the floor slab

With washer diameter 40 mm (plastics) or 39 mm (steel), see technical documentation

Embedment depth according to technical documentation depending on the wall material





Specification of intended use (Part 1)

Intended use:

- European Technical Assessment applies for a construction system.
- For the specific case of use the corresponding type of stair is manufactured within the context of the values defined in this European Technical Assessment.
- Values of this ETA apply to all types of stairs, the real dimensions follow in accordance with the relevant case of use.

Stair subject to:

Static and quasi static loads

Use conditions:

- Indoor stair
- Air temperatures between +5 °C and +30 °C
- Relative air humidity between 30% and 70%

Design:

- Design of the stair according to the annexes and the technical documentation of this European Technical Assessment.
- Fastening of the stair to the construction works according to the annexes and the technical documentation of this Technical European Assessment.
- Verification of the transmission of loads to the construction works by the civil engineer responsible for the construction works.
- Load bearing capacity at ultimate limit state:

$$q_k \cdot \gamma_Q \leq q_{Rk}/\gamma_M$$

 $Q_k \cdot \gamma_Q \leq Q_{Rk}/\gamma_M$
 $h_k \cdot \gamma_Q \cdot \psi_0 \leq h_{Rk}/\gamma_M$

with

q_{Rk}, Q_{Rk}, h_{Rk}: characteristic values of resistance; see Table 3

 $\gamma_{\rm M}$: recommended material partial safety factor; see Table 3

q_k, Q_k, h_k: characteristic values of imposed loads according to EN 1991-1-1:2002 + AC:2009

 γ_Q = 1.5: recommended partial safety factor, in absence of other national regulations ψ_0 = 0.7: recommended combination factor, in absence of other national regulations

 Maximum characteristic values of imposed loads under consideration of the partial factors mentioned above; see Table 5

"System Kohler" Stair

Annex B1

Specification of intended use (Part 1)



Specification of intended use (Part 2)

Installation:

electronic copy of the eta by dibt: eta-09/0007

- Installation by personal appropriately trained and authorized by the manufacturer by means of the technical documentation of this European Technical Assessment
- Installation only in the way as specified in the technical documentation of this European Technical Assessment
- Installation of timber components when moisture content of timber components is $8 \pm 2 \%$
- Sufficient support of the stair when assembling
- Installation of stair components without imposed deformations
- Installation of stair components without significant defects and cracks
- · Replacing of stair components, which begin tearing when assembling
- Bolted connection are protected such that they will not be loosened by vibrations

Indication of the manufacturer:

- Ensure that all persons involved will be appropriately informed about the specific conditions according to sections 1 and 2 (including the annexes to which reference is being made as well as the not confidential parts of the technical documentation deposited to this European Technical Assessment)
- Packaging of timber components such that the wood moisture is 8 ± 2 % during transport and storage
- Instructions for use should provide information as to use, maintenance and repair of the stair. Including the information of avoidance of moisture penetration of the timber components and of retightens the bolting of the load-bearing bolts and connections according to Annexes A2 to A4 after the first heating season

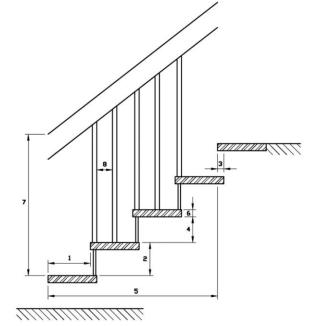
"System Kohler" Stair	
Specification of intended use (Part 2)	Annex B2



Tabelle 2: Geometry

Designation			Dimension		
		Minimum	Maximum		
Caina	step on walking line 1)	[mm]	210	370 ²⁾	
Going	tapered step	[mm]	60 ^{2) 3)}	540 ^{2) 4)}	
Rise of the stairs	1)	[mm]	140 ²⁾	210	
Pitch of the walki	ng line 1)	[°]	21	45	
Overlap of	wall side	[mm]	30	- ⁵⁾	
steps	wall-free side	[mm]	60	- ⁵⁾	
Number of rises		[-]	3	15	
	between barrier and other parts of the stair	[mm]	0	0	
Openings	between stairs and wall	[mm]	_ 5)	- ⁷⁾	
	between consecutive steps	[mm]	- ⁵⁾	166	
	between balusters	[mm]	40	140	
Clear width of sta	airs	[mm]	500 1000		
Minimum headro	om	[mm]	_ 5)		
Length of the flig	ht	[mm]	_ 5)	3920	
Thickness of steps		[mm]	44	- ⁵⁾	
Height of baluster / handrail		[mm]	850	1000	
	width	[mm]	44	60	
Handrail	height	[mm]	116 ⁶⁾	- ⁵⁾	
	clear distance to adjacent components	[mm]	50	- ⁵⁾	

- 1) Values are constant within one flight
- Tolerance between nominal value and actual value = \pm 5 mm
- 3) Wall-free side of tapered step
- 4) Wall side of tapered step
- 5) Not relevant
- 6) See Table 2
- 7) See Annex 2
- 1 Going
- 2 Rise
- 3 Overlap
- 4 Opening between consecutive steps
- 5 Length of the flight
- 6 Thickness of steps
- 7 Height of the railing / barrier
- 8 Opening between balusters



"System Kohler" Stair

Geometry of the stair

Annex C1

electronic copy of the eta by dibt: eta-09/0007



Table 3: Load-bearing capacity - Characteristic values of resistance

Type of loading	Characteristic values of resistance		γ _м 1)	
vertical variable uniformly distributed load	q_{Rk}	[kN/m²]	6.8	
vertical variable single load	Q_{Rk}	[kN]	4.5	1.5
horizontal variable uniformly distributed load on barrier	h _{Rk}	[kN/m]	0.8	

Recommended partial safety factor, in absence of other national regulations

Table 4: Deflections under loading

Deflection of the flight under uniformly distributed load				
uniformly distributed load	q _k	[kN/m²]	3.5	
length of the median line of the flight	L	[mm]	3920	
deflection under load F _S related to the median line of the flight	w	[-]	≤ L/200	
Deflection of the step under single point load				
single load	Q _k	[kN]	2.0	
clear width of the stair	L	[mm]	1000	
deflection under load F _S related to the clear width of the stair	w	[-]	≤ L/200	

Table 5: Imposed loads

Type of loading	Imposed loads		
vertical variable uniformly distributed load	q	[kN/m²]	3.0
vertical variable single load	Q	[kN]	2.0
horizontal variable uniformly distributed load on barrier	h	[kN/m]	0.5

"System Kohler" Stair	Annex C2
Load-bearing capacity – Characteristic values of resistance, Deflections under loading, Imposed loads	