



Approval body for construction products and types of construction

Bautechnisches Prüfamt

An institution established by the Federal and Laender Governments



European Technical Assessment

ETA-10/0460 of 21 June 2018

English translation prepared by DIBt - Original version in German language

General Part

Technical Assessment Body issuing the European Technical Assessment:

Trade name of the construction product

Product family to which the construction product belongs

Manufacturer

Manufacturing plant

This European Technical Assessment contains

This European Technical Assessment is issued in accordance with Regulation (EU) No 305/2011, on the basis of

Deutsches Institut für Bautechnik

fischer termoz LO 8

Nailed-in plastic anchor for fixing of external thermal insulation composite systems with rendering in concrete and masonry

fischerwerke GmbH & Co. KG Klaus-Fischer-Straße 1 72178 Waldachtal DEUTSCHLAND

fischerwerke

11 pages including 3 annexes which form an integral part of this assessment

EAD 330196-01-0604



European Technical Assessment ETA-10/0460

Page 2 of 11 | 21 June 2018

English translation prepared by DIBt

The European Technical Assessment is issued by the Technical Assessment Body in its official language. Translations of this European Technical Assessment in other languages shall fully correspond to the original issued document and shall be identified as such.

Communication of this European Technical Assessment, including transmission by electronic means, shall be in full. However, partial reproduction may only be made with the written consent of the issuing Technical Assessment Body. Any partial reproduction shall be identified as such.

This European Technical Assessment may be withdrawn by the issuing Technical Assessment Body, in particular pursuant to information by the Commission in accordance with Article 25(3) of Regulation (EU) No 305/2011.

Z25594.18 8.06.04-93/18



European Technical Assessment ETA-10/0460

Page 3 of 11 | 21 June 2018

English translation prepared by DIBt

Specific Part

1 Technical description of the product

The fischer nailed-in anchor termoz LO 8 consists of a plastic sleeve made of virgin polypropylene, a plate and an accompanying specific nail made of glass fibre reinforced polyamide (virgin material).

The anchor may in addition be combined with the slip-on plates DT 90, DT 110 and DT 140.

An illustration and the description of the product are given in Annex A.

2 Specification of the intended use in accordance with the applicable European Assessment Document

The performances given in Section 3 are only valid if the anchor is used in compliance with the specifications and conditions given in Annex B.

The verification and assessment methods on which this European Technical Assessment is based lead to the assumption of a working life of the anchor of at least 25 years. The indications given on the working life cannot be interpreted as a guarantee given by the producer, but are to be regarded only as a means for choosing the right products in relation to the expected economically reasonable working life of the works.

3 Performance of the product and references to the methods used for its assessment

3.1 Safety and accessibility in use (BWR 4)

Essential characteristic	Performance
Characteristic tension resistance	See Annex C 1
Edge distances and spacing	See Annex B 2
Plate stiffness	See Annex C 1
Displacements	See Annex C 1

3.2 Energy economy and heat retention (BWR 6)

Essential characteristic	Performance
Point thermal transmittance	See Annex C 1

Assessment and verification of constancy of performance (AVCP) system applied, with reference to its legal base

In accordance with EAD No. 330196-01-0604, the applicable European legal act is: [97/463/EC].

The system to be applied is: 2+

Z25594.18 8.06.04-93/18





European Technical Assessment ETA-10/0460

Page 4 of 11 | 21 June 2018

English translation prepared by DIBt

5 Technical details necessary for the implementation of the AVCP system, as provided for in the applicable EAD

Technical details necessary for the implementation of the AVCP system are laid down in the control plan deposited with Deutsches Institut für Bautechnik.

Issued in Berlin on 21 June 2018 by Deutsches Institut für Bautechnik

Dr.-Ing. Lars Eckfeldt beglaubigt:
p. p. Head of Department Ziegler

Z25594.18 8.06.04-93/18



External Thermal Insulation Composite System (ETICS) Base Material hnom tool h1 h1

Legend

 h_{nom} = Overall plastic anchor embedment depth in the base material

h₁ = Depth of drilled hole to deepest point

h = Thickness of base material (wall)

h_D = Thickness of insulation material

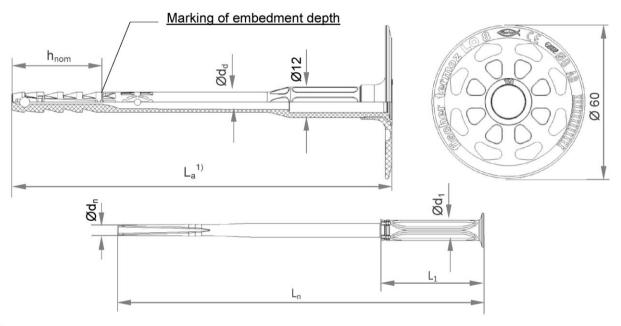
t_{tol} = Thickness of equalizing layer or non-load bearing coating

Figures not to scale

Froduct description Installed anchor



Single parts: termoz LO 8



1) Various length of the anchors are permissible:

L_a = L_n (length of accompanying specific nail) + 5 mm

Determination of maximum thickness of insulation: $h_D = L_a - h_{nom} - t_{tol}$

e.g. termoz LO 8x150:

 $L_a = 148 \text{ mm}, h_{nom} = 35 \text{ mm}, t_{tol} = 10 \text{ mm}$ $h_D = 148 - 35 - 10 \approx 100 \text{ mm}$

Table A2.1: Marking

Anchor type and Marking

Anchor Type	termoz LO 8			
Anchor plate diameter	Ø 60 mm			
Works symbol	or or blank			
Size of anchor	Ø 8 mm			
Length of anchor	L _a			
Example	fischer (optional) termoz LO 8 or or blank CE (optional) (optional) AB (optional) XXXXX= additional marking possible			

Figures not to scale

fischer termoz LO 8

Product description

Annex A 2

English translation prepared by DIBt

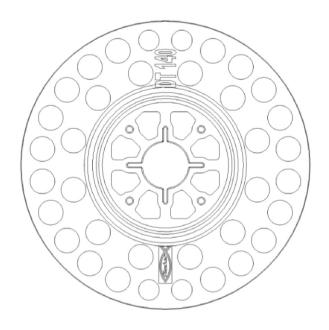


Table A3.1: Dime	ensions						
Anchor Type		Anchor	Sleeve		Accon	npanying speci	fic nail
	Ø d _d	h _{nom}	$L_{a,min}$	L _{a,max}	Ø d _n	L ₁	Ø d₁
	[mm]						
termoz LO 8	8	35	110	230	4,4	40	8

Table A3.2: Materials

Designation	Material
Anchor sleeve	PP (virgin material), colour: grey
Anchor plate	PA6, GF 30 or PA6, GF 35, Colour: grey, orange, red, green, yellow, blue
Special nail	PA6, GF (virgin material), colour: nature

slip-on plate combined with termoz LO 8



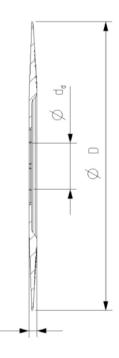


Table A3.3: Slip-on plate, diameters and material

Slip-on plate	ØD	Ø d _d	d	Material
		[mm]		
DT 90 / 110 / 140	90 / 110 / 140	22,5	3,9	PA6 GF

Figures not to scale

fischer termoz LO 8	
Product description Dimensions, Material, Slip-on plate combined with termoz LO 8	Annex A 3



Specifications of intended use

Anchorages subject to:

• The anchor may only be used for transmission of wind suction loads and shall not be used for the transmission of dead loads of the external thermal insulation composite system (ETICS).

Base materials:

- Normal weight concrete (use category A), according to Annex C 1.
- Solid masonry (use category B), according to Annex C 1.
- For other base materials of the use categories A or B, characteristic resistance of the anchor may be determined by job site tests acc. to EOTA Technical Report TR 051 Edition December 2016.

Temperature Range:

• 0°C to +40°C (max. short term temperature +40°C and max. long term temperature +24°C).

Design:

- The anchorages are designed under the responsibility of an engineer experienced in anchorages and masonry work with the partial safety factors $\gamma_{\rm M}$ = 2,0 and $\gamma_{\rm F}$ = 1,5, if there are no other national regulations.
- Verifiable calculation notes and drawings are prepared taking account of the loads to be anchored. The position of the anchors is indicated on the design drawings.
- · Fasteners are only to be used for multiple fixings of ETICS.

Installation:

- · Drillmethod according to Annex C 1.
- Anchor installation carried out by appropriately qualified personnel and under the supervision of the person responsible for technical matters on the site.
- Installation temperature from 0°C to +40°C
- Exposure to UV due to solar radiation of the anchor not protected by rendering ≤ 6 weeks.

fischer termoz LO 8

Intended use
Specification

Annex B 1

English translation prepared by DIBt

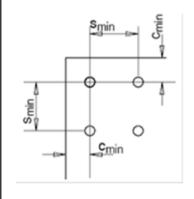


Table B2.1: Installation parameters				
Anchor type				termoz LO 8
Drill hole diameter	d_0	=		8
Cutting diameter of drill bit	d_cut	\leq	[mm]	8,45
Depth of drilled hole to deepest point	h ₁	≥	[mm]	45
Overall plastic anchor embedment depth in the base material	h_{nom}	≥		35

Table B2.2: Minimum thickness, distance and spacing

Anchor type		termoz LO 8
Minimum thickness of member	h _{min}	100
Minimum spacing	$s_{min} = [mm]$	100
Minimum edge distance	C _{min}	100

Scheme of distance and spacing

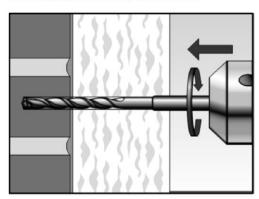


Figures not to scale

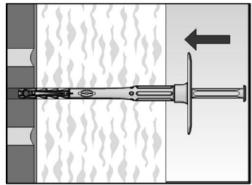
fischer termoz LO 8	
Intended use Installation parameters, minimum thickness, distances and spacing	Annex B 2



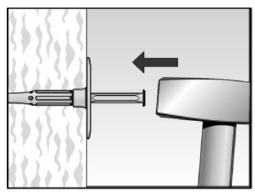
Installation instructions:



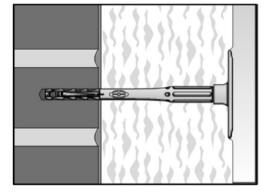
1. Drill the bore hole by the parameters acc. to Table B2.1 and the corresponding drilling method acc. to Annex C 1.



2. Insert anchor manually.



3. Set anchor by hammer blows. The bottom side of the plate must be flush with the ETICS.



4. Correctly installed anchor.

Figures not to scale

fischer termoz LO 8

Intended use Installation instruction Annex B 3



Table C1.1: Characteristic tension resistance N_{Rk} for a single anchor						
Base material	Use cat.	Bulk density P [kg/dm³]	Min. comp- ressive strength f _b [N/mm ²]	Remarks	Drill ¹⁾ method	Characteristic resistance N _{Rk} [kN]
Normal weight concrete ≥ C12/15 – C50/60 acc. to EN 206-1:2000	А				н	0,5
Clay bricks Mz , acc. to EN 771-1:2011	В	≥ 2,0	12	Cross section reduced up to 15%	н	0,6
Calcium silicate solid bricks KS , acc. to EN 771-2:2011	В	≥ 1,8	12	by perforation vertically to the resting area	н	0,6

¹⁾ H = Hammer drilling

Table C1.2: Point thermal transmittance acc. to EOTA Technical Report TR 025: 2016-05

Anchor type	Thickness of insulation material h _D [mm]	Point thermal transmittance χ [W/K]
termoz LO 8	60 - 180	0,000

Table C1.3: Plate stiffness acc. to EOTA Technical Report TR 026: 2016-05

Anchor type	Diameter of the anchor plate [mm]	Load resistance of the anchor plate [kN]	Plate stiffness [kN/mm]
termoz LO 8	60	1,6	0,4

Table C1.4: Displacements of the termoz LO 8

Base material	Tension load F [kN]	Displacements δ [mm]
Concrete C12/15 – C50/60 (EN 206-1:2000)	0,15	0,2
Clay bricks, Mz (EN 771-1:2011)	0,20	0,2
Calcium silicate solid bricks, KS (EN 771-2:2011)	0,20	0,3

fischer termoz LO 8	
Performance Characteristic tension resistance, point thermal transmittance, plate stiffness, displacements	Annex C 1