



Approval body for construction products and types of construction

Bautechnisches Prüfamt

An institution established by the Federal and Laender Governments



European Technical Assessment

ETA-11/0092 of 7 June 2018

English translation prepared by DIBt - Original version in German language

General Part

Technical Assessment Body issuing the Deutsches Institut für Bautechnik **European Technical Assessment:** Trade name of the construction product Meckel & Weyel GF - stone stair Product family Load-bearing bolt stair with steps made of natural stone or to which the construction product belongs artificial stone for use as an indoor stair in buildings Manufacturer MARMORTREPPEN S.r.I. Località Camporeggio 37010 RIVOLI VERONESE (VERONA) ITALIEN Plant 1 to 3 Manufacturing plant This European Technical Assessment 15 pages including 3 annexes which form an integral part contains of this assessment EAD 340006-00-0506 This European Technical Assessment is issued in accordance with Regulation (EU) No 305/2011, on the basis of

Deutsches Institut für Bautechnik Kolonnenstraße 30 B | 10829 Berlin | GERMANY | Phone: +49 30 78730-0 | Fax: +49 30 78730-320 | Email: dibt@dibt.de | www.dibt.de



European Technical Assessment ETA-11/0092 English translation prepared by DIBt

Page 2 of 15 | 7 June 2018

The European Technical Assessment is issued by the Technical Assessment Body in its official language. Translations of this European Technical Assessment in other languages shall fully correspond to the original issued document and shall be identified as such.

Communication of this European Technical Assessment, including transmission by electronic means, shall be in full. However, partial reproduction may only be made with the written consent of the issuing Technical Assessment Body. Any partial reproduction shall be identified as such.

This European Technical Assessment may be withdrawn by the issuing Technical Assessment Body, in particular pursuant to information by the Commission in accordance with Article 25(3) of Regulation (EU) No 305/2011.



Page 3 of 15 | 7 June 2018

European Technical Assessment ETA-11/0092 English translation prepared by DIBt

Specific Part

1 Technical description of the product

The load-bearing bolt stair Meckel & Weyel GF stone stair is a prefabricated stair system which consists of steps made of natural stone or artificial stone (cement bonded or reaction resin bonded), load-bearing bolts and wall ties.

The steps consist of two plates that are glued together by an intermediate GFK-layer.

On the wall side and on the wall-free side the steps of the WF2-stair are connected with each other by one load-bearing bolt per side. On the wall side each step is equipped with one wall tie, which is anchored in the staircase wall. In the area of openings in the wall alternatively a construction with fixed load-bearing bolts and strengthened wall ties at the beginning and at the end or a steel beam (wall-replacement-beam according to Annex A3) can be used.

The steps of the WE1-stair are connected with each other by a load-bearing bolt on the wallfree side. On the wall side the steps are embedded in the wall.

The product description is given in Annex A. The material values, dimensions and tolerances of the components of the stair not indicated in the annexes shall correspond to the values laid down in the technical documentation¹.

2 Specification of the intended use in accordance with the applicable European Assessment Document

The performances given in Section 3 are only valid if the stair is used in compliance with the specifications and conditions given in Annex B.

The verification and assessment methods on which this European Technical Assessment is based lead to the assumption of a working life of the stair of at least 50 years. The indications given on the working life cannot be interpreted as a guarantee given by the producer, but are to be regarded only as a means for choosing the right products in relation to the expected economically reasonable working life of the works.

The technical documentation comprises all information of the holder of this ETA necessary for the production, installation and maintenance of the stair; these are in particular the structural analysis, design drawings and the manufacturer's installation instructions. The part to be treated confidentially is deposited with Deutsches Institut für Bautechnik and, as far as this is relevant to the tasks of the approved bodies involved in the procedure of the AVCP system, shall be handed over to the approved body.

1



European Technical Assessment

ETA-11/0092

Page 4 of 15 | 7 June 2018

English translation prepared by DIBt

3 Performance of the product and references to the methods used for its assessment

3.1 Mechanical resistance and stability (BWR 1)

Essential characteristic	Performance
Load-bearing capacity of stair	See Annex C3
Load-bearing capacity of fixings	See technical documentation of this European Technical Assessment
Load/displacement behaviour	See Annex C3
Vibration behaviour	First natural frequency: $f_1 \ge 5$ Hz (inclusive a single mass of 100 kg) Deflection under a single load F = 1 kN: $w \le 5$ mm
Prevention of progressive collapse	Failure of individual components of the stair does not lead to a progressive collapse of the complete stair
Residual load-bearing capacity	Local material failure does not lead to an abrupt total loss of load-bearing capacity of the steps.
Long-term behaviour	Load-bearing capacity are ensured under an appropriate use and maintenance over the indicated working life
Resistance to earthquakes	No performance assessed
Durability against physical, chemical and biological agents	Adequate durability for the intended use under an appropriate use and maintenance

3.2 Safety in case of fire (BWR 2)

	Essential characteristic	Performance		
Reaction to fire		See Annex A5		
	Fire resistance	No performance assessed		

3.3 Hygiene, health and the environment (BWR 3)

Essential characteristic	Performance
Release of formaldehyde	Not relevant
Release of pentachlorophenol	Not relevant
Radioactive emission	No performance assessed



European Technical Assessment

ETA-11/0092

Page 5 of 15 | 7 June 2018

English translation prepared by DIBt

3.4 Safety in use (BWR 4)

Essential characteristic	Performance			
Geometry	See Annex C1			
Slipperiness	No performance assessed			
Equipment of the stair for a safe use	No performance assessed			
Safe breakage of components	No brittle failure of individual components			
Impact resistance	Verified for steps made of natural stone or artificial stone up to a fall height of a steel weight (50 kg) of 200 mm			

4 Assessment and verification of constancy of performance (AVCP) system applied, with reference to its legal base

In accordance with the European Assessment Document EAD No. 340006-00-0506 the applicable European legal act is: 1999/89/EC

The System to be applied is: 2+

In addition, with regard to reaction to fire for products covered by the European Assessment Document EAD No. 340006-00-0506 the applicable European legal act is: 2001/596/EC The System to be applied is: 4

5 Technical details necessary for the implementation of the AVCP system, as provided for in the applicable European Assessment Document

Technical details necessary for the implementation of the AVCP system are laid down in the control plan deposited at Deutsches Institut für Bautechnik.

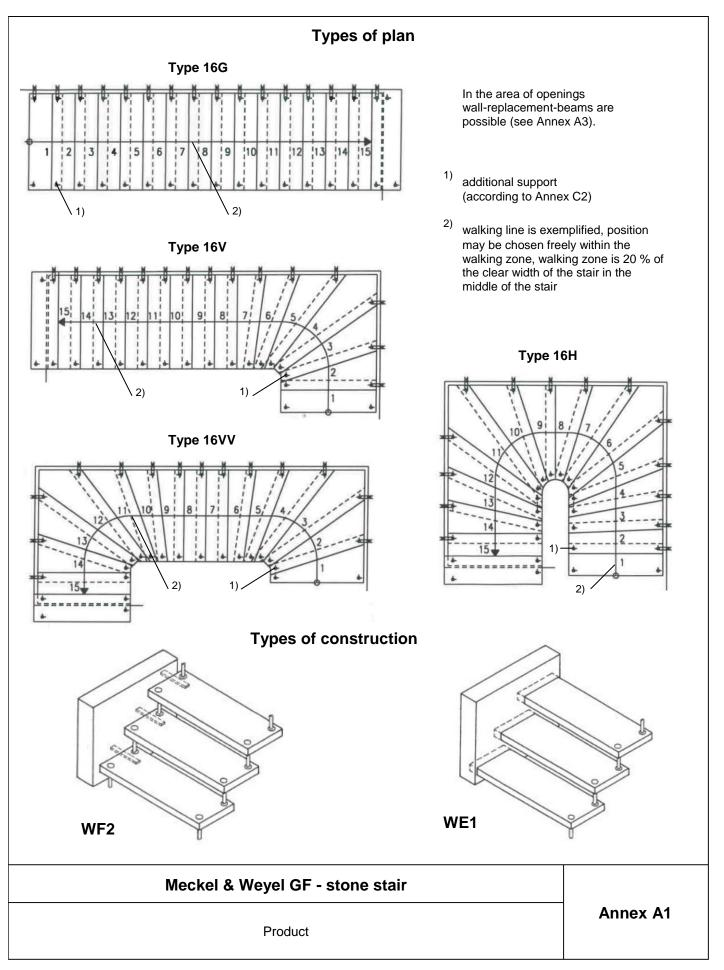
Issued in Berlin on 7 June 2018 by Deutsches Institut für Bautechnik

Dr.-Ing. Lars Eckfeldt p. p. Head of Department *beglaubigt:* Stiller

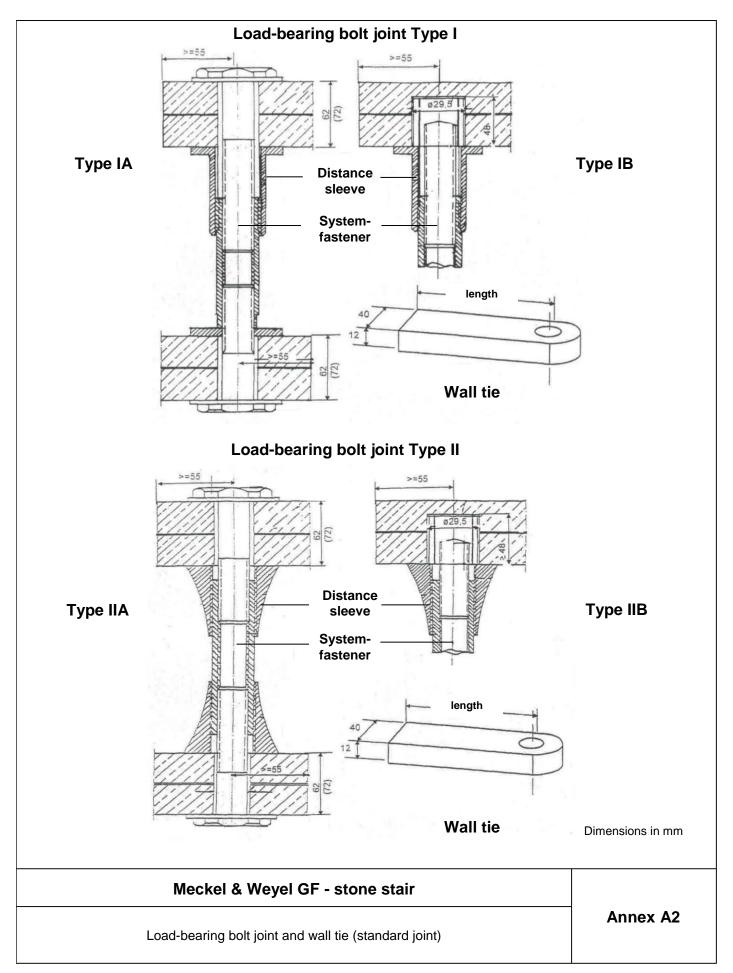
Page 6 of European Technical Assessment ETA-11/0092 of 7 June 2018

English translation prepared by DIBt





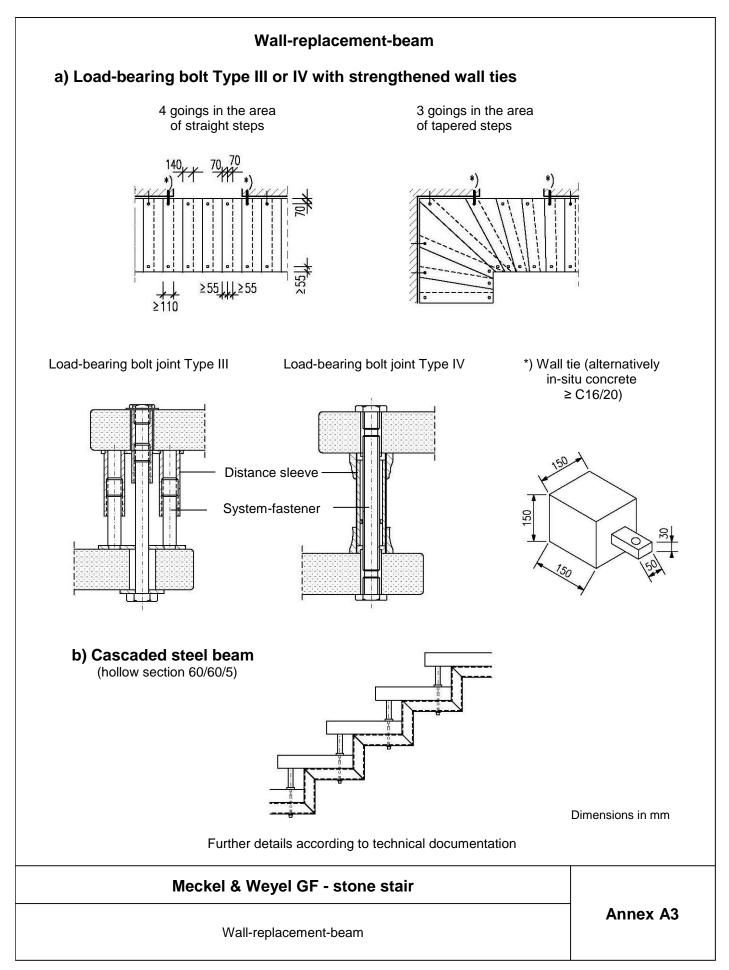




Page 8 of European Technical Assessment ETA-11/0092 of 7 June 2018

English translation prepared by DIBt







component of stair	material	characteristic values (minimum values)				
components made of natural stone		E _{0,mean}	G _{mean}	f _{m,k}	f _{v,k}	γм ¹⁾
components made o	or natural stone	[N/mm ²]	[N/mm²]	[N/mm²]	[N/mm²]	[-]
	resistance class I			6.90	6.25	
	resistance class II			7.50	7.50	
	resistance class III	20000	10000	8.75	8.75	4.0
steps	resistance class IV	30000	10000	10.00	10.00	1.8
	resistance class V	-		11.25	11.25	
	resistance class VI	-		12.50	12.50	
components made of rea	action resin bonded	E _{0,mean}	G _{mean}	f _{m,k}	f _{v,k}	γм ¹⁾
artificial s		[N/mm ²]	[N/mm²]	[N/mm²]	[N/mm²]	[-]
	resistance class I	- 30000	00 10000	6.25	6.25	1.6
	resistance class II			7.50	7.50	
	resistance class III			8.75	8.75	
steps	resistance class IV			10.00	10.00	
	resistance class V			11.25	11.25	
	resistance class VI	-		12.50	12.50	
components made of cen	nent bonded artificial	E _{0,mean}	G _{mean}	f _{m,k}	f _{v,k}	γм ¹⁾
stone		[N/mm²]	[N/mm²]	[N/mm²]	[N/mm²]	[-]
steps	resistance class I	30000	10000	8.0	8.0	1.6
		E _{0,mean}	G _{mean}	f _{y,k}	f _{u,k}	γm ¹⁾
components ma	ide of steel	[N/mm ²]	[N/mm²]	[N/mm²]	[N/mm²]	[-]
system-fastener	steel	210000	81000	240	400	
distance sleeve	GD-Al Si 8 Cu 3	70000	27000	160	240	
wall tie	steel	210000	10000 81000		600	1.1
	51001	210000	01000	360	000	

¹⁾ recommended partial safety factor, in absence of other national regulations

²⁾ For each laminate process but at least each 100 m² the torsion resistance of at least one step have to be tested. On the basis of the ultimate torsion resistance reached the material is to be classified to the resistance classes. The ultimate torsion resistance shall not be less than values $f_{v,k}$ of the appropriate resistance class. More details see control plan.

Meckel & Weyel GF - stone stair

Characteristic values of materials of relevant stair components

Annex A4



Table 2: Minimum dimensions of relevant stair components and reaction to fire							
component	component material dimension		value	reaction to fire ¹⁾			
	natural stone	thickness	[mm]	62 ¹⁾			
steps	artificial stone cement bonded	thickness	[mm]	62 ¹⁾	A1		
	artificial stone reaction resin bonded	thickness	[mm]	62 ¹⁾	No performance assessed		
system-fastener	steel	diameter	[mm]	14	A1		
distance sleeve	distance sleeve GD-Al Si 8 Cu 3		[mm]	14	A1		
wall tie	flat start	height / width / length	[mm]	12 / 40 / 210	A1		
wall lie	flat steel	embedment depth - wall	[mm]	100	AI		

¹⁾ two plates (minimum thickness 30 mm) and intermediate GFK-layer (thickness 2 mm)

Meckel & Weyel GF - stone stair

Minimum dimensions of relevant stair components and reaction to fire

Annex A5



Specification of intended use (Part 1)

Intended use:

- European Technical Assessment applies for a construction system.
- For the specific case of use the corresponding type of stair is manufactured within the context of the values defined in this European Technical Assessment.
- Values of this ETA apply to all types of stairs, the real dimensions follow in accordance with the relevant case of use.

Stair subject to:

• Static and quasi static loads

Use conditions:

- Indoor stair
- Air temperatures between +5 °C and +30 °C
- Relative air humidity between 30% and 70%
- To the individual requirements handrail and barrier can be attached to the stair optionally. Conditions for possible handrail/barrier:

Dead load \leq 0.15 kN/m Height \leq 1.00 m Distance of baluster \leq 0.85 m

Design:

- Design of the stair according to the annexes and the technical documentation of this European Technical Assessment.
- Depending on the relevant type of plan the declared resistance class of the steps shall not be less than the required resistance class according to Annex C2.
- Fastening of the stair to the construction works according to the annexes and the technical documentation of this Technical European Assessment.
- Verification of the transmission of loads to the construction works by the civil engineer responsible for the construction works.
- Load bearing capacity at ultimate limit state:

$\mathbf{q}_{\mathbf{k}} \cdot \gamma_{\mathbf{Q}}$	≤	q _{Rk} / γ _M
$Q_k \cdot \gamma_Q$	≤	Q_{Rk}/γ_M
$h_k \cdot \gamma_{Q} \cdot \Psi_0$	≤	h _{Rk} /γ _M

with

$q_{Rk}, Q_{Rk}, h_{Rk:}$	characteristic values of resistance; see Table 5
γm:	recommended material partial safety factor; see Table 5
q _k , Q _k , h _k :	characteristic values of imposed loads according to EN 1991-1-1:2002 + AC:2009
γ _Q = 1.5:	recommended partial safety factor, in absence of other national regulations
$\Psi_0 = 0.7$:	recommended combination factor, in absence of other national regulations

• Maximum characteristic values of imposed loads under consideration of the partial factors mentioned above; see Table 7

Meckel & Weyel GF - stone stair

Specification of intended use (Part 1)

Annex B1



Specification of intended use (Part 2)

Installation:

- Installation by personal appropriately trained and authorized by the manufacturer by means of the technical documentation of this European Technical Assessment
- Installation only in the way as specified in the technical documentation of this European Technical Assessment
- Sufficient support of the stair when assembling
- Installation of stair components without imposed deformations
- Installation of stair components without significant defects and cracks
- Replacing of stair components, which begin tearing when assembling
- Bolted connection are protected such that they will not be loosened by vibrations

Indication of the manufacturer:

- Ensure that all persons involved will be appropriately informed about the specific conditions according to sections 1 and 2 (including the annexes to which reference is being made as well as the not confidential parts of the technical documentation deposited to this European Technical Assessment)
- Instructions for use should provide information as to use, maintenance and repair of the stair

Specification of intended use (Part 2)

Annex B2



Table 3: 0	Geometry				
	designation		dimension		
	designation		minimum	maximum	
	step on walking line 1)	[mm]	210	290 ²⁾	
going	tapered step	[mm]	100 ²⁾³⁾	550 ²⁾⁴⁾	
rise of the s	stairs ¹⁾	[mm]	140 ²⁾	210	
pitch of the walking line ¹⁾		[°]	21	45	
overlap of the steps		[mm]	110	- 5)	
number of	rises	[-]	3	16	
	between stairs and wall	[mm]	_ 5)	55	
openings	between consecutive steps	[mm]	_ 5)	148	
clear width	of stairs	[mm]	500	1050	
minimum headroom		[mm]	_ 5)		
length of the flight		[mm]	_ 5)	3900	
thickness of steps		[mm]	62	- 5)	

¹⁾ values are constant within one flight

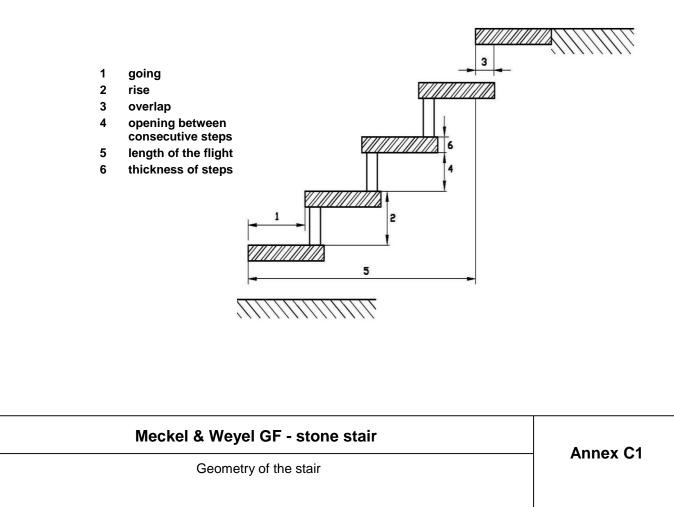
²⁾ tolerance between nominal value

and actual value = \pm 5 mm

 $^{3)}$ inside of tapered step

⁴⁾ outside of tapered step

⁵⁾ not relevant





	according	to Annex A					
type of	support at	number of	thickness of	steps 62 mm	thickness of	f steps 72 mm	
plan	step	steps ²⁾	artificial stone ⁴⁾	natural stone	artificial stone	natural stone	
	-	15	IV	V	111	IV	
	2	14	IV	V	II		
	3	13	III	IV	II		
16G	4	12	III	111	Ι	II	
	5	11	II	111	Ι	I	
-	6	10	I	Ш	Ι	Ι	
	7	9	I	I	I	Ι	
16V	-	15	IV	V	III	III	
	2	14	III	IV	II	III	
	3	13	II	111	Ι	II	
	4	12	II	П	I	I	
	5	11	I	II ³⁾	I	I	
	-	15	IV	IV	II	III	
	2	14	II	II (III) ¹⁾	I (II) ¹⁾	I (II) ¹⁾	
16VV	3	13	II	II (III) ¹⁾	I	II	
	4	12	I	П	I	I	
	5	11	I	II ³⁾	I	I	
	-	15	IV	V	III	III	
	2	14	IV	V	III	III	
	3	13	IV	V	III	III	
16H	4	12	III	IV	II	III	
	5	11	III	111	I	II	
	6	10	III	111	I	II	
	7	9	II	111	I	II	
Wa	all-replacement	-beam		I		II	

¹⁾ values in brackets valid for plans with straight bottom step or straight top step

²⁾ number of steps without additional support

³⁾ resistance class I sufficiently if the length of the steps \leq 940 mm

⁴⁾ cement bonded artificial stone is only in resistance class I possible

Meckel & Weyel GF - stone stair

Required resistance classes

Annex C2



Table 5: Load-bearing capacity - Characteristic values of resistance							
MaterialComponentType of loadingCharacteristic values of resistance					γм ¹⁾		
	flight	vertical variable uniformly distributed load	q _{Rk}	[kN/m²]	8.10		
naturel	step	vertical variable single load	Q _{Rk}	[kN]	5.40	1.8	
stone	barrier	horizontal variable uniformly distributed load on barrier	h _{Rk}	[kN/m]	0.95		
	flight	vertical variable uniformly distributed load	q _{Rk}	[kN/m²]	7.20		
artificial	step	vertical variable single load	Q _{Rk}	[kN]	4.80	1.6	
stone	barrier	horizontal variable uniformly distributed load on barrier	h _{Rk}	[kN/m]	0.84		

¹⁾ Recommended partial safety factor, in absence of other national regulations

Table 6: Deflections under loading

Deflection of the flight under uniformly distributed load						
uniformly distributed load	q _k	[kN/m²]	3.0			
length of the median line of the flight	L	[mm]	3900			
deflection under load F_s related to the median line of the flight	w	[-]	≤ L/200			
Deflection of the step under single point load						
single load	Q _k	[kN]	2.0			
clear width of the stair	L	[mm]	1050			
deflection under load F_s related to the clear width of the stair	w	[-]	≤ L/200			

Table 7: Imposed loads

Type of loading	Imposed loads		
vertical variable uniformly distributed load	q	[kN/m²]	3.0
vertical variable single load	Q	[kN]	2.0
horizontal variable uniformly distributed load on barrier	h	[kN/m]	0.5

Meckel & Weyel GF - stone stair		
Load-bearing capacity - Characteristic values of resistance,		
Deflections under loading		
Imposed loads		

Annex C3