



Approval body for construction products and types of construction

Bautechnisches Prüfamt

An institution established by the Federal and Laender Governments



European Technical Assessment

ETA-18/0091 of 11 April 2018

English translation prepared by DIBt - Original version in German language

General Part

Technical Assessment Body issuing the European Technical Assessment:

Trade name of the construction product

Product family to which the construction product belongs

Manufacturer

Manufacturing plant

This European Technical Assessment contains

This European Technical Assessment is issued in accordance with Regulation (EU) No 305/2011, on the basis of

Deutsches Institut für Bautechnik

"Gerätedose/One-gang box HWD 90 ", "Geräte-Verbindungsdose/One-gang box junction HWD 90", "Electronic-Dose/Electronics box HWD 90", "Brandschutzdose Unterput/Flush-mounting fire-protection box", Deckendose/Ceiling box HWD 30" and "Decken-Verbindungsdose/Ceiling junction box HWD 30"

Intumescent products for fire sealing and fire stopping purposes

KAISER GmbH & Co. KG Ramsloh 4 58579 Schalksmühle DEUTSCHLAND

KAISER GmbH & Co. KG Ramsloh 4 58579 Schalksmühle DEUTSCHLAND

8 pages including 3 annexes which form an integral part of this assessment

EAD 350005-00-1104, May 2015



European Technical Assessment ETA-18/0091

Page 2 of 8 | 11 April 2018

English translation prepared by DIBt

The European Technical Assessment is issued by the Technical Assessment Body in its official language. Translations of this European Technical Assessment in other languages shall fully correspond to the original issued document and shall be identified as such.

Communication of this European Technical Assessment, including transmission by electronic means, shall be in full. However, partial reproduction may only be made with the written consent of the issuing Technical Assessment Body. Any partial reproduction shall be identified as such.

This European Technical Assessment may be withdrawn by the issuing Technical Assessment Body, in particular pursuant to information by the Commission in accordance with Article 25(3) of Regulation (EU) No 305/2011.

Z2997.18 8.11.04-2/18



European Technical Assessment ETA-18/0091 English translation prepared by DIBt

Page 3 of 8 | 11 April 2018

Specific part

1 Technical description of the product

Object of this European Technical Assessment (ETA) are the intumescent construction products "Gerätedose/One-gang box HWD 90", "Geräte-Verbindungsdose/One-gang junction box HWD 90", "Electronic-Dose/Electronics box HWD 90" (inclusive cover and divider), "Brandschutzdose Unterputz/Flush-moulding fire-protection box", "Deckendose/Ceiling box HWD 30" and "Decken-Verbindungsdose/Ceiling junction box HWD 30".

In case of fire, exposed to high temperatures, the intumescent product expands and generates foam. This foam seals joints and gaps, closes voids and openings. Thus, the foam restricts the passage and the spread of heat, smoke, flames or any combination of these.

The intumescent construction products "Gerätedose/One-gang box HWD 90", "Geräte-Verbindungsdose/One-gang junction box HWD 90", "Electronic-Dose/Electronics box HWD 90" (inclusive cover and divider), "Brandschutzdose Unterputz/Flush-moulding fire-protection box", "Deckendose/Ceiling box HWD 30" and "Decken-Verbindungsdose/Ceiling junction box HWD 30" are pre-formed spray cast elements (two-components injection moulding) consisting of two layers interconnected intrinsically tied - one layer made of Polypropylene (PP) and one layer made of an intumescent material¹, which consists of intumescent substances and an adequate binder.

The pre-formed spray cast elements "Gerätedose/One-gang box HWD 90", "Geräte-Verbindungsdose/One-gang junction box HWD 90", "Electronic-Dose/Electronics box HWD 90" (inclusive cover and divider), "Brandschutzdose Unterputz/Flush-moulding fire-protection box" consist of a white pigmented Polypropylene¹ hollow element enclosed intrinsically tied by an anthracite shell of intumescent material.

The pre-formed spray cast elements "Deckendose/Ceiling box HWD 30" and "Decken-Verbindungsdose/Ceiling junction box HWD 30" consist of a dark grey pigmented Polypropylene¹ hollow element enclosed intrinsically tied by an anthracite shell of intumescent material.

The technical characteristics relevant for fire sealing and fire stopping effects of the construction products "Gerätedose HWD 90", "Geräte-Verbindungsdose HWD 90", "Electronic-Dose HWD 90", "Brandschutzdose Unterputz", "Deckendose HWD 30" und "Decken-Verbindungsdose HWD 30" are given in Annex 1.

All the described pre-formed elements are produced in standard shapes and dimensions as given in Annex 2 and 3.

2 Specification of the intended use in accordance with the applicable European Assessment Document EAD Nr. 350005-00-1104

The construction products "Gerätedose HWD 90", "Geräte-Verbindungsdose HWD 90", "Electronic-Dose HWD 90", "Brandschutzdose Unterputz", "Deckendose HWD 30" und "Decken-Verbindungsdose HWD 30" are assessed on the basis of EAD 350005-00-1104² as intumescent products for fire sealing and fire stopping purposes without defined final intended use (IU 1).

The construction products are intended to be used as an essential component for fire protection of walls, ceilings and special constructions which need to meet requirements concerning the safety in case of fire.

In case of fire, the product delays the heat transfer through fire resistant construction products and construction elements by expanding under the impact of high temperatures and thus restricting the spread of fire.

Z2997.18 8.11.04-2/18

Chemische Zusammensetzung beim DIBt hinterlegt
Official Journal of the EU N° C 378/02 of 13/11/2015



European Technical Assessment ETA-18/0091

Page 4 of 8 | 11 April 2018

English translation prepared by DIBt

The performance given in section 3 is only valid, if the construction products "Gerätedose/Onegang box HWD 90", "Geräte-Verbindungsdose/One-gang junction box HWD 90", "Electronic-(inclusive cover and divider), "Brandschutzdose Dose/Electronics box HWD 90" Unterputz/Flush-moulding fire-protection box", "Deckendose/Ceiling box HWD 30" and "Decken-Verbindungsdose/Ceiling junction box HWD 30" in use consider the instructions and the conditions stated in section 3.3.

The verification and assessment methods on which this European Technical Assessment is based, lead to the assumption of working life of the intumescent construction products "Gerätedose/One-gang box HWD 90", "Geräte-Verbindungsdose/One-gang junction box HWD 90", "Electronic-Dose/Electronics box HWD 90" (inclusive cover and divider), "Brandschutzdose Unterputz/Flush-moulding fire-protection box", "Deckendose/Ceiling box HWD 30" and "Decken-Verbindungsdose/Ceiling junction box HWD 30" of at least 10 years in final use.

The indications given on the working life cannot be interpreted as a guarantee given by the producer, but are to be regarded only as a means for choosing the right products in relation to the expected economically reasonable working life of the works.

3 Performance of the product and references to the methods used for its assessment

3.1 Safety in case of fire (BWR 2)

3.1.1 Reaction to fire

Products	Performance
"Gerätedose/One-gang box HWD 90", "Geräte-Verbindungsdose/ One-gang junction box HWD 90", "Electronic-Dose/Electronics box HWD 90", "Brandschutzdose Unterputz/Flush-moulding fire-protection box", "Deckendose/Ceiling box HWD 30", "Decken-Verbindungsdose/Ceiling junction box HWD 30"	class E in accordance with EN 13501-1 ³

3.1.2 Resistance to fire

The performance "resistance to fire" shall be determined separately for every final use and shall be classified, if required for the construction element concerned.

3.2 Hygiene, health and the environment (BWR 3)

Essential characteristic	Performance
Content of dangerous substances	No dangerous substances⁴

The detailed chemical composition of the intumescent construction products "Gerätedose/Onegang box HWD 90", "Geräte-Verbindungsdose/One-gang junction box HWD 90", "Electronic-Dose/Electronics box HWD 90", "Brandschutzdose Unterputz/Flush-moulding fire-protection box", "Deckendose/Ceiling box HWD 30" and "Verbindungsdose/Ceiling junction box HWD 30" was assessed by DIBt and is deposited with DIBt.

3.3 **General Aspects**

Durability testing shall be an integral part of assessing the basic works and performance requirements. The following specific provisions for use shall be complied with to ensure the durability of the performance.

The testing and the assessment of the relevant product performance were carried out for environmental conditions of type Z₂ – product intended for use at dry internal conditions without frost (relative humidity between 50 % and 85 % RF and temperatures between +5 °C and

Z2997.18 8.11.04-2/18

3

DIN EN 13501-1 Klassifizierung von Bauprodukten und Bauarten zu ihrem Brandverhalten; Teil 1 und A1:2009 Klassifizierung mit den Ergebnissen aus den Prüfungen zum Brandverhalten von Bauprodukten

In accordance with the Regulation (EC) No 1272/2008 of the European Parliament and of the Council of 16 December 2008 (published in the Official Journal of the EU N° L 353 of 31/12/2008, p 1)



European Technical Assessment ETA-18/0091

Page 5 of 8 | 11 April 2018

English translation prepared by DIBt

+35 °C (\pm 5 °C) - in accordance with EOTA Technical Report 024 (EOTA TR 024)⁵, section 4.2.7.

Result:

The intumescent construction products "Gerätedose/One-gang box HWD 90", "Geräte-Verbindungsdose/One-gang junction box HWD 90", "Electronic-Dose/Electronics box HWD 90" (inclusive cover and divider), "Brandschutzdose Unterputz/Flush-moulding fire-protection box", "Deckendose/Ceiling box HWD 30" and "Decken-Verbindungsdose/Ceiling junction box HWD 30" can be used permanently under use conditions of type Z_2 (dry internal use without frost) without having to fear essential changes in the relevant fire sealing and fire stopping properties and the resulting performance.

4 Assessment and verification of constancy of performance (AVCP) system applied, with reference to its legal base

In accordance with the European Assessment Document EAD No 350005-00-1104 the Decision of the commission N° 1999/454/EC of 22 June 1999 (OJ of the EU L 178 of 14 July 1999, p 42), amended by EC Decision 2001/596/EC of 8 January 2001 (OJ of the EU L 209 of 2 August 2001, p 33) is the legal basis for the determination of the AVCP system.

So system 1 applies for the assessment and verification of constancy of performance (AVCP). (See Annex V in conjunction with Article 65 (2) of the Regulation (EU) N° 305/2011) and the following table:

Product	Intended use	characteristic	System
"Gerätedose/One-gang box HWD 90", "Geräte-Verbindungsdose/One-gang junction box HWD 90", "Electronic-Dose/Electronics box HWD 90", "Brandschutzdose Unterputz/Flush- moulding fire-protection box", "Deckendose/Ceiling box HWD 30" "Verbindungsdose/Ceiling junction box HWD 30"	Components effective in view of safety in case of fire (BWR 2) used in construction products, construction elements, kits and special assemblies	reaction to fire, properties relevant for the fire sealing and fire stopping effect	1

Technical details necessary for the implementation of the procedure for assessment and verification of constancy of performance (AVCP) system 1, as provided for in the applicable European Assessment Document

The technical details necessary for the implementation of the system for assessment and verification of constancy of performance are laid down in the control plan (confidential part of this ETA) deposited with Deutsches Institut für Bautechnik.

Issued in Berlin on 11 April 2018 by Deutsches Institut für Bautechnik

Prof. Gunter Hoppe Head of the Department beglaubigt: Dr.-Ing. Dierke

EOTA TR 024

Characterisation, Aspects of Durability and Factory Production Control for Reactive Materials, Components and products; edition as amended July 2009

Z2997.18 8.11.04-2/18





ANNEX 1

CHARACTERISTICS RELEVANT FOR THE FIRE SEALING AND FIRE STOPPING EFFECTS OF THE CONSTRUCTION PRODUCTS

- "Gerätedose/One-gang box HWD 90",
- "Geräte-Verbindungsdose/One-gang junction box HWD 90",
- "Electronic-Dose/Electronics box HWD 90",
- "Brandschutzdose Unterputz/Flush-moulding fire-protection box",
- "Deckendose/Ceiling box HWD 30" and
- "Decken-Verbindungsdose/Ceiling junction box HWD 30"

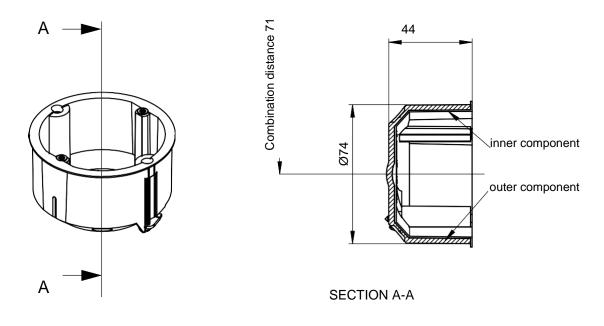
Characteristic	Test method ⁶	Range of determined values and tolerances
thickness and tolerance in thickness	EOTA TR 024, cl. 3.1.2	3,7 mm +0,1 mm/ -0,3 mm
Expansion ratio	EOTA TR 024, cl. 3.1.11 tested at 550 °C for 30 minutes with a top-load	3,5 to 12,0
Expansion pressure	EOTA TR 024, cl. 3.1.12 tested at 300 °C, method A	≤ 0.25 N/mm ²



ANNEX 2

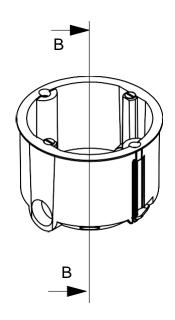
Standard shape and dimensions (measures in mm)

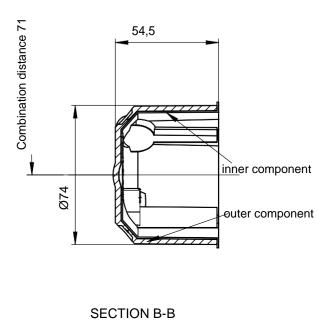
"Gerätedose/One-gang box HWD 90" article No.9463-01, "Deckendose/Ceiling box HWD 30" article No 9463-50



"Geräte-Verbindungsdose/One-gang junction box HWD90", article No 9464-01

"Decken-Verbindungsdose/Ceiling junction box HWD 30", article No 9464-50





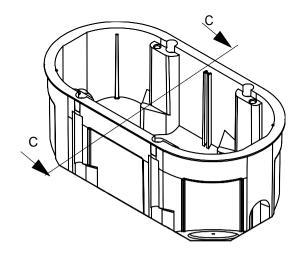
Z17627.18 8.11.04-2/18

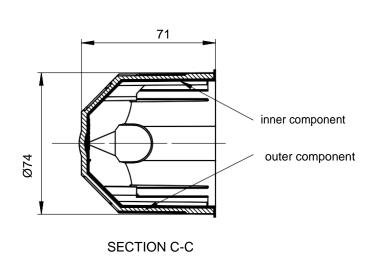


ANNEX 3

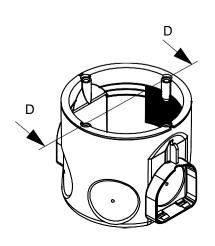
Standard shape and dimensions (measures in mm)

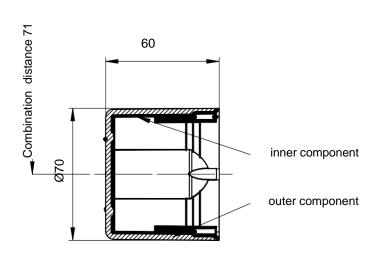
"Electronic-Dose/Electronics box HWD 90" article No 9462-94





"Brandschutzdose Unterputz/Flush-moulding fire-protection box" article No 1564-01





SECTION D-D

Z17627.18 8.11.04-2/18