



Approval body for construction products and types of construction

**Bautechnisches Prüfamt** 

An institution established by the Federal and Laender Governments



# **European Technical Assessment**

ETA-18/0828 of 21 November 2018

English translation prepared by DIBt - Original version in German language

#### **General Part**

Technical Assessment Body issuing the European Technical Assessment:

Trade name of the construction product

Product family to which the construction product belongs

Manufacturer

Manufacturing plant

This European Technical Assessment contains

This European Technical Assessment is issued in accordance with Regulation (EU) No 305/2011, on the basis of

Deutsches Institut für Bautechnik

QUICK WU-B aktiv

Coated metal water stop sheet for construction and controlled crack joints in waterproof concrete

Quick Bauprodukte GmbH Westendamm 3 58239 Schwerte DEUTSCHLAND

Manufacturing plant 8239

8 pages including 4 annexes which form an integral part of this assessment

EAD 320002-02-0605



# **European Technical Assessment ETA-18/0828**

Page 2 of 8 | 21 November 2018

English translation prepared by DIBt

The European Technical Assessment is issued by the Technical Assessment Body in its official language. Translations of this European Technical Assessment in other languages shall fully correspond to the original issued document and shall be identified as such.

Communication of this European Technical Assessment, including transmission by electronic means, shall be in full. However, partial reproduction may only be made with the written consent of the issuing Technical Assessment Body. Any partial reproduction shall be identified as such.

This European Technical Assessment may be withdrawn by the issuing Technical Assessment Body, in particular pursuant to information by the Commission in accordance with Article 25(3) of Regulation (EU) No 305/2011.

Z58011.18 8.06.05-704/18



# **European Technical Assessment ETA-18/0828**

Page 3 of 8 | 21 November 2018

English translation prepared by DIBt

### **Specific Part**

#### 1 Discritption of the product

The water stop "QUICK WU-B aktiv" consists of the following components:

· Galvanized metal sheet with the dimensions:

 $h = 90 \text{ mm}, t_0 = 0.75 \text{ mm},$ 

 $h = 100 \text{ mm}, t_0 = 0.75 \text{ mm},$ 

 $h = 120 \text{ mm}, t_0 = 0.75 \text{ mm or}$ 

 $h = 150 \text{ mm}, t_0 = 0.75 \text{ mm},$ 

· special coating mineral-based

For installation purposes the water stop could be delivered with "QUICK WU-B aktiv"-clips for the fixing of overlapping. Furthermore, the water stop could be fixed with "QUICK WU-B aktiv" Omega-holder. The contact of the "active" coating with the alkaline humidity/fresh concrete provokes a crystallisation and fusion, which ensure the permanent watertightness of the jointing.

There are the following types of products:

"QUICK WU-B aktiv" without mounting base and "QUICK WU-B aktiv" with mounting base which are used for construction joints and all controlled crack joints.

Annex A shows the principles and performance of the product and furthermore the different types of products.

### 2 Specification of the intended use in accordance with the applicable European assessment Document

The water stop is used to seal joints in constructions made of concrete with high resistance to water (watertight concrete) against the penetration of pressing and un-pressing water (e.g. ground water) and to soil moisture.

There are the following classes of intended use:

- a) Construction joints
- b) Controlled crack joints for the use in pre-cast elements made of concrete
- c) Controlled crack joints for the use in in-situ concrete

The performance given in Section 3 is only valid if the water stop is used in compliance with the specifications and conditions given in Annex B.

The verifications and assessment methods on which this European Technical Assessment is based lead to the assumption of a working life of the water stop of at least 50 years. The indications given on the working life cannot be interpreted as a guarantee given by the producer, but are to be regarded only as a means for choosing the right products in relation to the expected economically reasonable working life of the works

#### 3 Performance of the product and references to the methods used for its assessment

#### 3.1 Safety in case of fire (BWR 2)

Essential characteristic	Performance
Reaction to fire	See Annex A1

Z58011.18 8.06.05-704/18



# **European Technical Assessment ETA-18/0828**

Page 4 of 8 | 21 November 2018

English translation prepared by DIBt

### 3.2 Safety in case of fire (BWR 2)

Essential characteristic	Performance
Watertightness in end use condition	See Annex A1
Bond strength at state of delivery	See Annex A1
Bond strength after heat aging	See Annex A1
Durability	Not relevant for this type of product

### 3.3 General aspects

The verification of durability and serviceability is part of testing the essential characteristics. Durability and serviceability are only ensured if the specifications of intended use according to Annex B and the specifications of the technical documents of the manufacturer<sup>1</sup> are kept.

### 4 Assessment and verification of constancy of performance (AVCP) system applied, with reference to its legal base

In accordance with EAD number 320002-02-0605 the applicable legal act is: 1999/90/EC

The system to be applied is: 3

In addition, with regard to reaction to fire for products covered by this EAD the applicable European legal act is: 2001/586/EC

The system to be applied is: 3

### 5 Technical details necessary for the implementation of the AVCP system, as provided for in the applicable EAD

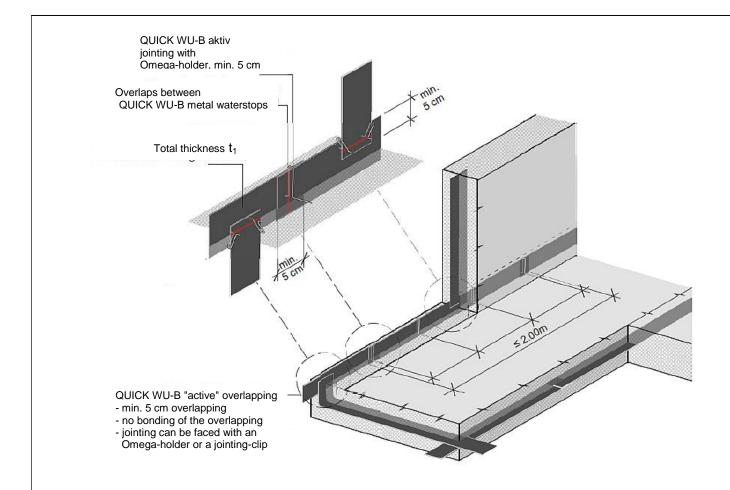
Technical details necessary for the implementation of the AVCP system are laid down in the control plan deposited with Deutsches Institut für Bautechnik.

Issued in Berlin on 21 November 2018 by Deutsches Institut für Bautechnik

BD Dipl.-Ing. Andreas Kummerow beglaubigt:
Head of Department Gnamou

Z58011.18 8.06.05-704/18

The manufacturer's technical documents comprises all information necessary for the production and the installation of the product as well as for repair of the roof waterproofing made from that and it is deposited with DIBt.



### Performance of the product:

Reaction to fire acc. EN 13501-1	Class E		
Watertightness in end use conditions	Class a)	Class b) and c)	
$\begin{array}{l} h = 150 \text{ mm}, \ t_1 = 1,25 \text{ mm} \\ h = 120 \text{ mm}, \ t_1 = 1,25 \text{ mm} \\ h = 100 \text{ mm}, \ t_1 = 1,25 \text{ mm} \\ h = 90 \text{ mm}, \ t_1 = 1,25 \text{ mm} \end{array}$	up to 20 m	up to 4 m	
Bond strength at the state of delivery	> 0.8 N/mm²		
Bond strength after heat aging	pass (< 20 %)		

Class a): All sorts of construction joints

Class b): Controlled crack joints for application in pre-cast concrete elements

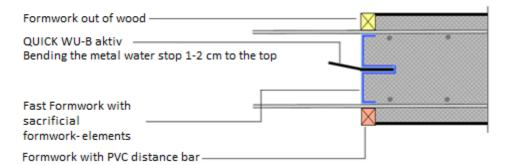
Class c): Controlled crack joints for application in in-situ concrete

A
Annex A1

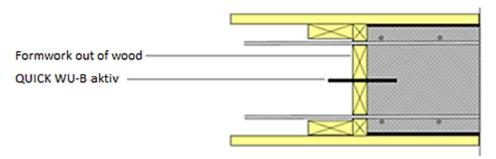
Z61815.18 8.06.05-704/18



### Example baseplate - baseplate



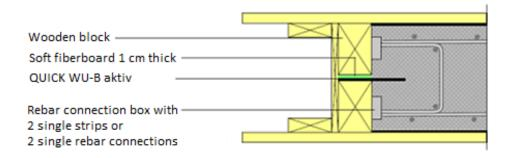
### Example wall - wall with hole for reinforcement



### Example wall - wall with QUICK WU-B aktiv controlled crack joint element



### Example wall - wall without hole for reinforcement

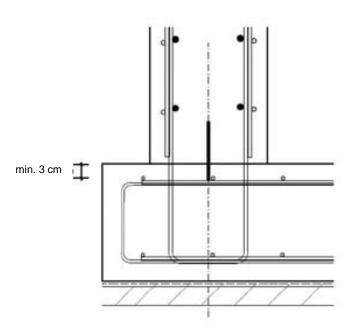


QUICK WU-B aktiv
Quick Bauprodukte GmbH

Description of types

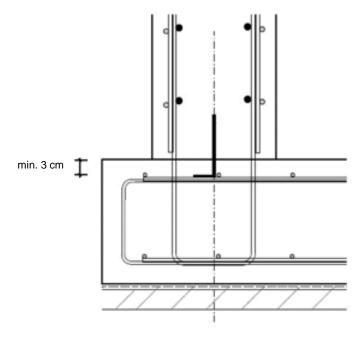
Annex A2





### QUICK WU-B aktiv

- with mounting base without mounting holeswith mounting base and mounting holes



### **QUICK WU-B aktiv**

Quick Bauprodukte GmbH

### **Description of types**

Annex A3

electronic copy of the eta by dibt: eta-18/0828



#### Installation

The levels of use categories and the performance of the waterproofing product can be assumed only, if the installation is carried out according to the installation instructions stated in the technical documents of the manufacturer, in particular taking account of the following points:

- Installation by appropriately trained personnel
- Installation of only those components which are specified as components of the products
- Installation with the required tools
- Inspecting the substrate surface and the joint surface for cleanliness and correct treatment
- The water stop is generally located in the middle of the construction joints respectively crack control sections
- The embedment in the first concreting step must be at least 30 mm
- The distance between water stop and the edge of the construction element must be at least 50 mm, respectively, at least three times of maximum grain size
- The water stop has to be attached with appropriate Omega-holder or with clip. During concreting the water stop should not move and should not float
- In relation to the admissible water pressure the overlapping between the water stops shall be at least 50 mm at up to 8 m and at least 200 mm at up to 20 m water column
- Inspecting of position and fixing of the water stop during installation and of the finished installed water stop respectively after the 1. concreting step and documentation of the results

QUICK WU-B aktiv Quick Bauprodukte GmbH	- Annex B
Intended use Specifications	

Z61815.18 8.06.05-704/18