



Approval body for construction products and types of construction

Bautechnisches Prüfamt

An institution established by the Federal and Laender Governments



European Technical Assessment

ETA-10/0317 of 22 January 2020

English translation prepared by DIBt - Original version in German language

General Part

Technical Assessment Body issuing the European Technical Assessment:

Trade name of the construction product

Product family to which the construction product belongs

Manufacturer

Manufacturing plant

This European Technical Assessment contains

This European Technical Assessment is issued in accordance with Regulation (EU) No 305/2011, on the basis of

This version replaces

Deutsches Institut für Bautechnik

Small string stair system Treppenmeister

Prefabricated stair with strings made of flat laminate and steps made of solid wood for use as an indoor stair in buildings

Treppenmeister GmbH Emminger Straße 38 71131 Jettingen DEUTSCHLAND

Treppenmeister plant 1 to 85

15 pages including 3 annexes which form an integral part of this assessment

EAD 340006-00-0506

ETA-10/0317 issued on 21 June 2018



Page 2 of 15 | 22 January 2020

English translation prepared by DIBt

The European Technical Assessment is issued by the Technical Assessment Body in its official language. Translations of this European Technical Assessment in other languages shall fully correspond to the original issued document and shall be identified as such.

Communication of this European Technical Assessment, including transmission by electronic means, shall be in full. However, partial reproduction may only be made with the written consent of the issuing Technical Assessment Body. Any partial reproduction shall be identified as such.

This European Technical Assessment may be withdrawn by the issuing Technical Assessment Body, in particular pursuant to information by the Commission in accordance with Article 25(3) of Regulation (EU) No 305/2011.



European Technical Assessment ETA-10/0317 English translation prepared by DIBt

Page 3 of 15 | 22 January 2020

Specific Part

1 Technical description of the product

The Small string stair system Treppenmeister is a prefabricated stair system, which consists of steps, strings and system fasteners. The steps are connected with the strings by system fasteners on both sides. Alternatively on the wall side each step can equipped with two walls tie, which are anchored in the staircase wall. Handrail and barrier can be part of the stair system, but they are not necessary for the load-bearing capacity of the stair.

The steps and the landing are made of solid wood, the strings are made of high-pressurelaminate (HPL), the handrail is made of solid wood or steel, the balusters and the system fasteners are made of steel.

The product description is given in Annex A. The material values, dimensions and tolerances of the components of the stair not indicated in the annexes shall correspond to the values laid down in the technical documentation¹.

2 Specification of the intended use in accordance with the applicable European Assessment Document

The performances given in Section 3 are only valid if the stair is used in compliance with the specifications and conditions given in Annex B.

The verification and assessment methods on which this European Technical Assessment is based lead to the assumption of a working life of the stair of at least 50 years. The indications given on the working life cannot be interpreted as a guarantee given by the producer, but are to be regarded only as a means for choosing the right products in relation to the expected economically reasonable working life of the works.

The technical documentation comprises all information of the holder of this ETA necessary for the production, installation and maintenance of the stair; these are in particular the structural analysis, design drawings and the manufacturer's installation instructions. The part to be treated confidentially is deposited with Deutsches Institut für Bautechnik and, as far as this is relevant to the tasks of the approved bodies involved in the procedure of the AVCP system, shall be handed over to the approved body.



Page 4 of 15 | 22 January 2020

English translation prepared by DIBt

3 Performance of the product and references to the methods used for its assessment

3.1 Mechanical resistance and stability (BWR 1)

Essential characteristic	Performance
Load-bearing capacity of stair	See Annex C2
Load-bearing capacity of fixings	See technical documentation of this European Technical Assessment
Load/displacement behaviour	See Annex C2
Vibration behaviour	First natural frequency: $f_1 \ge 5$ Hz (inclusive a single mass of 100 kg) Deflection under a single load F = 1 kN: $w \le 5$ mm
Prevention of progressive collapse	Failure of individual components of the stair does not lead to a progressive collapse of the complete stair
Residual load-bearing capacity	Local material failure does not lead to an abrupt total loss of load-bearing capacity of the stair
Long-term behaviour	Load-bearing capacity are ensured under an appropriate use and maintenance over the indicated working life
Resistance to earthquakes	No performance assessed
Durability against physical, chemical and biological agents	Adequate durability for the intended use under an appropriate use and maintenance

3.2 Safety in case of fire (BWR 2)

Essential characteristic	Performance	
Reaction to fire	See Annex A5	
Fire resistance	No performance assessed	

3.3 Hygiene, health and the environment (BWR 3)

Essential characteristic	Performance
Release of formaldehyde	Class E1
Release of pentachlorophenol	No pentachlorophenol treated materials are used
Radioactive emission	Not relevant



Page 5 of 15 | 22 January 2020

English translation prepared by DIBt

3.4 Safety in use (BWR 4)

Essential characteristic	Performance
Geometry	See Annex C1
Slipperiness	No performance assessed
Equipment of the stair for a safe use	Handrail and barrier can be part of the stair system (see Annex A4 and A5). If vertical balusters, arranged between step and handrail, are used as fill-in elements, climb ability for infants will not be supported Tactility and visibility: No performance assessed
Safe breakage of components	No brittle failure of individual components made of solid wood and wood-based products No dangerous by components made of HPL when accidentally broken ESG-H: type C according to EN 12600:2002-11 VSG: type B according to EN 12600:2002-11
Impact resistance	Verified for filling elements made of glass up to a pendulum fall height of twin tyres (weight 50 kg) of 350 mm Pendulum tests: test assembly according to EN 12600:2002-11 test performance according to TRAV ²

Assessment and verification of constancy of performance (AVCP) system applied, with reference to its legal base

In accordance with the European Assessment Document EAD No. 340006-00-0506 the applicable European legal act is: 1999/89/EC

The System to be applied is: 2+

In addition, with regard to reaction to fire for products covered by the European Assessment Document EAD No. 340006-00-0506 the applicable European legal act is: 2001/596/EC

The System to be applied is: 4

TRAV: Technical rules for glazings used as barrier against falling down, Version January 2003 (Technische Regeln für die Verwendung von absturzsichernden Verglasungen, Fassung Januar 2003)





Page 6 of 15 | 22 January 2020

English translation prepared by DIBt

5 Technical details necessary for the implementation of the AVCP system, as provided for in the applicable European Assessment Document

Technical details necessary for the implementation of the AVCP system are laid down in the control plan deposited at Deutsches Institut für Bautechnik.

Issued in Berlin on 22 January 2020 by Deutsches Institut für Bautechnik

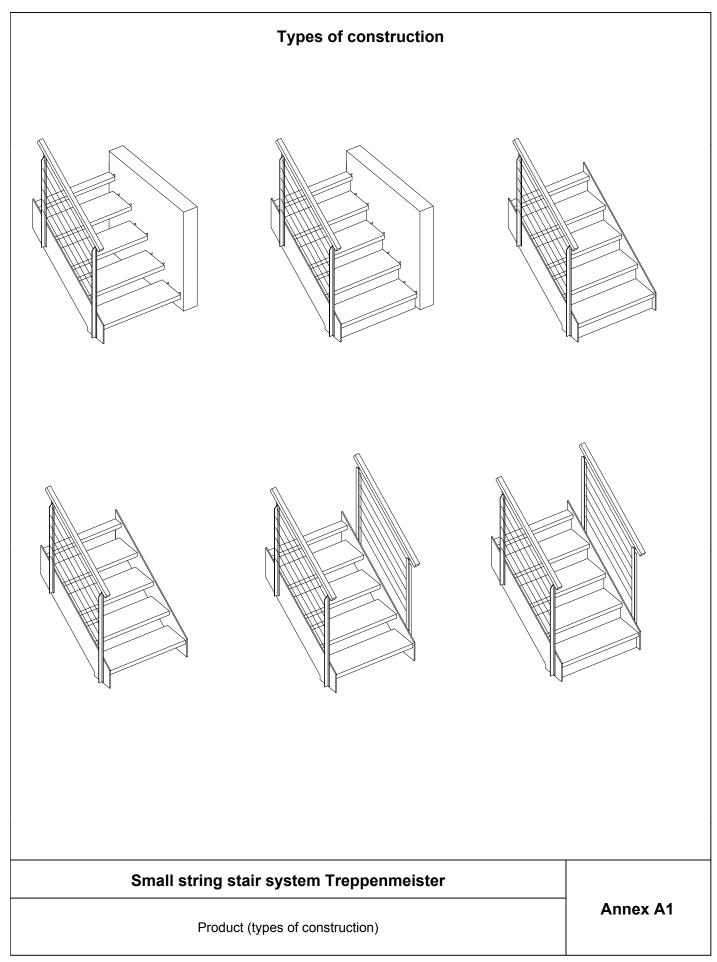
BD Dipl.-Ing. Andreas Kummerow Abteilungsleiter

beglaubigt: Stiller


Electronic copy of the ETA by DIBt: ETA-10/0317

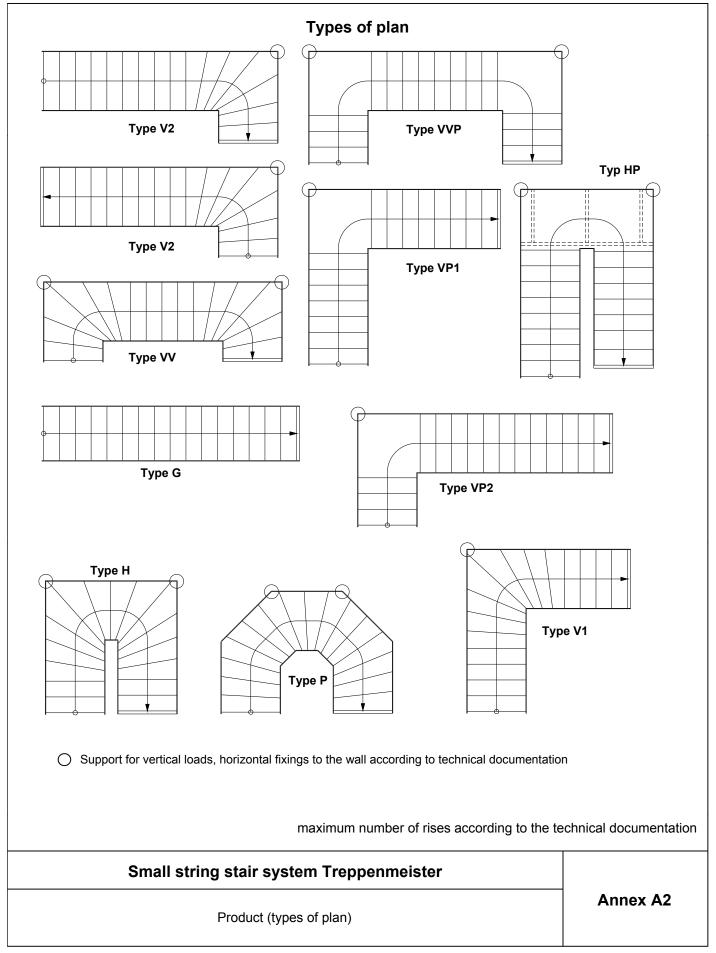
English translation prepared by DIBt



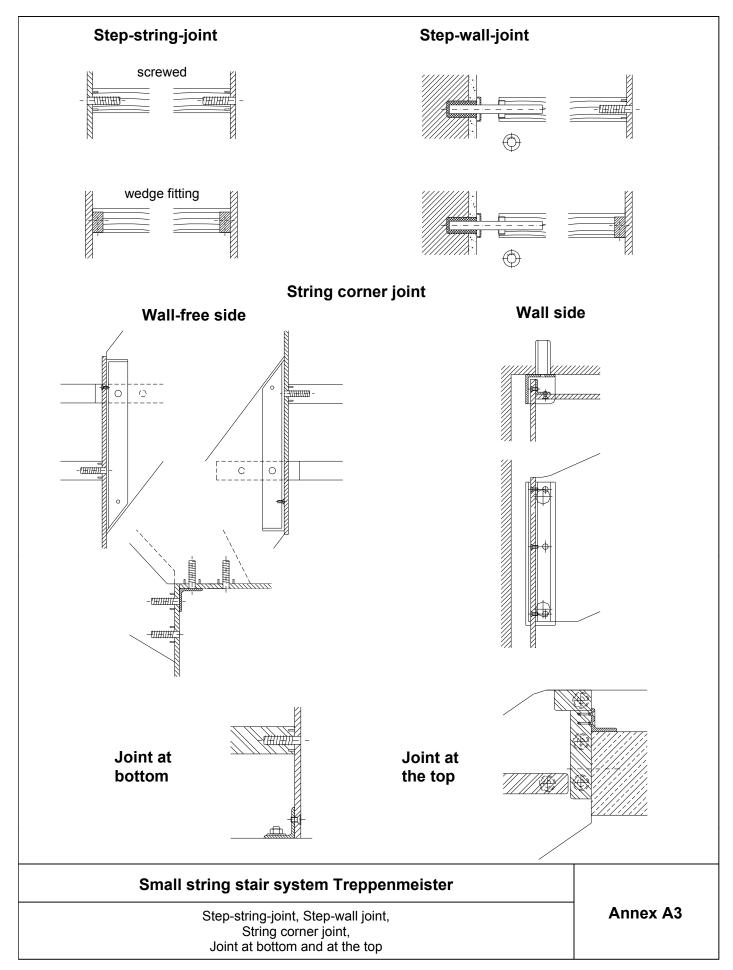


Deutsches Institut für **Bautechnik**











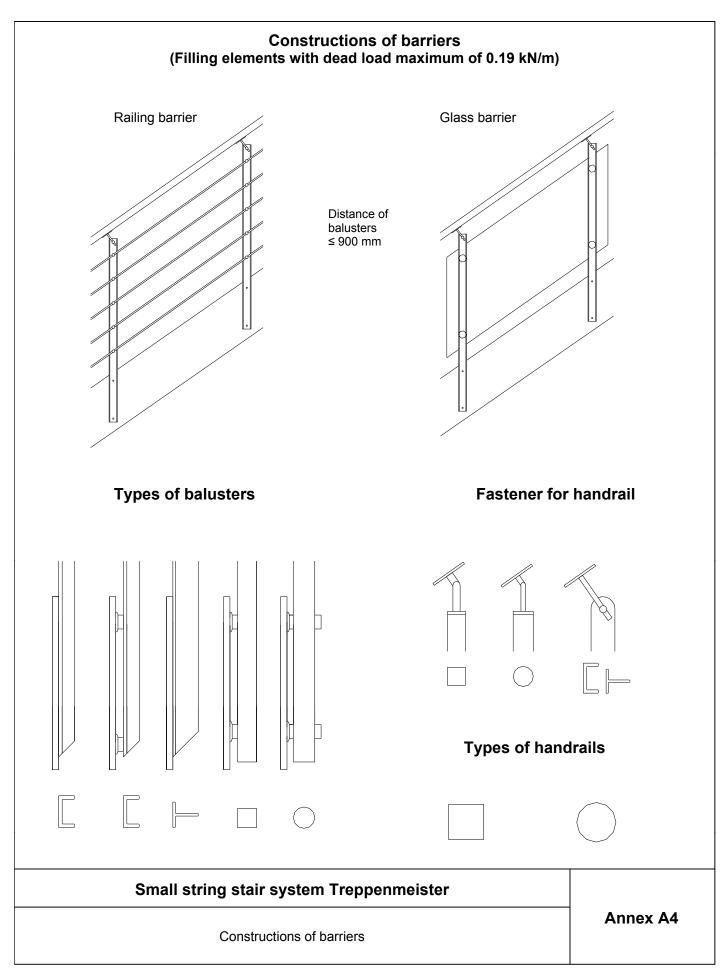




Table 1: Minimum dimensions of components of stair and reaction to fire

Compor	nent of stair	Material 1)	Dimension		Dimension		Value	Reaction to fire
	Step	Solid wood	thickness	[mm]	44	D-s2, d0		
String at the wall	Step-string-	HPL	width x height	[mm]	10 x 240340 ³⁾			
Wall-free string	joint screwed	HPL	width x height	[mm]	10 x 240300 ³⁾	D-s2, d0		
String at the wall	Step-string- joint with	HPL	width x height	[mm]	13 x 300320 ⁴⁾	D-52, d0		
Wall-free string	wedge fitting	HPL	width x height	[mm]	13 x 280320 ⁴⁾			
		Solid wood 2)	diameter	[mm]	50	D-s2, d0		
Handrail		Solid wood 2)	width x height	[mm]	44 x 44	D-82, 00		
		Steel	round tube	[mm]	42,4 x 2,0	A1		
			T - profile	[mm]	40 x 40 x 5			
D-	de cata a	Ot1	U - profile	[mm]	50 x 25 x 5	A 4		
Ва	Baluster Steel		square tube	[mm]	30 x 30 x 2	A1		
			round tube	[mm]	33,7 x 2			
			thickness	[mm]	8	A1		
Barrier fillings		Glass VSG 4)	thickness	[mm]	2 x 4 mm ⁵⁾	No performance assessed		
		Steel	diameter	[mm]	4	A1		
Angle fasteners, wall ties, system fastener		Steel	diameter	[mm]	_6)	A1		

1) Characteristic values of material according to technical documentation

²⁾ Only wood of following species:

Group 1:

Amazakoué, Bangkirai, Bongossi, Beech, Oak, Ash, Iroko/Kambala, Merbau, Wengé, Zebrano Group 2:

- Maple, Afzelia/Doussié, Acacia/Robinia, Birch, Bubinga, Cherry tree, Nut tree, Elm, Sapelli, Teak, Dibetou, Hevea

 Depending on the width of the stair (800...1000 mm), the number of rises (maximum 17) and type of plan according to technical documentation.
- ⁴⁾ Depending on the number of rises (maximum 20) and type of plan according to technical documentation,
- 5) VSG consisting of 2 x 4 mm ESG and 1.52 mm PVB-foil
- 6) According to technical documentation
- For wood species Group 2: at maximum 17 rises possible

Small string stair system Treppenmeister Minimum dimensions of components of the stair and reaction to fire Annex A5



Specification of intended use (Part 1)

Intended use:

- European Technical Assessment applies for a construction system.
- For the specific case of use the corresponding type of stair is manufactured within the context of the values defined in this European Technical Assessment.
- Values of this ETA apply to all types of stairs, the real dimensions follow in accordance with the relevant case of use.

Stair subject to:

Static and quasi static loads

Use conditions:

- Indoor stair
- Air temperatures between +5 °C and +30 °C
- Relative air humidity between 30% and 70%

Design:

- Design of the stair according to the annexes and the technical documentation of this European Technical Assessment.
- Fastening of the stair to the construction works according to the annexes and the technical documentation of this Technical European Assessment.
- Verification of the transmission of loads to the construction works by the civil engineer responsible for the construction works.
- Load bearing capacity at ultimate limit state:

$$q_k \cdot \gamma_Q \leq q_{Rk} / \gamma_M$$

 $Q_k \cdot \gamma_Q \leq Q_{Rk} / \gamma_M$
 $h_k \cdot \gamma_Q \cdot \psi_0 \leq h_{Rk} / \gamma_M$

with

q_{Rk}, Q_{Rk}, h_{Rk:} characteristic values of resistance; see Table 3

 $\gamma_{\rm M}$: recommended material partial safety factor; see Table 3

q_k, Q_k, h_k: characteristic values of imposed loads according to EN 1991-1-1:2002 + AC:2009

 γ_Q = 1.5: recommended partial safety factor, in absence of other national regulations ψ_0 = 0.7: recommended combination factor, in absence of other national regulations

 Maximum characteristic values of imposed loads under consideration of the partial factors mentioned above; see Table 5

Small string stair system Treppenmeister Annex B1 Specification of intended use (Part 1)

English translation prepared by DIBt



Specification of intended use (Part 2)

Installation:

Electronic copy of the ETA by DIBt: ETA-10/0317

- Installation by personal appropriately trained and authorized by the manufacturer by means of the technical documentation of this European Technical Assessment
- Installation only in the way as specified in the technical documentation of this European Technical Assessment
- Installation of timber components when moisture content of timber components is $8\pm2~\%$
- Sufficient support of the stair when assembling
- Installation of stair components without imposed deformations
- Installation of stair components without significant defects and cracks
- Replacing of stair components, which begin tearing when assembling
- Bolted connection are protected such that they will not be loosened by vibrations

Indication of the manufacturer:

- Ensure that all persons involved will be appropriately informed about the specific conditions according to sections 1 and 2 (including the annexes to which reference is being made as well as the not confidential parts of the technical documentation deposited to this European Technical Assessment)
- Packaging of timber components such that the wood moisture is $8 \pm 2 \%$ during transport and storage
- Instructions for use should provide information as to use, maintenance and repair of the stair. Including the information of avoidance of moisture penetration of the timber components and the information on the relationship between moisture content of timber components, air temperature and relative air humidity

Small string stair system Treppenmeister	
Specification of intended use (Part 2)	Annex B2

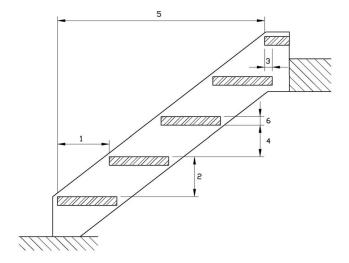
English translation prepared by DIBt



Table 2: Geometry

Designation			Dim	ension
		minimum	minimum	
Coina	step on walking line 1)	[mm]	210	370 ²⁾
Going	tapered step	[mm]	60 ^{2) 3)}	600 2) 4)
Rise of the stairs	1)		140 ²⁾	210
Pitch of the walki	ng line 1)		21	45
Overlap of	wall side	[mm]	30	_ 5)
steps	wall-free side	[mm]	30	_ 5)
Number of rises			3	20
	between barrier and other parts of the stair	[mm]	0	0
On a win wa	between stairs and wall	[mm]	- ⁵⁾	50
Openings	between consecutive steps	[mm]	_ 5)	166
	between balusters	[mm]	_ 5)	900
Clear width of stairs			500	1000
Minimum headro	om		_ 5)	
Length of the flight			_ 5)	4940 (5980) ⁶⁾
Thickness of steps			44	_ 5)
Height of the barrier / handrail			900	1000
	diameter	[mm]	42,4	50
Handrail	Width x height	[mm]	44 x 44	44 x 44
	clear distance to adjacent components	[mm]	50	_ 5)

- 1) Values are constant within one flight
- Tolerance between nominal value and actual value = \pm 5 mm
- 3) Wall-free side of tapered step
- 4) Wall side of tapered step
- 5) Not relevant
- 6) Value in brackets for stairs with landing
 - 1 Going
 - 2 Rise
 - 3 Overlap
 - 4 Opening between consecutive steps
 - 5 Length of the flight
 - 6 Thickness of steps



Small string stair system Treppenmeister

Geometry of the stair

Annex C1

Z68844.19

English translation prepared by DIBt



Table 3: Load-bearing capacity - Characteristic values of resistance

Component	Type of loading	Characteristic values of resistance		γм	
	vertical variable uniformly distributed load	q _{Rk}	[kN/m²]	6.8	
Flight	vertical variable single load	Q _{Rk}	[kN]	4.5	1.5 ¹⁾
	horizontal variable uniformly distributed load on barrier	h _{Rk}	[kN/m]	0.8	
	vertical variable uniformly distributed load	q _{Rk}	[kN/m²]	5.0	
Joint at the top and at bottom	vertical variable single load	Q _{Rk}	[kN]	3.3	1.1 ²⁾
	horizontal variable uniformly distributed load on barrier	h _{Rk}	[kN/m]	0.6	

Recommended partial safety factor (HPL decisive), in absence of other national regulations

Table 4: Deflections under loading

Deflection of the flight under uniformly distributed load				
uniformly distributed load	q _k	[kN/m²]	3.0	
length of the median line of the flight	L	[mm]	4940 (5980) ¹⁾	
deflection under load F _S related to the median line of the flight	w	[-]	≤ L/200	
Deflection of the step under single point load				
single load	Qk	[kN]	2.0	
clear width of the stair	L	[mm]	1000	
deflection under load F _S related to the clear width of the stair	w	[-]	≤ L/200	

Value in brackets for stairs with landing

Table 5: Imposed loads

Type of loading	Imposed loads		
vertical variable uniformly distributed load	q	[kN/m²]	3.0
vertical variable single load	Q	[kN]	2.0
horizontal variable uniformly distributed load on barrier	h	[kN/m]	0.5

Small string stair system Treppenmeister

Load-bearing capacity - Characteristic values of resistance, Deflections under loading, Imposed loads **Annex C2**

²⁾ Recommended partial safety factor (steel decisive), in absence of other national regulations