



Approval body for construction products and types of construction

Bautechnisches Prüfamt

An institution established by the Federal and Laender Governments



European Technical Assessment

ETA-19/0730 of 30 January 2020

English translation prepared by DIBt - Original version in German language

General Part

Technical Assessment Body issuing the European Technical Assessment:

Trade name of the construction product

Product family to which the construction product belongs

Manufacturer

Manufacturing plant

This European Technical Assessment contains

This European Technical Assessment is issued in accordance with Regulation (EU) No 305/2011, on the basis of

Deutsches Institut für Bautechnik

HENSOTHERM RM30 HENSOTHERM RM50

Pipe seal

Rudolf Hensel GmbH Lauenburger Landstraße 11 21039 Börnsen DEUTSCHLAND

H01¹

8 pages including 4 annexes which form an integral part of this assessment

EAD 350454-00-1104

Electronic copy of the ETA by DIBt: ETA-19/0730

¹ Address known at DIBt Deutsches Institut für Bautechnik Kolonnenstraße 30 B | 10829 Berlin | GERMANY | Phone: +49 30 78730-0 | Fax: +49 30 78730-320 | Email: dibt@dibt.de | www.dibt.de



European Technical Assessment ETA-19/0730 English translation prepared by DIBt

Page 2 of 8 | 30 January 2020

The European Technical Assessment is issued by the Technical Assessment Body in its official language. Translations of this European Technical Assessment in other languages shall fully correspond to the original issued document and shall be identified as such.

Communication of this European Technical Assessment, including transmission by electronic means, shall be in full. However, partial reproduction may only be made with the written consent of the issuing Technical Assessment Body. Any partial reproduction shall be identified as such.

This European Technical Assessment may be withdrawn by the issuing Technical Assessment Body, in particular pursuant to information by the Commission in accordance with Article 25(3) of Regulation (EU) No 305/2011.



Page 3 of 8 | 30 January 2020

European Technical Assessment ETA-19/0730 English translation prepared by DIBt

Specific Part

1 Technical description of the product

"HENSOTHERM RM30" and "HENSOTHERM RM50" are pipe collars consisting of a pipe collar enclosure and a fire-protective inlay.

The pipe collar enclosure is made of sheet steel and needs to be sufficiently protected against corrosion. The fire-protective inlay is made of a multi-layer fire-protective inlay made of an intumescent material, which expands under heat exposure.

The pipe collar has the dimensions given in Annex 2.

A detailed technical description of the fire safety related performance criteria for the construction products is given in Annexes 1 to 4. Detailed information on the construction products' components is deposited with Deutsches Institut für Bautechnik.

NOTE:

The characteristics listed are suitable both for identifying the construction products as well as for performing the manufacturer's factory production control.

2 Specification of the intended use in accordance with the applicable European Assessment Document

The pipe collars "HENSOTHERM RM30" and "HENSOTHERM RM50" are intended for use as a component of a pipe penetration seal for plastic pipes.

Pipe penetration seals are used to seal openings in fire-resistant walls and floors, which are penetrated by pipes. Their aim is to preserve the walls' or floors' fire resistance in the area of the penetrations.

This ETA has served to verify the resistance to fire of pipe penetration seals containing two pipe collars (for wall installations) or one pipe collar (for floor installations). The pipe penetration seals also consisted of a seal between the penetrating pipe and the circular edge of the surrounding building component.

More detailed information and data on the verified penetration seals are given in annexes 3 and 4.

The construction products "HENSOTHERM RM30" and "HENSOTHERM RM50" may be used for penetration seals of use category X (outdoor use – rain, UV light, frost) provided that the other components of the penetration seal, which are not the subject of this ETA, meet the durability requirements. The resistance to fire of the penetration seals shall be verified on a case-by case basis.

The performances given in Section 3 apply exclusively to the penetration seals assessed as part of the ETA procedure (e.g. with respect to the design and arrangement of the penetration seals' components as well as the type and position of the services).

3 Performance of the product and references to the applied assessment methods

3.1 Intended use: use in penetration seals

3.2. Safety in case of fire (BWR 2)

3.2.1 Reaction to fire

Component	Performance
enclosure	Class A1
material: steel sheet	in accordance with the Decision of the Commission N° 1996/603/EC (current version)



European Technical Assessment

ETA-19/0730

English translation prepared by DIBt

Page 4 of 8 | 30 January 2020

Component	Performance
Inlay	
material: intumescent building material	Class E
acc. with ETA-16/0369	in accordance with EN 13501-1 ²

3.2.2 Resistance to fire

Essential characteristic	Performance
Resistance to fire of a penetration seal containing the product	The resistance to fire depends on the design and installation of the penetration seal and on the other components that make up the penetration seal. More details on the tested penetration seals and the related fire resistance classes are given in Annexes 1 to 4.

3.3 Hygiene, Gesundheit und Umweltschutz (BWR 3)

The construction product does not contain any dangerous substances³ in accordance with the regulation (EU) N° 1272/2008 of European Parliament and of the Council of 16 December 2008^4 .

The chemical composition of the product has to accord with those deposited with DIBt.

4 Assessment and verification of constancy of performance (AVCP) system applied, with reference to its legal base

In accordance with European Assessment Document (EAD) no. 350454-00-1104, the following legal base shall apply: 1999/454/EC.

The system to be applied is: system 1.

5 Technical details necessary for the implementation of the AVCP system, as provided for in the applicable EAD

Technical details necessary for the implementation of the AVCP system are laid down in the control plan deposited with Deutsches Institut für Bautechnik.

Issued in Berlin on 30 January 2020 by Deutsches Institut für Bautechnik

Maja Tiemann Head of Department *beglaubigt:* Bisemeier

² EN 13501-1

Fire classification of construction products and building elements, Part 1 and A1:2009 Classification using test data from reaction to fire tests

³ The chemical composition shall be identical to the composition deposited with DIBt.

⁴ Official Journal of the EU N° L 353 of 31 December 2008, p. 1

English translation prepared by DIBt



The factory manufactured construction products pipe collar "HENSOTHERM RM30" and "HENSOTHERM RM50" consists of a pipe collar steel housing and an insert of a multi-layer intumescent building material which is incorporated in the pipe collar housing.

Properties and performance criteria of the components of the construction product "HENSOTHERM RM30" and "HENSOTHERM RM50"

Component	Description
"Pipe collar housing"	Dimensions: see Annex 2
	Material: sheet steel
	Classification of the fire behavior: Class A1 according to the
	commission decision 96/603/EC (current version)
"Inlay"	Dimensions: see Annexes 2 to 4
	Material: Intumescent building material according to ETA-16/0369
	Classification of the fire behavior according to EN 13501-1: Class E

The properties listed can be used for the identification of the construction product and for the implementation of the factory production control of the manufacturer.

Implementation details for the factory production control are included in the inspection plan.

Description of the additional components of the tested sealings

Sealing of the residual joint between	Classification of the fire behavior: Class A1 according to the
pipe collar and soffit:	commission decision 96/603/EC (in the current version)
Gypsum mortar	

Performance of penetration seals, comprising the construction product "HENSOTHERM RM30" and "HENSOTHERM RM50"

	Essential requirement	Test method	Construction of the sample	Performance
1	Resistance to fire	EN 1366-3	100 mm thick flexible wall; design and layout of the penetration seal according to Annex 3	s. Annex 3
2	Resistance to fire	EN 1366-3	150 mm thick rigid floor; design and layout of the penetration seal according to Annex 4	s. Annex 4

The tested/ illustrated seals are only examples for the use.

The illustrations on page 3 and 4 are without guarantee for completeness.

The use of the construction product "HENSOTHERM RM30" and "HENSOTHERM RM50" in penetration seals shall be in accordance with national requirements for planning, design and execution and in accordance with the installation instruction of the manufacturer.

HENSOTHERM RM30 HENSOTHERM RM50

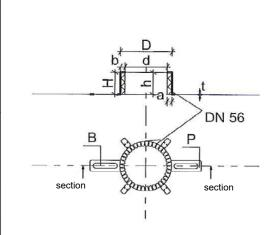
Description of the construction products, properties and performances

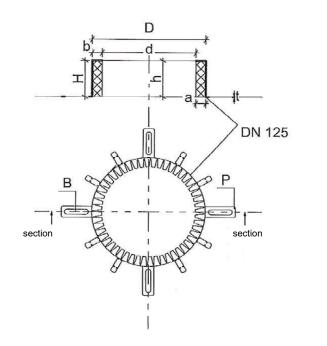
Annex 1

Page 6 of European Technical Assessment ETA-19/0730 of 30 January 2020

English translation prepared by DIBt







HENSOTHERM RM30 and HENSOTHERM RM50

dA [mm]	d [mm]	D [mm]	b [mm]	t [mm]	H [mm]	P number	h [mm]	8	B [mm]	Inlay, total thickness (mm)	number of layers	d1 [mm]		d3 [mm]
40	40,7	52,7	6,5	0,5	30	2	28	6	7 x 32 (R3,5)	6	2	42,6	44,2	45,8
56	56,4	68,4	6,5	0,5	30	2	28	6	7 x 32 (R3,5)	6	2	58,3	59,9	
63	66,0	84,0	9,5	0,5	30	2	28		7 x 32 (R3,5)	9	3	73,9	75,5	
75	76,9	94,9	9,5	0,5	30	3	28	9	7 x 32 (R3,5)	9	3	84,8	86,4	87,9
90	93,1	111,1	9,5	0,5	30	3	28	9	7 x 32 (R3,5)	9	3	101,0	102,6	
110	113,8	131,8	9,5	0,5	30	4	28	9	7 x 32 (R3,5)	9	3	121,7	123,3	
125	125,6	149,6	12,5	0,5	30	4	28	12	7 x 32 (R3,5)	12	4	139,5	141,1	
40	40,7	52,7	6,5	0,5	50	2	48	6	7 x 32 (R3,5)	6	2	42,6	44,2	
56	56,4	68,4	6,5	0,5	50	2	48	6	7 x 32 (R3,5)	6	2	58,3	59,9	
63	66,0	84,0	9,5	0,5	50	2	48	9	7 x 32 (R3,5)	9	3	73,9	75,5	
75	76,9	94,9	9,5	0,5	50	3	48	9	7 x 32 (R3,5)	9	3	84,8	86,4	
90	93,1	111,1	9,5	0,5	50	3	48		7 x 32 (R3,5)	9	3	101,0	102,6	
110	113,8	131,8	9,5	0,5	50	4	48		7 x 32 (R3,5)	9	3	121,7	123,3	124,9
125	125,6	149,6	12,5	0,5	50	4	48	12	7 x 32 (R3,5)	12	4	139,5	141,1	142,7
140	143,9	167,9	12,8	0,8	50	4	48	12	7 x 32 (R3,5)	12	4	157,8	159,4	161,0
160	162,1	192,1	15,8		50	5	48		7 x 32 (R3,5)	15	5	182,0	183,6	

d1 put into lug 1 d2 put into lug 2

d3 put into lug 3

HENSOTHERM RM30 HENSOTHERM RM50

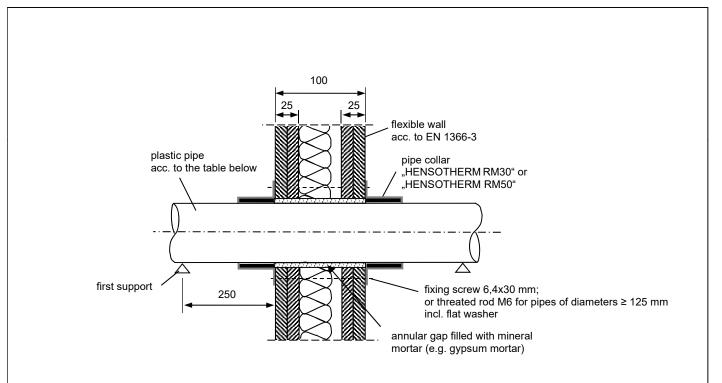
Design and dimensions of the pipe collars

Annex 2

Page 7 of European Technical Assessment ETA-19/0730 of 30 January 2020

English translation prepared by DIBt





dimensions in mm

test	Pipe N	type of pipe	dimensions	Pipe collar	class
R000283	11	PVC-U	50 x 1,8	RM 30	EI 180-U/U
	12	PVC-U	50 x 5,6	RM 30	EI 120-U/U
	13	PVC-U	110 x 2,2	RM 30	EI 90-U/U
	14	PVC-U	110 x 8,1	RM 30	EI 90-U/C
	15	PVC-U	125 x 2,5	RM 30	EI 120-U/U
	16	PVC-U	125 x 9,3	RM 30	EI 90-U/C
R002353	4	"Geberit Silent PP"	50 x 1,8	RM 30	EI 180-U/U
	5	"Geberit Silent PP"	110 x 3,6	RM 30	EI 120-U/U
	6	"Geberit Silent PP"	125 x4,2	RM 30	EI 180-U/U
	7	"Geberit Silent PP"	160 x 5,2	RM 50	EI 180-U/U
R002353	21	"Pipelife Master 3"	50 x 1,8	RM 30	EI 180-U/U
	22	"Pipelife Master 3"	110 x 3,6	RM 30	EI 120-U/U
	23	"Pipelife Master 3"	125 x4,2	RM 30	EI 120-U/U

HENSOTHERM RM30 HENSOTHERM RM50

Example for a pipe sealing of a fire resistance (integrity and thermal insulation) for 90 resp. 120 resp. 180 minutes using pipe collar "HENSOTHERM RM30" or "HENSOTHERM RM50"

Annex 3

Electronic copy of the ETA by DIBt: ETA-19/0730

Page 8 of European Technical Assessment ETA-19/0730 of 30 January 2020

English translation prepared by DIBt



		plastic pipe acc. to the table below	with min		
			pipe co "HENS	llar OTHERM RM30"	
test	nine N°		HENS	OTHERM RM30"	dimensions in mm
test R000256	pipe N°.	pipe type	dimensions	OTHERM RM30"	class
test R000256	20	PVC-U	dimensions 50 x 1,8	OTHERM RM30" pipe collar RM 30	class EI 120-U/U
	20 21	PVC-U PVC-U	dimensions 50 x 1,8 50 x 5,6	otherm RM30" pipe collar RM 30 RM 30	class El 120-U/U El 60-U/U
	20 21 22	PVC-U PVC-U PVC-U	dimensions 50 x 1,8 50 x 5,6 110 x 2,2	otherm RM30" pipe collar RM 30 RM 30 RM 30	class EI 120-U/U EI 60-U/U EI 120-U/U
	20 21 22 23	PVC-UPVC-UPVC-UPVC-U	dimensions 50 x 1,8 50 x 5,6 110 x 2,2 110 x 8,1	otherm RM30" pipe collar RM 30 RM 30 RM 30 RM 30 RM 30	class EI 120-U/U EI 60-U/U EI 120-U/U EI 120-U/U EI 120-U/C
	20 21 22	PVC-U PVC-U PVC-U	dimensions 50 x 1,8 50 x 5,6 110 x 2,2 110 x 8,1 125 x 2,5	otherm RM30" pipe collar RM 30 RM 30 RM 30	class EI 120-U/U EI 60-U/U EI 120-U/U EI 120-U/C EI 120-U/U
	20 21 22 23 24	PVC-UPVC-UPVC-UPVC-UPVC-UPVC-U	dimensions 50 x 1,8 50 x 5,6 110 x 2,2 110 x 8,1 125 x 2,5 125 x 9,3	otherm RM30" pipe collar RM 30 RM 30 RM 30 RM 30 RM 30 RM 30	class EI 120-U/U EI 60-U/U EI 120-U/U EI 120-U/U EI 120-U/C
	20 21 22 23 24 25	PVC-UPVC-UPVC-UPVC-UPVC-UPVC-UPVC-UPVC-U"Geberit Silent PP"	dimensions 50 x 1,8 50 x 5,6 110 x 2,2 110 x 8,1 125 x 2,5	otherm RM30" pipe collar RM 30 RM 30 RM 30 RM 30 RM 30 RM 30 RM 30	class EI 120-U/U EI 60-U/U EI 120-U/U EI 120-U/C EI 120-U/C EI 120-U/C EI 120-U/C
	20 21 22 23 24 25 4	PVC-U PVC-U PVC-U PVC-U PVC-U PVC-U PVC-U	dimensions 50 x 1,8 50 x 5,6 110 x 2,2 110 x 8,1 125 x 2,5 125 x 9,3 110 x 3,6 125 x 4,2	pipe collar RM 30 RM 30	class EI 120-U/U EI 60-U/U EI 120-U/U EI 120-U/C
	20 21 22 23 24 25 4 5	PVC-UPVC-UPVC-UPVC-UPVC-UPVC-U"Geberit Silent PP"	dimensions 50 x 1,8 50 x 5,6 110 x 2,2 110 x 8,1 125 x 2,5 125 x 9,3 110 x 3,6	OTHERM RM30" pipe collar RM 30 RM 30 RM 30 RM 30 RM 30 RM 30 RM 30 RM 30 RM 30 RM 30	class EI 120-U/U EI 60-U/U EI 120-U/U EI 120-U/C EI 120-U/U EI 120-U/U

HENSOTHERM RM30 HENSOTHERM RM50

Example for a pipe sealing of a fire resistance (integrity and thermal insulation) for 60 resp. 90 resp. 120 minutes using pipe collar "HENSOTHERM RM30"

Annex 4

Electronic copy of the ETA by DIBt: ETA-19/0730