



Approval body for construction products and types of construction

Bautechnisches Prüfamt

An institution established by the Federal and Laender Governments



European Technical Assessment

ETA-06/0179 of 12 December 2022

English translation prepared by DIBt - Original version in German language

General Part

Technical Assessment Body issuing the European Technical Assessment:

Trade name of the construction product

Product family to which the construction product belongs

Manufacturer

Manufacturing plant

This European Technical Assessment contains

This European Technical Assessment is issued in accordance with Regulation (EU) No 305/2011, on the basis of

This version replaces

Deutsches Institut für Bautechnik

Hilti wedge anchor DBZ

Fasteners for use in concrete for redundant non-structural systems

Hilti Aktiengesellschaft Feldkircherstrasse 100 9494 SCHAAN FÜRSTENTUM LIECHTENSTEIN

Hilti Plants

9 pages including 3 annexes which form an integral part of this assessment

EAD 330747-00-0601, Edition 06/2018

ETA-06/0179 issued on 15 September 2016



European Technical Assessment ETA-06/0179

Page 2 of 9 | 12 December 2022

English translation prepared by DIBt

The European Technical Assessment is issued by the Technical Assessment Body in its official language. Translations of this European Technical Assessment in other languages shall fully correspond to the original issued document and shall be identified as such.

Communication of this European Technical Assessment, including transmission by electronic means, shall be in full. However, partial reproduction may only be made with the written consent of the issuing Technical Assessment Body. Any partial reproduction shall be identified as such.

This European Technical Assessment may be withdrawn by the issuing Technical Assessment Body, in particular pursuant to information by the Commission in accordance with Article 25(3) of Regulation (EU) No 305/2011.

Z109938.22 8.06.01-246/22



European Technical Assessment ETA-06/0179

Page 3 of 9 | 12 December 2022

English translation prepared by DIBt

Specific Part

1 Technical description of the product

The Hilti wedge anchor DBZ of size 6/4,5 and 6/35 is an anchor made of galvanized steel which is placed into a drilled hole and anchored by deformation-controlled expansion.

Product and product description is given in Annex A.

2 Specification of the intended use in accordance with the applicable European Assessment Document

The performances given in Section 3 are only valid if the anchor is used in compliance with the specifications and conditions given in Annex B.

The verifications and assessment methods on which this European Technical Assessment is based lead to the assumption of a working life of the anchor of at least 50 years. The indications given on the working life cannot be interpreted as a guarantee given by the producer, but are to be regarded only as a means for choosing the right products in relation to the expected economically reasonable working life of the works.

3 Performance of the product and references to the methods used for its assessment

3.1 Safety in case of fire (BWR 2)

Essential characteristic	Performance
Reaction to fire	Class A1
Resistance to fire	See Annex C1

3.2 Safety in use (BWR 4)

Essential characteristic	Performance
Characteristic resistance for all load directions and modes of failure for simplified design	See Annex C1
Durability	See Annex B1

4 Assessment and verification of constancy of performance (AVCP) system applied, with reference to its legal base

In accordance with European Assessment Document EAD No. 330747-00-0601, the applicable European legal act is: [97/161/EC].

The system to be applied is: 2+

Z109938.22 8.06.01-246/22





European Technical Assessment ETA-06/0179

Page 4 of 9 | 12 December 2022

English translation prepared by DIBt

5 Technical details necessary for the implementation of the AVCP system, as provided for in the applicable EAD

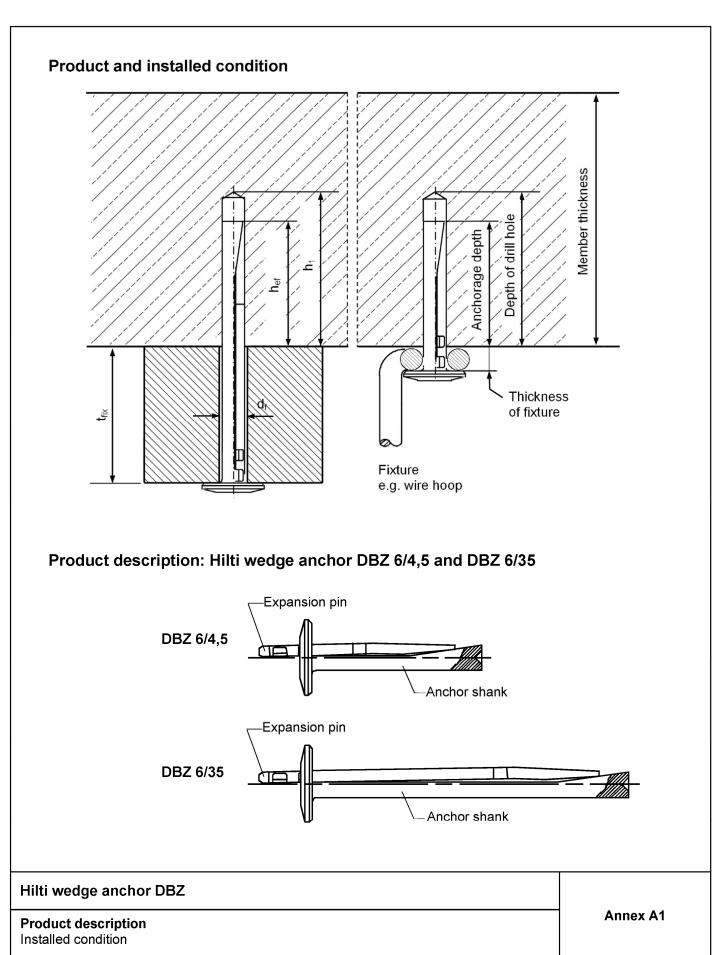
Technical details necessary for the implementation of the AVCP system are laid down in the control plan deposited with Deutsches Institut für Bautechnik.

Issued in Berlin on 12 December 2022 by Deutsches Institut für Bautechnik

Dipl.-Ing. Beatrix Wittstock Head of Section beglaubigt: Tempel

Z109938.22 8.06.01-246/22







Product dimensions

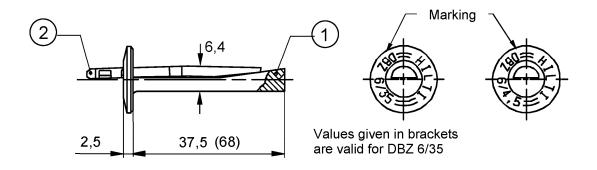


Table A1: Materials

Electronic copy of the ETA by DIBt: ETA-06/0179

Part	Designation	Material
1	Anchor shank	Cold formed steel; galvanized ≥ 5μm
2	Expansion pin	Cold formed steel; galvanized ≥ 5μm

Hilti wedge anchor DBZ	
Product description Product dimensions and materials	Annex A2

8.06.01-246/22

Z114497.22

English translation prepared by DIBt



Specifications of intended use

Anchorages subject to:

- Static and quasi-static loading.
- Used only for multiple use for non-structural applications according to EN 1992-4:2018.
- Used for anchorages with requirements related to resistance of fire.

Base materials:

- Compacted, reinforced or unreinforced normal weight concrete without fibers in accordance with EN 206:2013+A1:2016.
- Strength classes C20/25 to C50/60 according to EN 206:2013+A1:2016.
- Cracked and uncracked concrete.

Use conditions (environmental conditions):

In structures subject to dry, internal conditions.

Design:

- Anchorages are designed under the responsibility of an engineer experienced in anchorages and concrete work.
- Verifiable calculation notes and drawings are prepared taking account of the loads to be anchored. The
 position of the anchor is indicated on the design drawings (e.g. position of the anchor relative to
 reinforcement or to supports).
- · Anchorages under static or quasi-static loading are designed in accordance with: EN 1992-4: 2018.
- In case of requirements to resistance to fire local spalling of the concrete cover must be avoided.

Installation:

Electronic copy of the ETA by DIBt: ETA-06/0179

- Anchor installation carried out by appropriately qualified personnel and under the supervision of the person responsible for technical matters of the site.
- Anchor installation in accordance with the manufacturer's specifications and drawings and using the appropriate tools.
- · Check of concrete being well compacted, e.g. without significant voids.
- · Positioning of the drill holes without damaging the reinforcement.
- In case of aborted hole: new drilling at a minimum distance away of twice the depth of the aborted hole or smaller distance if the aborted drill hole is filled with high strength mortar and if under shear or oblique tension load it is not in the direction of load application.
- The anchor may only be set once.
- Overhead installations are permitted.

Hilti wedge anchor DBZ		
Intended use Specifications	Annex B1	

Z114497.22 8.06.01-246/22

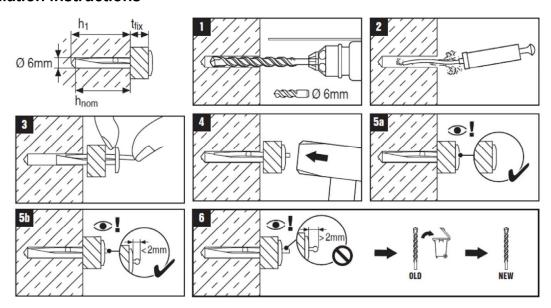
Deutsches
Institut
für
Bautechnik

English translation prepared by DIBt

Table B1: Installation data

Hilti wedge anchor			DBZ 6/4,5	BZ 6/4,5 DBZ 6/35	
Nominal diameter of drill bit	d ₀	[mm]	6		
Cutting diameter of drill bit	d _{cut} ≤	[mm]	6,4		
Depth of drill hole	h ₁ ≥	[mm]	40 55 70		70
Thickness of fixture	t _{fix}	[mm]	≤ 4,5	20 ≤ t _{fix} ≤ 35	5 ≤ t _{fix} < 20
Minimum member thickness	h _{min} ≥	[mm]	80 100		100
Effective anchorage depth	h _{ef} ≥	[mm]	32		
Clearance hole diameter	d _f ≤	[mm]	7		

Installation instructions



- 1 Drill hole with drill bit
- 2 Blow out dust completely
- 3 Insert anchor with fixture
- 4 Hammer down the expansion pin
- 5 a) Proper setting is ensured if the pin is completely flattened
 - b) A maximum exceedance of 2mm can be accepted
- 6 In case the pin exceedance is larger than 2mm replace the used drill bit with a new drill bit

Hilti wedge anchor DBZ	
Intended use Installation data and instructions	Annex B2

Z114497.22 8.06.01-246/22



Table C1: Characteristic values for static and quasi-static loads

Hilti wedge anchor			DBZ 6/4,5 and DBZ 6/35	
All load directions		•		
Characteristic resistance in C20/25 to C50/60	F ⁰ Rk	[kN]	5,0	
Edge distance	$c_{cr} = c_{min}$	[mm]	150	
Spacing	s _{cr} = s _{min}	[mm	200	
Partial safety factor	γм	[-]	1,5 ¹⁾	
Shear load with lever arm		·		
Characteristic bending resistance	M ⁰ _{Rk,s}	[Nm]	5,0	
Partial safety factor	γ̃Ms	[-]	1,25	

¹⁾ The installation factor γ_{inst} = 1,0 is included.

Table C2: Characteristic values under fire exposure in concrete C20/25 to C50/60 in any load direction

Fire resistance class	Hilti wedge anchor			DBZ 6/4,5 and DBZ 6/35
R30	Characteristic resistance	$F_{Rk,fi}$	[kN]	0,6
R60	Characteristic resistance	$F_{Rk,fi}$	[kN]	0,5
R90	Characteristic resistance	$F_{Rk,fi}$	[kN]	0,3
R120	Characteristic resistance	$F_{Rk,fi}$	[kN]	0,2
R30 to R120	Spacing S _{cr,fi} [mm]	[mm]	200	
K30 to K120	Edge distance	C _{cr,fi}	[mm]	150

In case of fire attack from more than one side, the edge distance shall be ≥ 300 mm.

Hilti wedge anchor DBZ	
Performance Characteristic resistance to static and quasi-static loads and under fire exposure	Annex C1

Z114497.22 8.06.01-246/22