



Public-law institution jointly founded by the federal states and the Federation

European Technical Assessment Body for construction products



European Technical Assessment

ETA-25/0267 of 2 May 2025

English translation prepared by DIBt - Original version in German language

General Part

Technical Assessment Body issuing the **European Technical Assessment:**

Trade name of the construction product

Product family to which the construction product belongs

Manufacturer

Manufacturing plant

This European Technical Assessment contains

This European Technical Assessment is issued in accordance with Regulation (EU) No 305/2011, on the basis of

Deutsches Institut für Bautechnik

Kingi roofing screws

Fastening screws for metal members and sheeting

Kingi Oy Ilveskaari 12 01900 NURMIJÄRVI **FINNLAND**

Kingi Oy Ilveskaari 12 01900 NURMIJÄRVI **FINNLAND**

11 pages including 6 annexes which form an integral part of this assessment

EAD 330046-02-0602

Z082428.25

European Technical Assessment ETA-25/0267

English translation prepared by DIBt



Page 2 of 11 | 2 May 2025

The European Technical Assessment is issued by the Technical Assessment Body in its official language. Translations of this European Technical Assessment in other languages shall fully correspond to the original issued document and shall be identified as such.

Communication of this European Technical Assessment, including transmission by electronic means, shall be in full. However, partial reproduction may only be made with the written consent of the issuing Technical Assessment Body. Any partial reproduction shall be identified as such.

This European Technical Assessment may be withdrawn by the issuing Technical Assessment Body, in particular pursuant to information by the Commission in accordance with Article 25(3) of Regulation (EU) No 305/2011.



Page 3 of 11 | 2 May 2025

Specific part

1 Technical description of the product

The products are galvanized and painted self-drilling fastening screws made of carbon steel. The fastening screws are completed with an aluminum washer and an EPDM sealing washer.

The fastening screws and the corresponding connections are subject to tension and/or shear forces. Samples of fastenings screws are shown in Figure 1.

These screws are assessed as painted construction products. The head of the screw and the aluminum part of the washer are painted. The coating system (base material, pretreatment, number of layers and total thickness) is specified according to the requirements of relevant European standards for painted steel constructions used in the corrosivity classes C3 and C4. The coating system includes: a zinc layer of 12 micrometers, a pretreatment for painting, a powder primer of 60 micrometers and a powder topcoat of 60 micrometers. The nominal total coating thickness is 120 micrometers.

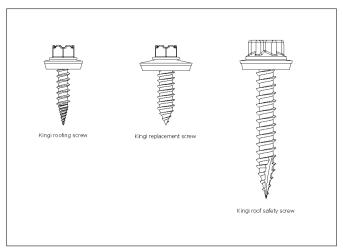


Figure 1: Kingi roof fastening screws

The fastening screws which are content of this ETA are shown in the following Table 1. The components and the system setup of the product are given in Annex (1-6).

Table 1 - Summary of the fastenings screws for metal members and sheeting

Annex	Fastening screw	Material		
		carbon steel SAE 1022 electrical zincing		
9	Roof screw 4,8x25	EPDM 014 mm aluminum alloy EN AW 5052 H32 painted		
		carbon steel SAE 1022 electrical zincing		
9	Roof screw 4,8x32	EPDM 014 mm aluminum alloy EN AW 5052 H32		
		painted		
		carbon steel SAE 1022 electrical zincing EPDM		
10	Replacement screw 6,3x25	019 mm aluminum alloy EN AW 5052 H32		
		painted		
		carbon steel SAE 1022 electrical zincing EPDM		
10	Replacement screw 6,3x50	019 mm aluminum alloy EN AW 5052 H32		
		painted		
		carbon steel SAE 1022 electrical zincing EPDM		
11	Roof safety screw 7,0x50	019 mm aluminum alloy EN AW 5052 H32		
		painted		



Page 4 of 11 | 2 May 2025

2 Specification of the intended use in accordance with the applicable European Assessment Document 330046-02-0602

The fastening screws are intended to be used for fastening metal sheeting to metal or timber supporting substructures. The sheeting can either be used as wall or roof cladding or as load bearing wall and roof element. The fastening screws can also be used for the fastening of any other thin gauge metal members. The intended use comprises fastening screws and connections for indoor and outdoor applications. Furthermore, the intended use comprises connections with predominantly static loads (e.g. wind loads, dead loads). The fastening screws for metal members and sheeting are not intended for re-use.

The performances given in Section 3 are only valid if the fastening screws are used in compliance with the specifications and conditions given by the manufacturer on top of the screw delivery package.

The verifications and assessment methods on which this European Technical Assessment is based lead to the assumption of a working life of the fastening screws of at least 25 years. The indications given on the working life cannot be interpreted as a guarantee given by the producer, but are to be regarded only as a means for choosing the right products in relation to the expected economically reasonable working life of the works.

3 Performance of the product and references to the methods used for its assessment

3.1 Mechanical resistance and stability (BWR 1)

Essential characteristic	Performance
Shear Resistance of the Connection	see Annexes
Tension Resistance of the Connection	see Annexes

3.2 Safety in case of fire (BWR 2)

Essential characteristic	Performance	
Reaction to fire	Performance Class A1 in accordance with EC decision 96/603/EC (as amended)	

3.3 Durability (Corrosion protection)

Essential characteristic	Performance	Number of Layers	Layers Material	Corrosion Resistance
EN ISO 9227 (Neutral salt spray)	720 hours	2 lovers	Electroplated zinc + 2 paint layers	C4-H
EN ISO 6270-1 (Water condensation)	480 hours	2 layers	with 120 μm in total	<u> С4-П</u>

European Technical Assessment ETA-25/0267

English translation prepared by DIBt



Page 5 of 11 | 2 May 2025

4 Assessment and verification of constancy of performance (AVCP) system applied, with reference to its legal base

In accordance with EAD No. 330046-02-0602, the applicable European legal act is Decision 1998/214/EC, amended by 2001/596/EC.

The system to be applied is: 2+

5 Technical details necessary for the implementation of the AVCP system, as provided for in the applicable EAD

Technical details necessary for the implementation of the AVCP system are laid down in the control plan deposited with Deutsches Institut für Bautechnik.

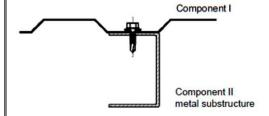
Issued in Berlin on 2 May 2025 by Deutsches Institut für Bautechnik

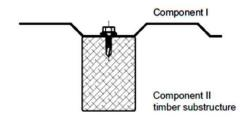
Dr.-Ing. Ronald Schwuchow Head of Section

beglaubigt: Hahn



Examples of execution of a connection





Terms for materials

Fastener Fastening screw Washer Sealing washer

Component I Metal member or sheeting

Component II Substructure

Terms for dimensions

t₁ Thickness of metal member or sheeting

t_{II} Thickness of metal substructure

 $\begin{array}{ll} I_{\text{ef}} & \text{Effective screw-in length in timber substructure (without drill point)} \\ d_{\text{dp}} & \text{Pre-drill diameter of metal member or sheeting and substructure} \end{array}$

d_{dp,l} Pre-drill diameter of metal member or sheeting

Terms for performances

V_{R,k} Characteristic value of shear resistance of the connection N_{R,k} Characteristic value of tension resistance of the connection

V_{R,I,k} Characteristic value of shear resistance of metal member or sheeting

N_{R,l,k} Characteristic value of tension resistance (pull-through) of metal member or sheeting

N_{R,II,k} Characteristic value of tension resistance (pull-out) of the substructure

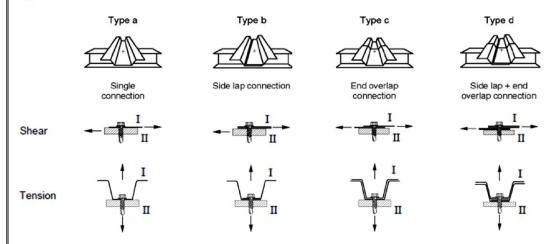
Additionally for timber substructure the following terms are used:

 $\begin{array}{ll} M_{y,Rk} & \text{Characteristic value of yield moment} \\ f_{ax,k} & \text{Characteristic value of withdrawal strength} \\ f_{h,k} & \text{Characteristic value of embedding strength} \end{array}$

Used terms in the Annexes	
Fastening screws for metal members and sheeting	Annex 1



Types of connection and occurred loadings



Determination of Design Values

The design value of tension and shear resistance has to be determined as follows:

$$N_{R,d} = \frac{N_{R,k}}{Y_M} \qquad \qquad V_{R,d} = \frac{V_{R,k}}{Y_M}$$

The characteristic values $N_{R,k}$ and $V_{R,k}$ are given in the Annexes. For intermediate dimension of metal member or sheeting or substructure the characteristic value of the thinner dimension is used.

The recommended partial safety factor $\gamma_M = 1,33$ is used, provided no partial safety factor is given in national regulations or national Annexes to Eurocode 3.

For the types of connection (a, b, c, d) listed in the Annexes it is not necessary to take into account the effect of constrains due to temperature. Otherwise this has to be considered unless constrains due to temperature do not occur or are not significant (e.g. sufficient flexibility of the substructure).

For asymmetric metal substructures with thickness t_{\parallel} < 5 mm (for instance Z- or C-shaped profiles), the characteristic value $N_{R,k}$ given in the Annexes has to be reduced to 70%.

In case of combined tension and shear forces the following interaction equation is taken into account:

$$\frac{N_{S,d}}{N_{R,d}} + \frac{V_{S,d}}{V_{R,d}} \le 1,0$$

N_{S,d} and V_{S,d} indicates the design values of applied tension and shear forces.

Installation conditions

The installation is carried out according to the manufacturer's instructions.

The fastening screws are screwed-in with electric screw driver. The use of impact wrenches is not allowed.

The fastening screws are fixed rectangular to the surface of the metal member or sheeting.

The metal member or sheeting and substructure are in contact to each other. The use of compression resistant thermal insulation strips up to a thickness of 3 mm is allowed.

The thickness (or minimum thickness) of metal substructure needs to be covered by the clamping length of the fastening screw. Otherwise only the screwed-in clamping length of the fastening screw may be considered.

Basics for the design	
Fastening screws for metal members and sheeting	Annex 2



Timber substructures

Characteristic values of tension and shear resistance of the connection for other k_{mod} or p_k as indicated in the Annexes can be determined as follows:

$$N_{R,k} = min \; \left\{ \begin{array}{l} N_{R,l,k} \\ F_{ax,Rk} * k_{mod} \end{array} \right. \qquad \qquad V_{R,k} = min \; \left\{ \begin{array}{l} V_{R,l,k} \\ F_{v,Rk} * k_{mod} \end{array} \right.$$

The characteristic values $N_{R,l,k}$ and $V_{R,l,k}$ are given in the corresponding Annex of the fastening screw.

 $F_{ax,Rk}$ indicates the characteristic value of tension resistance of timber substructure. The value has to be determined according to EN 1995-1-1:2004 + A1:2008, equation (8.40a) with $f_{ax,k}$ given in the corresponding Annex of the fastening screw.

 $F_{v,Rk}$ indicates the characteristic shear resistance of timber substructure. The value has to be determined according to EN 1995-1-1:2004 + A1:2008, equation (8.9) with $M_{v,Rk}$ and $f_{h,k}$ given in the corresponding Annex of the fastening screw.

Aluminium members and sheeting

Characteristic values of tension resistance of the connection can be determined as follows:

$$N_{R,k} = min \left\{ \begin{array}{l} N_{R,l,k} \\ N_{R,l,k} \end{array} \right.$$

The characteristic value N_{R,l,k} has to be determined according to EN 1999-1-4:2007 + AC:2009, equation (8.13).

The characteristic value N_{R,II,k} is given in the corresponding Annex of the fastening screw.

Perforated steel members and sheeting

Characteristic values of tension and shear resistance of the connection can be determined as follows:

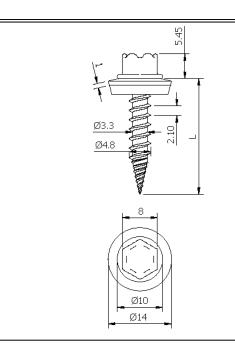
$$N_{R,k} = min \left\{ \begin{array}{l} N_{R,l,k} \\ N_{R,ll,k} \end{array} \right. \qquad V_{R,k} = min \left\{ \begin{array}{l} V_{R,l,k} \\ V_{R,k} \end{array} \right.$$

The characteristic values $N_{R,l,k}$ and $V_{R,l,k}$ are given in Annex 4 and 5.

The characteristic values N_{R,II,k} and V_{R,k} are given in the corresponding Annex of the fastening screw.

Specific notes to the Annexes	
Fastening screws for metal members and sheeting	Annex 3





Materials:

Fastener: Galvanized and painted carbon steel Washer: EPDM 14 mm, aluminum alloy EN AW 5052 H32

Component I: S280GD - EN 10346

Component II: S350GD - EN 10346

Component II: Timber ≥C24, 20 and 30 mm EN

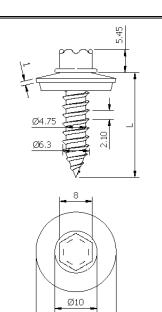
14081

Drilling capacity: $\leq 0.75 + 0.75$

	t _{II} (mm)	0,5	0,63	0,7	0,75	Timber: C24	Timber: C24
t _i (mm)		S280GD	S280GD	S350GD	S280GD	20 mm	30 mm
2	0,5			1,36			
V _{R,k} (kN)	0,6			1,74			
>	0,7			2,05			
2	0,5	0,68	1,14	0,78	1,21	1,2	1,24
N _{R,k} (kN)	0,6						
Ž	0,7						

Kingi Roof screw Kingi 4,8 x L + 14 AI With patented C4 coating system, trademarked hexagon head, special drilling tip and integrated washer of 1 mm aluminum alloy EN AW 5052 H32 and EPDM-sealing washer		
Kingi Roof screw		
With patented C4 coating system, trademarked hexagon head, special drilling tip and integrated	Annex 4	





Materials:

Fastener: Galvanized and painted carbon steel Washer: EPDM 19 mm, aluminum alloy EN AW

5052 H32

Component I: S280GD - EN 10346

Component II: S350GD - EN 10346

Component II: Timber ≥C24, 20 and 30 mm EN

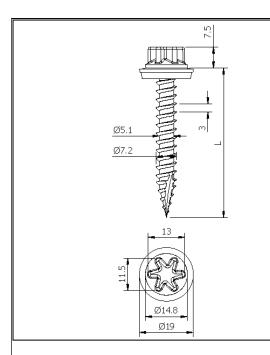
14081

Drilling capacity not needed

	t _{II} (mm)	0,5	0,63	0,7	0,75	Timber: C24	Timber: C24
	t _l (mm)	S280GD	S280GD	S350GD	S280GD	20 mm	30 mm
2	0,5			1,44			
V _{R,k} (kN)	0,6			1,8			
>	0,7			2,21			
- -	0,5	0,86	1,4	1,21	1,42	1,81	2,34
N _{R,k} (kN)	0,6						
Ž	0,7						

	Kingi Replacement screw	
١ ١	Kingi 6,3 x L + 19 AI With patented C4 coating system, trademarked hexagon head and integrated washer of 1 mm aluminum alloy EN AW 5052 H32 and EPDM-sealing washer	Annex 5





Materials:

Fastener: Galvanized and painted carbon steel Washer: EPDM 19 mm, aluminum alloy EN AW

5052 H32

Component I: S280GD - EN 10346

Component II: S350GD - EN 10346

Component II: Timber ≥C24, 20 and 30 mm EN

14081

Drilling capacity: 0,75 + 0,75

	t _{II} (mm)	0,5	0,63	0,7	0,75	Timber: C24	Timber: C24
	t _l (mm)	S280GD	S280GD	S350GD	S280GD	20 mm	30 mm
2	0,5			1,54			
V _{R,k} (kN)	0,6			1,91			
>	0,7			2,49			
$\widehat{\mathbf{z}}$	0,5	0,86	1,4	1,21	1,48	1,81	3,37
N _{R,k} (KN)	0,6						
Ž	0,7						

Kingi self-drilling Roof safety screw	
Kingi 70 x L + 19 Al With patented C4 coating system, trademarked hexagon head and integrated washer of 1 mm aluminum alloy EN AW 5052 H32 and EPDM-sealing washer	Annex 6